THE ARCHAEOLOGY OF THE SOCIAL SAFETY NET AT THE PITT COUNTY HOME

By

Muriel Grubb

July, 2020

Director of Thesis: Dr. Charles Ewen

Major Department: Anthropology

The Pitt County Poor Farm, also known as the Pitt County Home, was established in the early nineteenth century to feed and house the local poor population of Pitt County, North Carolina, prior to the establishment of the federal welfare system. The farm was continuously occupied and reorganized several times before it was closed in 1965. Four seasons of archaeological and cartographic work on the site have narrowed down the location of the poor farm buildings and expanded the interpretation of what life in rural eastern North Carolina was like for this underprivileged, disenfranchised population. The findings from Pitt County are comparable to other contemporary poor farm and farmstead sites throughout the country during the nineteenth and early twentieth centuries.

THE ARCHAEOLOGY OF THE SOCIAL SAFETY NET AT THE PITT COUNTY HOME

A Thesis

Presented to the Faculty of the Department of Anthropology

East Carolina University

In Partial Fulfillment of the Requirements for the Degree

Master of Arts in Anthropology

by

Muriel Grubb

July, 2020



THE ARCHAEOLOGY OF THE SOCIAL SAFETY NET AT THE PITT COUNTY HOME

by

Muriel Grubb

APPROVED BY:	
DIRECTOR OF THESIS:	Charles Ewen, PhD
COMMITTEE MEMBER:	Holly Mathews, PhD
COMMITTEE MEMBER:	Benjamin Saidel, PhD
DEPARTMENT CHAIRPERSON:	I. Randolph Daniel, Jr., PhD
DEAN OF THE GRADUATE SCHOOL:	Paul J. Gemperline, PhD

ACKNOWLEDGEMENTS

I would like to express my deep gratitude to everyone who supported the completion of this thesis project. First and foremost I would like to thank my advisor, Dr. Charles Ewen, whose patience, guidance, and mentorship through a very unorthodox academic year allowed me to finish my degree on time. I would also like to thank Dr. Holly Mathews, whose belief in me and advocacy for the Eastern Carolina Village and Farm Museum elevated this project in exciting new ways. Dr. Benjamin Saidel also has my gratitude, for helping smooth my transition between Middle Eastern and American archaeology, and for tolerating me periodically unplugging things in the lab. Emery Bencini and Roger Kammerer both deserve thanks for spearheading this project, and I could not have completed it without their pioneering work.

There were several people outside of East Carolina University who also helped propel this project. Alice Keene and her tireless advocacy for the people of Pitt County made excavations of the Pitt County Home site possible. Eli Johnson, a Pitt County GIS Specialist, also helped me by providing some valuable historical geographic data.

Last but not least, I would like to thank all the friends and family who loved and supported me over the last two years. This thesis is dedicated to all of you who kept me going, and especially to Doron Tsachor, who moved across the country so that I could do this. Thank you so much.

TABLE OF CONTENTS

LIST OF TABLES	vii
LIST OF FIGURES.	viii
CHAPTER 1: INTRODUCTION	1
CHAPTER 2: BACKGROUND	5
Origins of the Poor House	5
Poor Relief in North Carolina	6
History of the First Pitt County Poor Farm	9
History of the Second Pitt County Poor Farm	18
Modern History of the Pitt County Poor Farm Land	24
CHAPTER 3: METHODS	28
Cartographic Methods	28
Archaeological Methods	32
Artifact Analysis Methods	40
CHAPTER 4: RESULTS	45
Western Side of County Home Road	45
Eastern Side of County Home Road	56
CHAPTER 5: DISCUSSION	69
The Poor Farm Buildings	69
The People of the Poor Farm	75
CHAPTER 6: CONCLUSION	77
REFERENCES	80
APPENDIX A: FS CATALOG SHEET	96

APPENDIX B: PHOTO LOG SHEET	97
APPENDIX C: LEVEL SHEET	98
APPENDIX D: FEATURE DATA SHEET	99
APPENDIX E: ARTIFACT CATALOG SHEET	100
APPENDIX F: ARTIFACT CATALOGS	101

LIST OF TABLES

Table 1: Artifact classes and groups used to catalog artifacts (modified from South 1977:95-
6)42
Table 2: Artifact groups, counts, and percentages from the western side of County Home Road
during the 2017 excavation season
Table 3: Artifact groups, counts, and percentages from the Summer 2018 excavation
season51
Table 4: Ceramic types and counts the western side of County Home Road during the 2017
excavation season54
Table 5: Ceramic types, counts, and dates from the Summer 2018 excavation season54
Table 6: Artifact groups, counts, and percentages from the Summer 2019 excavation season60
Table 7: Artifact groups, counts, and percentages from the Spring 2018 excavation season
(modified from Byrnes 2018:11)61
Table 8: Artifact groups, counts, and percentages from the eastern side of County Home Road
during the Summer 2017 excavation season
Table 9: Artifact counts, dates, and types from the Spring 2018 excavation season66
Table 10: Ceramic types, counts, and date ranges from the Summer 2019 excavation season67

LIST OF FIGURES

Figure 1: Map showing uses of former Pitt County Poor Farm land (Rhodes 2016)
Figure 2: Map showing the primary areas of excavation focus covered in mowed turfgrass in
2018 (USDA 2018)
Figure 3: Copy of the original deed where John Cherry sold land to the Pitt County Wardens of
the Poor (PCRD 1828:284)10
Figure 1: Map of Poor Farm land showing buildings, outbuildings, guard house, tenant houses,
and pest houses (PCRD 1912)20
Figure 5: Map of Poor Farm Land showing buildings, outbuildings, and pest houses (PCRD
1914)21
Figure 6: Map showing uses for buildings on County Home land after its closure in 1965
(Rhodes 2016)25
Figure 7: Map showing land use of former Pitt County Poor Farm land in 2010, including the Pitt
County Community College Greenhouse buildings (USGS 2010)
Figure 8: Map showing proposed improvements to Alice F. Keene Park land (Alfred Benesch
and Co. 2015)27
Figure 9: Stacked maps and aerial photographs showing the Pitt County Poor Farm area, marked
as a red dot29
Figure 10: Map showing georeferenced survey map (PCRD 1914, Figure 5) overlaying a 2018
aerial photograph (USDA 2018)31
Figure 11: Map highlighting buildings on the Eastern Carolina Village & Farm Museum
property35

Figure 12: Map showing location of Dump Site, based on figures from the site report (Byrnes
2018)37
Figure 13: Map showing location of historic cemetery affiliated with the Poor Farm in relation to
shovel tests and museum buildings
Figure 14: Map showing buildings present in the fenced excavation area during the 2019
Summer excavation season
Figure 15: Map of approximate 2017 fieldwork areas over 1977 aerial photograph showing the
second Poor Farm, outbuildings, Superintendent's house, and county dog pen (see Figure
6)46
Figure 16: Map of 2018 shovel test pits over a georeferenced 1914 map (PCRD 1914)
superimposed over a 2018 aerial photo (USDA 2018)48
Figure 17: Shovel test pits and test units excavated during the 2018 season mapped over a 1977
aerial photo showing the Poor Farm Superintendent's House (USGS 1977)49
Figure 2: Students excavating unit 110N/140E, which contains Feature 1 and shows evidence of
plow scarring (Ewen 2018)50
Figure 19: A bottle of Phenolax brand wafer laxatives (Bencini n.d.)53
Figure 20: Concentrated area of surface finds at the Dump Site (Byrnes 2018: Figure 4.1)57
Figure 21: Sterile subsoil at Level 1 Zone 2 (Byrnes 2018: Figure 3.7)58
Figure 22: Map showing shovel tests from the 2019 season superimposed over a georeferenced
1914 map (PCRD 1914) superimposed over a 1977 aerial photo (USGS 1977) showing
the buildings from the second iteration of the Pitt County Poor Farm59
Figure 23: Linoleum pattern found at the Poor Farm site during the 2017 and Spring 2018
seasons (Bencini n.d.)61

Figure 2	24: The bottom of a bottle of Pluto Water, featuring an image of a devil. (Bencini
1	n.d.)63
Figure 2	25: Picture of the southern face of the main building from the second Pitt County Poor
I	Farm with outbuildings in the background (Rhodes 2016)64
Figure 2	26: Photo of Craven County Home buildings (Brown 1925:42)70
Figure 2	27: Map showing shovel tests over a georeferenced 1903 USGS Quadrangle Map (USGS
1	1903) over a 2018 aerial photograph (USDA 2018)72
Figure 2	28: Map showing 1938 highway planning map (USDA 1938) showing the locations of
S	several buildings over a 2018 aerial photograph (USDA 2018)73

CHAPTER 1: INTRODUCTION

The Pitt County Poor Farm, also called the Poorhouse, the Home for the Aged and Infirm, or simply the County Home, was a social services center that operated in Pitt County from 1827 to 1965 (Kammerer 1999). Over more than a hundred years of its operation the Poor Farm served as one of Pitt County's attempts to ensure its residents' access to a certain standard of living. Decisions about who got to live or work, leave or stay on the Poor Farm, and who had access to its services, were largely reflective of the pervasive views and cultural dialogues of the period. Thus the Pitt County Poor Farm followed the same general patterns as other poor farms, almshouses, county homes, and asylums of the same time throughout North Carolina and the United States. Although it was not unique, nonetheless it serves as an excellent frame for examining and contextualizing local history because it is one of the few institutions that truly engaged all sections of society.

The Pitt County Poor Farm site is primarily located on land owned by Pitt County, North Carolina, as it has been since land was purchased from John Cherry in 1827 in order to build the Poor Farm. The land is located five miles south southeast of the city of Greenville, North Carolina, and since 1965 it has been sectioned into several smaller lots for various municipal and private purposes. Currently the land is being used in part by Wintergreen Primary School, the East Carolina Village and Farm Museum, the Pitt County Council on Aging, Alice F. Keene District Park, Leroy James Farmers' Market, the Pitt County Animal Shelter, Spay Today, Inc., Bell's Fork Recycling Center, a community garden, a utility tower, and for leased agriculture (Figure 1).



Figure 3: Map showing uses of former Pitt County Poor Farm land (Rhodes 2016).

Excavations have focused on the areas occupied by the museum, the park complex, and the community garden, because these areas are thought to have contained the Poor Farm buildings.

Aside from a few trees and outbuildings, most of these areas are currently covered by mowed turfgrass maintained by the Pitt County Community Schools and Recreation Department (Figure 2).

The primary goal of this four-year project was to assess what remains of the Poor Farm on county property, and to expand knowledge of the history of this former local institution, including more details about the demographics of the residents and their experiences there. Three of the site's four excavation seasons were primarily attempting to locate and excavate buildings associated with the Poor Farm, particularly with the first stage of its operations that ran from 1827-1917 (Kammerer 1999). Analysis of the results and artifacts from all four excavation

seasons were used to archaeologically confirm or refute historical information about life for inmates and workers on the Poor Farm. Information collected from investigations of this site has been compared to information from other similar sites in this region to determine whether the Pitt County Poor Farm was a typical example of this institution.



Figure 4: Map showing the primary areas of excavation focus covered in mowed turfgrass in 2018 (USDA 2018).

This study also served as a means for introducing high school and college students to basic archaeological concepts and field techniques. This study will be presented to local

organizations and at several academic conferences to better inform scholars and the general public about the Pitt County Poor Farm's place in local and national history.

CHAPTER 2: BACKGROUND

The story of the Pitt County Poor Farm is primarily about the use and distribution of resources. Decisions about who got to live or work, leave or stay on the Poor Farm, were largely reflective of the pervasive views and cultural dialogues of the period. Thus the Pitt County Poor Farm followed the same general patterns as other poor farms, almshouses, county homes, and asylums of the same time throughout North Carolina and the southern United States. Although it was not unique, nonetheless it serves as an excellent frame for examining and contextualizing local history because it is one of few institutions that truly engaged all sections of society.

Origins of the Poor House

The Poor Farm was an American species of a European institution with its roots in the medieval church. In medieval England the local parish church, frequently staffed only by the local priest, was responsible for collecting and redistributing alms for the poor. Larger church organizations like abbeys and monasteries also functioned as early hospitals for the mentally ill and the diseased. Some also took repentant criminals and the elderly into the ranks of their organization (Huey 2001: 124-125). As the Protestant Reformation took hold in western Europe, the idea of the Protestant work ethic began to crystalize. As outlined by Max Weber (1959), the Protestant work ethic is the idea that labor is obligatory in order to receive grace, which neatly marries the Catholic virtue of charity to the Protestant approach to demonstration of faith. This idea framed workhouses, poorhouses, and almshouses founded in 16th-century England and the Netherlands not as inherently charitable, but as places where society's charity cases could bootstrap their own way out of poverty or into heaven through hard work (Huey 2001: 124-125). These new secular institutions also answered the distressing visible increase in poverty and

vagrancy caused by the closing of monasteries and abbeys (Huey 2001: 124) by concealing the poor within the capitalist machine instead.

Poor Relief in North Carolina

The first law addressing poverty on the colony level was "An Act for the better observing the Lord's Day called Sunday, the 30th of January, the 29th of May & the 22nd of September; And also, for the suppressing Prophaneness, Immorality, & divers other vicious & Enormous Crimes.", passed in 1715. This act was repealed in 1741, but it legally enshrined a Protestant approach to sin and sacrifice as redemption by requiring that the fines collected due to violations of the morality rules outlined in the law would be collected first by the local Justice, who would distribute them to a Church Warden, who would then give half to parish poor (Clark 1901: 3-6). Two Church Wardens were selected out of a pool of twelve vestrymen in every parish to serve in turns for one year at a time (Clark 1901: 9). Distributing half of a legal fine to the poor via the Church Wardens became a common poor relief funding mechanism during the colonial period (Clark 1901: 10, 49, 50, 58, 66, 74). However, since acquiring this funding would require one party journeying to or from the main parish church in New Bern (King 1911: 45) carrying a significant amount of cash, it is likely that little relief was distributed to the poor in the relative hinterland of Pitt County this way.

Poor Relief in Pitt County Prior to the Poor Farm

Pitt County, North Carolina was only a sparsely populated section of the larger Pamlico and Beaufort counties until 1760 (King 1911: 41), so government affairs like poor relief in the region defaulted to colony-wide laws. The area of Pitt County, North Carolina, was first surveyed in 1704 (King 1911: 17), but primarily settled by English colonists after the end of the Tuscarora War in 1712 (King 1911: 21, Ready 2005: 37).

The area only gained their own minister in the 1770s (King 1911: 64), who would have been responsible for distributing poor relief, but by that time the colony had passed and thrice extended the 1755 "Act for the Restraint of Vagrants, and for making provision for the Poor and other Purposes" (Clark 1901: 435-7), which empowered and encouraged the local justices to limit the people in their parish who might receive church aid, and even punish and expel from the county those they deemed likely to need aid in the future. Although it was based on the Elizabethan Poor Law of 1601 (Klebaner 1954: 479), the North Carolina law was significantly harsher because it mandated that relief be tied to proven legal residency.

The earliest records of poverty specific to Pitt County come from the records of the Court of Pleas and Quarter Sessions in the 1770s, and are mostly tangential to regular court business. For example, the will of a man named Samuel Watkins from 1771 notes that his wife was "a Poor Woman without any Estate at all" before he married her, and then leaves her a slave and a third of his property (Pitt County Genealogical Quarterly 1997b: 4), presumably making her no longer poor. A court case from 1796, however, paints a more detailed picture of the effects of poverty before the Poor Farm. Tapley Bentley, a resident of Pitt County, was considered "poor" because he "had little property a few cattle, hogs and two horses at his death." The death of his wife less than a year later also left behind five children, the solution for which was to have his mother take care of them for a year on money left by Tapley's brother. A neighbor took all five children and the money from the estate sale after the grandmother left and then apprenticed all the children out after a "troublesome" 18 months, the youngest at age 7. In the end three of the five children died young, and the two survivors returned to Pitt County to sue their former keepers for the remaining estate sale money (Pitt County Genealogical Quarterly 1995b: 5). It is clear from this case that there were ample opportunities for error, negligence, and exploitation in

the convoluted system of poor relief and management that existed before the establishment of the Poor Farm.

The negligible effect of the transition from colony to state on Pitt County's poor is also apparent in the above court cases. However, the Revolutionary War did swell the numbers of the poor with families who sacrificed to fight for the new nation. When the United States Congress finally passed a bill in 1818 for pensions for impoverished, as opposed to disabled, veterans, it had to be amended three times due to overwhelming numbers of applicants (Nudd 2015). The applications from Pitt County hint at the need for a poor farm, or at least public housing. In 1824 Hugh Jerrald wrote that he was starving in spite of the support of three grown children, and because he was crippled after the war previously could not receive any benefits (PCGQ 2013d:1). Another veteran, Thomas Love, was in a similar situation in 1827, but noted that "he has been chiefly supported by the Parish for about nine years past, for the fore part of which time he was removed from one place to another in the County under the provisions of the law for such purposes ~ and for the latter of the time his residence has been more permanent and an annual allowance made by the Wardens of the Poor for his Support..." (PCGQ 2013b:3).

The influx of cases like these drove North Carolina to action, and there was a rash of bills for poor relief at the state level between 1785 and 1831 (Klebaner 1954: 480). Pitt County representatives submitted a bill to the North Carolina State Assembly to establish a Poor House and a Work House in Pitt County on January 16th, 1826 (PCGQ 2002a:21). The version that passed December 27th the same year folded the work house idea into the poorhouse (General Assembly of the State of North Carolina 1826: 54-55, PCGQ 2002b:13), and the County was finally allowed to raise funds to build some social services infrastructure.

History of the First Pitt County Poor Farm

The Pitt County Poor Farm, at this point called the Poor House, started on a plot of two hundred and sixty acres of land sold to the county Wardens of the Poor for \$700 cash on March 22nd, 1828 by John Cherry (Pitt County Register of Deeds 1828: 284) (Figure 3). The area was five and a half miles south of the growing town center of Greenville (PCRD 1914: 35), and considering the timing of the sale the land was likely chosen because of its availability (GASNC 1826: 54-55), more than other considerations like accessibility or soil quality. The roads throughout North Carolina were poor up through the Civil War (Ready 2005: 64-5), and many of the early residents of Pitt County traveled primarily by boat along the Tar River (King 1911: 34). The closest water to the Poor Farm was a handful of unnavigable swampy creeks (PCRD 1914: 35), so the area was probably significantly isolated from the rest of the county. One poor woman is described in county court records as only being able to visit her son once a week at the poor house because she had to travel by cart to get there (PCGQ 2000: 5-6). The initial state law did not require the Pitt County Wardens to maintain all the poor at the poorhouse, although this permission was rescinded in 1828 (GASNC 1828: 88-89). The Pitt County Wardens of the Poor did not seem very preoccupied with fulfilling the letter of the law, however, as numerous cases of so-called "outdoor relief" (Klebaner 1954: 485) were attested throughout the early 19th century (Dix 1848:24), and there was no consistent overseer at the Poor Farm until 1859 (GASNC 1826: 54-55, PCGQ 2010a).




Figure 5: Copy of the original deed where John Cherry sold land to the Pitt County Wardens of the Poor (PCRD 1828:284).

There is very little information about conditions on the Poor Farm during the first ten years, but presumably a few buildings were erected following the purchase of the land, because there is a record of at least one long-term poor farm resident during the 1830s. Abner Tyson was born 1786 and was generally sickly and infirm throughout his life. He lived at the Pitt County Poor House for several years and died there in 1840 or 41, age 60, according to the testimony from his father's Revolutionary War pension case (PCGQ 2000: 3-6). The fact that he lived so long there in spite of his chronic sickliness speaks well of the early poor farm, but it was

generally not considered a desirable place to be, even for those who needed it. Personal correspondence between the widowed Annielaticia Johnson of Bensboro to her son in Tennessee in 1834 suggests that she was distraught at the idea of having to move there (PCGQ 1997c: 16).

Dorothea Dix passed through Pitt County on her advocacy tour of North Carolina social service sites in the 1840s, and her solicitation to the North Carolina House of Commons provides a rare outside perspective on life in Pitt County before the Civil War. She wrote that "The poor of [Pitt] county are said to be well cared for...", but found the care of the mentally ill she saw receiving "outdoor relief" in the county to be so distressing that she would not detail them (Dix 1848: 24). At least in cases of mental illness, it appears being sent to the Pitt County Poor Farm was a better fate than being supported by private families using state money (Klebaner 1954: 481), which Dix noted was by far the most common method statewide in 1848. She favored establishing large central facilities to house mental patients (Dix 1848: 4), but her observations of methods in Pitt County were still true even after the Civil War, as attested by many support payments for the insane in the minutes of the Pitt County Board of Commissioners (Pitt County Board of Commissioners 1871). By the 1850 census only one resident of the Poor Farm out of sixteen was listed as insane (NC Roots 2003).

Conditions at the Poor Farm still were not good during the 1850s, and the institution seemingly served as something akin to a storage facility for people needing social services. It was probably crowded and had a rotating cast of temporarily impoverished residents who would do the day-to-day work of caring for the old, ill, and disabled, which in turn left little time for actual farming. One of the last Revolutionary War pension records for the county contains testimony of one Poor Farm resident, Polly Ann Albitsons, who was there during the death of Rhoda Jones, another resident and the widow of a Revolutionary War veteran, in 1851 (PCGQ)

2012a:4). The Wardens of the Poor did little to change conditions on the farm until February 8th, 1859, when they were ordered by the courts to try to "find a more suitable place for the Poor House and at what terms and if the present one can be disposed of and on what terms." (PCGQ 2007a:6). This prompted an apparently rare visit to the actual farm, and the Wardens reported that they had "found there a few dirty & miserable huts unfit to be inhabited by human beings, and in fact a disgrace to the county & their filthy condition insupportable." They asked the Justices of the Pitt County Court of Pleas and Quarter Sessions for \$2000, more than three times the average yearly Poor Farm budget, to cover the cost of building new buildings and hiring a full-time Overseer. They suggested a tax increase to cover the cost, but then went over budget and had to petition for another levy in 1860 for another \$2000 to cover operating costs and some \$500 of debt (PCGQ 2010a) they accrued building some "2x4 shanties" on the property (Kammerer 1999: 7). The Justices, perhaps as a passive gesture towards the Wardens' mismanagement, kept the taxes level through 1861 (PCGQ 2007a:6, 2008a:12), when they again noted that the Wardens were over budget by \$300 for a population of nineteen paupers (PCGQ) 2009b:15). They did, however, add a lunatic asylum tax in 1860 (PCGQ 2008a:12), to support county residents sent to the newly completed Dorothea Dix Hospital in Raleigh (McCulloch 1936: 193).

None of the Wardens of the Poor of Pitt County participated in the Civil War (PCGQ 2009c: 16), as they were likely exempted from service by Governor Zebulon Vance as government employees (Escott 1984: 269), and they all maintained their jobs throughout the war. It is however likely that some of the Pitt County poor themselves went to war, and considering the staggering volunteer and draft statistics for the state of North Carolina (Ready 2005: 217) this likely shifted the demographics of state poorhouses towards women, children, and elderly

people. This shift would have been even more pronounced as the missing men's families started slipping into poverty (Escott 1984: 279). Labor shortages (Escott 1984: 269) and high taxes during the war also led to statewide starvation (Escott 1984: 270), which pushed more families toward poor farms for relief. Whether it was the extra pressure on the system, or the memory of judicial scrutiny before the war, the Pitt County Judges throughout the war were "taking Special care to direct to be paid...to the Wardens of the Poor an amount fully Sufficient for the Support of the Poor of the County" (PCGQ 2010b:18). They were also careful to ensure that the specific taxes that funded the Poor Farm were collected (PCGQ 2010b:18-19), and the amount of money going to the Poor Farm increased substantially as the war went on (PCGQ 2011a:9, 2011b:8). The people of Pitt County raised a substantial amount of money (PCGQ 2003a: 12-13) in spite of being a financially poorer county compared to the rest of the state. Perhaps it was because they saw many of the ravages of the war firsthand: the Union army encamped nearby in Washington, NC, for some time (PCGQ 2003b: 16), and the Union army burned down Black Jack Church (Elks and Kittrell) just up the road from the Poor Farm (PCRD 1914: 35). Still, in 1863 there were so many people in need of aid that the Justices authorized the Wardens to conduct outdoor relief (Klebaner 1954: 485), where aid was distributed to people who were not Poor Farm residents (PCGQ 2011c: 16, 2013f: 17). As the war dragged on, the taxes increased (PCGQ 2012a: 13, 2013c: 13), and inflation (McMahon 2019) took its toll on the Poor Farm coffers (PCGQ 2012b: 16, 2012c: 17), until the Wardens were forced borrow money (PCGQ 2013c:13) and sell land from the Poor Farm itself to pay for food for their charges (PCGQ 2012c: 16).

When North Carolina resumed state government in 1868, the Court of Pleas and Quarter Sessions was replaced with the County Commissioners as the new local authority (Lewis 2006), but the Poor Farm barely registered a shift, and the pre-war Superintendent remained (Pitt

County Board of Commissioners 1871). County poorhouses were spared an influx of Civil War veterans, widows, and orphans by laws specifying that these categories of people be handled through outdoor relief (Crannell), so when the Commissioners inspected the Poor Farm on September 15th, 1868, they found nine women, seven children, and only four men, who were all either blind, sick, bedridden, or "delicate". They also praised Superintendent Purnell Patrick's economical management of the farm (PCBC 1871:7), but later approved paying ten dollars a month to William Page, who had been buying extra food for the poor on the side (PCBC 1871:55). Eventually the board passed rations standards in 1870: "3lbs pork per week per person, 1 1/2 lbs pork for children, six pounds meal and two pounds flour all round, one pail molasses all round, two oz coffee all round, two suits of clothing and one pair of shoes a year to be handed out of first money collectable" (PCBC 1871:181). These probably did little to improve the health of the inmates, as without supplementation these rations would likely lead to nutritional deficiencies (Rattini 2018). The outdoor relief paupers (PCBC 1871: 102, 116, 154, PCGQ 2007b: 18) probably fared better than their counterparts on the farm during the 1870s. There was serious concern among the commissioners about keeping children at the poorhouse (PCBC 1871: 79), probably because of the ill health of the other inmates, and by 1875 State Board of Charities recommended that orphans and the mentally ill be transferred to specific facilities (Crannell). In 1878 the Board of Commissioners elected to halt all outdoor relief, which would have finalized this transition.

Newly freed black residents of the county became eligible for poor relief as soon as the war was over. A black woman named Susan Smith personally appeared before the Board in May of 1869 to petition for relief for her family, but was only given an order slip for ten dollars' worth of food and supplies (PCBC 1871:70). The vast majority of black applicants were given

only outdoor relief, if any at all, during this period. Whether that was because of some hesitancy on the part of the Commissioners to put black families on the Poor Farm, or some hesitancy on the part of black families to be forced to work the land there, is unclear. Many black men ended up on the poor farm regardless of whether they were receiving aid, because prison camp labor was primarily used to work the poor farm by the turn of the century (Kammerer 1999: 7), and Pitt County had many laws that disenfranchised and targeted black men (PCBC 1871) and later women, as a source of cheap labor (Cox 1914, Greenville News 1917a:1, 1921a:1, Farmville Enterprise 1934b: 3).

Perhaps it was because the Civil War changed the Poor Farm demographics, or because the State Board of Charities recommended children move to orphanages (Crannell), or because there were now both white and black (PCGQ 1995e: 18) poor farm residents, but the citizens of Greenville became increasingly concerned with the morality of the residents of the Poor Farm in the 1880s (Kammerer 1999:7). Unwed pregnant women (PCGQ 2005: 15) and cases of rape (Kammerer 1999:7) gave some the impression there was a state-run brothel south of town.

Although there were many old people, even white (PCGQ 1997a:6) and black centenarians (KW 1898f: 4, PCGQ 1995e: 18), at the Poor Farm throughout the decade, the town rumor mill was preoccupied with the young female inmates. The relative isolation of the Poor Farm on a difficult road (GN 1919c: 6, 1919f: 4, KW 1898c:2, PCGQ 1995d: 8) did nothing to quell these rumors.

Because of these suspicions many local women considered it a charitable act to adopt children away from their mothers on the Poor Farm (KW 1898m: 3).

The Poor Farm came under more scrutiny in the 1890s, even though it was reportedly in good shape (KW 1898a:3), as more and more County Commissioners' meetings were spent almost exclusively negotiating poor relief orders (King's Weekly 1894a:3, c:6, d:6, 1895b:4, c:4,

d:6, 1902a:2, c:4). Pitt County citizens became increasingly concerned with "loafers" (KW 1894b:3), which became a dog-whistle reference to the unemployed black population, who many perceived as a straining the system (Greenville Index 1894:2, KW 1894b:3, 1898j:2, 1902d:2), or not fully entitled citizens (KW 1895a: 1). In 1895 they elected new County Commissioners who were staunch Democrats (KW 1895e:1), who promised to stem the flow of pauper orders, but very few "loafers" actually applied and there was little change in the flow of money (1896a:4, b:4). When they were unsatisfied with their government's attempts to suppress the black population (KW 1896 e:1, 1897b:1, 1898c:2, e:2, g:1, h:1, i:2, l:4, n:2, 1899b:1, c:1, e:1, 1902f:1), white citizens of Pitt County often lashed out violently (PCGQ 2013g: 20), and the doubly vulnerable black poor population were some of their favorite victims (KW 1896c:4). At least one paper, ironically owned by a prominent local historian (GN 1919i:1), regularly and openly called for lynchings (KW 1896e:1, 1897a:1, 1898j:1).

Simultaneously there was a growing belief in the virtuous (KW 1900a:3), religious dignity of the white poor. North Carolina repealed an 1897 law that required the bodies of white paupers to be handed over to medical colleges for dissections (KW 1899a:1), although there was no such rule protecting black bodies (KW 1902b:4). Several civic organizations and religious organizations in Greenville raised money for a chapel to be built on the County Home property in 1898 (KW 1898b:1). The chapel became the first dedicated interfaith space in Pitt County, and welcomed anyone willing to preach there (KW 1902e:4, 1902g:8, h:4, i:5).

Many charitable and Christian organizations in Pitt County continued to push for reforms (GN 1918l:3, PCGC 1995c: 13, KW 1899c:1, d:4) because by 1913 it was clear to everyone that Pitt County needed to overhaul how it handled its poor relief (Kammerer 1999: 7). In 1914 one Grand Jury reported that the County Home was such an "unsanitary disgrace to humanity and to

the county" that "it would be merciful to painlessly destroy those who have no home and no hope rather than to doom them to such an existence as this place" (The Carolina Home and Farm and Eastern Reflector 1914a:2). The county decided to build a new County Home closer to Greenville on land purchased north of the river (Farmville Enterprise 1914:1) and sell the old Poor Farm property (CHFER 1914d:1) instead. They sold off the two pest houses, isolation facilities for those suffering from contagious diseases, and the guard house, on the west side of the road (PCRD 1912, 1914) first (CHFER 1914b:2), and then sold the bulk of the property to Alfred Weathington (CHFER 1914e:1), who would then presumably deal with the ongoing problem of all the neighboring properties disputing the property lines (PCRD 1912, 1914) (Figures 4 and 5).

The Commissioners thought the new County Home would be "a monument to their wisdom" (FE 1914:1, CHFER 1914h:2, 1914i:2), but a small but loud faction of citizens wanted to make the County Home part of the new hospital, and felt that the Commissioners generally were squandering their money and the new County Home would flood the town with "senile beggars" (Kammerer 1999:7). At one point they stormed a Commissioners meeting to voice their complaints and threatened to impeach the Board (CHFER 1914k:1). Many doctors also supported their position, and wrote columns arguing that a hospital would be a better investment and serve more people than an upgraded County Home facility (CHFER 1914j:1, 1914l:2, 1914m:2, Cox 1914). The whole enterprise fizzled out when a buyer offered to purchase the new land directly from the County Commissioners at the price they had just paid, and Alfred Weathington offered to give the old land back (CHFER 1914g:1), so the poor residents were left in their dilapidated shanties (PCRD 1914) for three more years.

History of the Second Pitt County Poor Farm

The second, brick building incarnation of the County Home was built using emergency funds and prison labor in 1917 (Kammerer 1999:7). The Grand Jury of 1917 was thrilled by the facility, but recommended more lighting for the inmates, and that the county build a matching new house for the superintendent (FE 1917:1), who had been sleeping in the chapel (PCRD 1914). This spending was probably conducted through the newly hired county auditor (GN 1917b: 2), whose affect on the county can be seen in the renewed push to sell off county properties (GN 1918a:3, b: 4, c:4, d:4, i:4) and consolidate county jobs (GN 1918f:1). The Grand Jury of 1918 did not even visit the Poor Farm, but was assured that it was in fine condition (GN 1918e: 1) by the new Superintendent: J.E. Corbett. He got the job because of his experience as a convict work camp overseer, and was responsible for making the Poor Farm profitable (GN 1918f:1, 1919g:1) by bringing in outside prison labor to work it (GN 1918g:6). On his watch the County Home harvested 1200 barrels of corn (GN 1918h: 1) and a staggering 16,000 pounds of pork. (GN 1918f:1). The County Home became such a shining example of good management (GN 1918m:1, 1919l: 2, 1920a:1, e:1) that some County Commissioners meetings and events (GN 1920b: 1) were held there (GN 1918k:1).

Still, not everyone was happy with the new Poor Farm system. There were multiple cases of prisoners escaping during their work on the farm (GN 1919d: 1, 1919g: 2), and some Greenville citizens saw the new opportunities for escape the Poor Farm presented (GN 1920c:1), and the danger of keeping paupers near convicts (GN 1919h: 6), as liabilities (GN 1919e: 2). The 1919 Grand Jury also found that as more attention was paid to the convicts, the less was devoted to the County Home, so they drew up a laundry list of maintenance tasks for the Superintendent (GN 1919j: 1). While completing this maintenance the Superintendent also stumbled on two

whiskey stills that had been operating in the woods behind the County Home (GN 1919k:1), which the inmates, employees, or convicts were using to self-medicate or escape boredom (KW 1899f: 3, GN 1920g: 1).

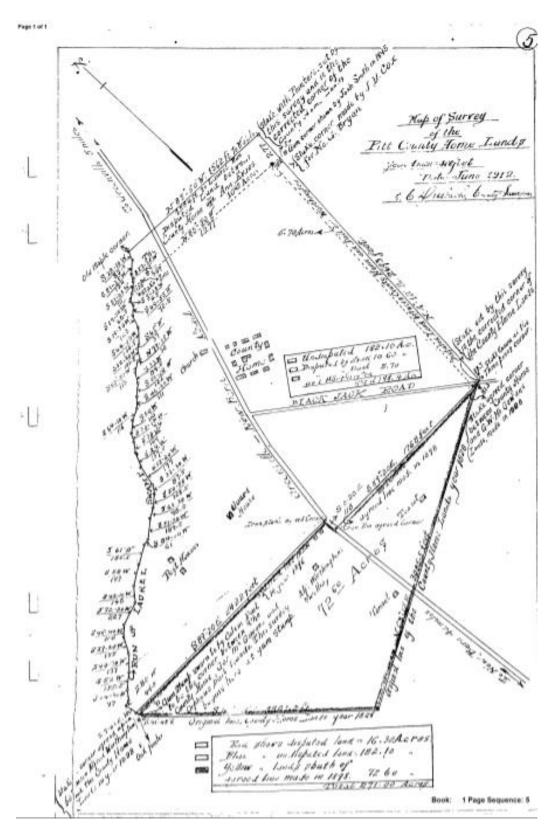


Figure 6: Map of Poor Farm land showing buildings, outbuildings, guard house, tenant houses, and pest houses (PCRD 1912).

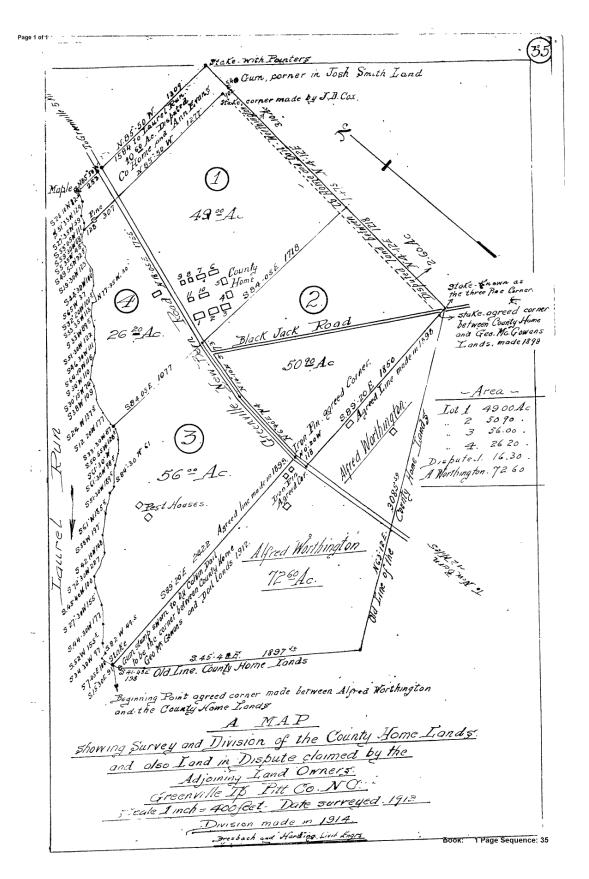


Figure 7: Map of Poor Farm land showing buildings, outbuildings, and pest houses (PCRD 1914).

Grand Juries continued to report favorably on the County Home throughout the 1920s (FE 1923:1), but some in Pitt County felt they were being taxed too much for social services (KW 1900b:2). In 1930 two hundred people in Pitt County formed a local lobbying organization to suggest reforms. One of their suggestions was to consolidate the health department, county home and welfare offices under one department and plan for a district home for county wards (FE 1930:1). Their leader, a wealthy man named S.T. Hooker (FE 1931c:1, 1931d:1), worked together with another local Klan member and Judge, F. M. Wooten (GN 1920d:1), to stall Pitt County tax collections for both 1930 (FE 1931c:1) and 1931 by maintaining that the tax for local social services was higher than the state constitution allowed (FE 1931d:1). Their cases were thrown out by the state Supreme Court (FE 1931c:1), and the County Home continued to receive funding.

Counterintuitively, the 1930s and the Great Depression were times of relative growth and prosperity for the Poor Farm. The Grand Jury of 1931 gave special managerial praise to Susie Brown Harris, the daughter of the Superintendent, who was volunteering so much at the County Home that they recommended she be paid for it (FE 1931a:1). She became the first in a line of County Home employees, especially matrons, who stumbled into the job because they had relatives there (FE 1931b:1). Mrs. Neva Allen was hired as the second matron of the County Home at \$20 a week in January 1933 (FE 1933a:1), to oversee a group of inmates who were mostly in their seventies or older (FE 1931b:1, 1934c:1). Even in the face of budget cuts the County Home budget actually increased by fifteen percent (FE 1933b:1), possibly due to increased public interest in charitable programs (FE: 1934c) like the Red Cross (GN 1921b:1) or the King's Daughters (KW 1898k:2) during the Great Depression (FE 1937a:3), and new rules that allowed residents to make trips off the property (1934d:3). Superintendent J.C. Harris hired

a local contractor with the extra cash, and made such dramatic improvements that the *Farmville Enterprise* described the Poor Farm as "a thing of beauty". In just three months the County Home gained quarters for prison laborers, drainage ditches, a canal (FE 1934a:1), several outbuildings, a new sewer system, a new building for black residents, and a circular front driveway. He even came in under budget doing it (FE 1934e:1). The Superintendent invited the Commissioners to a barbecue at the County Home to show off these improvements, although the inmates were only allowed to partake after the Commissioners had finished eating (FE 1933c:1). Still, the County Home appeared nice enough that there was an influx of applications to replace Superintendent Harris (FE 1934f:1), in spite of rumors that President Roosevelt might pass a form of Social Security that would obsolete County Homes the next year (Silver 1935:1).

The County Health Department in 1937 reported that County Home "inmates are amply supplied with milk, butter, eggs, vegetables, etc." (FE 1937b:1), which was substantially healthier than the diet of other Pitt County families at the time (FE 1939b:1). The Home was very sanitary, and they even had a dentist making house calls (FE 1937b:1). This prosperity was partially funded by sin taxes from the new Alcoholic Beverage Control system: five and a half percent of the revenue went to the County Home and poor relief efforts (FE 1937d:1). The ABCs generated so much money, even with rampant tax evasion (FE 1938b:1), that the County Commissioners could afford to completely eliminate some poor relief tax levies (FE 1938a:1, c:1, 1940:1) that dated back to the Civil War (PCGQ 2010b:18-19), and the County Home still had cash to spare (FE 1939a:1). By 1940 eighty five percent of County Home funds came from liquor sales. The produce from the farm netted only \$500, and accounted for less than five percent of the budget (FE 1940:1).

With a budget stabilized by sin taxes and prison labor (FE 1940:1), and no children, disabled people, or mental patients left, there was little change variation in the County Home from the 1940s onward. They added more staff for geriatric care, and the farm outside the building was still operational in the 1950s, but many of the Poor Farm rules designed to instill the previous century's morals had fallen by the wayside (Kammerer 1999:8). Occasionally residents would die, or new ones would take the road "Over the Hill to the Poorhouse" in the words of a nostalgic bluegrass ballad (Carleton 1897), but by the 1960s the Poor Farm was considered effectively a nursing home. It was even listed on national registries of geriatric care facilities (American Association of Homes for the Aged 1962). The building was declared a fire hazard in 1965, (Kammerer 1999:8) and shut down to make way for civil defense storage and the Johnson administration's Great Society programs.

Modern History of the Pitt County Poor Farm Land

The County Home building was briefly used as civil defense storage in the late 60s, but it mostly sat vacant until Pitt County demolished it in 1985 (Kammerer 1999:8). The surrounding land was repurposed by the county after the closure of the Pitt County Home. A dog pen was established north of the Superintendent's house, some of the surrounding farm land was rented for agriculture, and the former Superintendent was retained by the county and continued to live in the rebranded County Maintenance Staff Home (Figure 6)(Rhodes 2016).

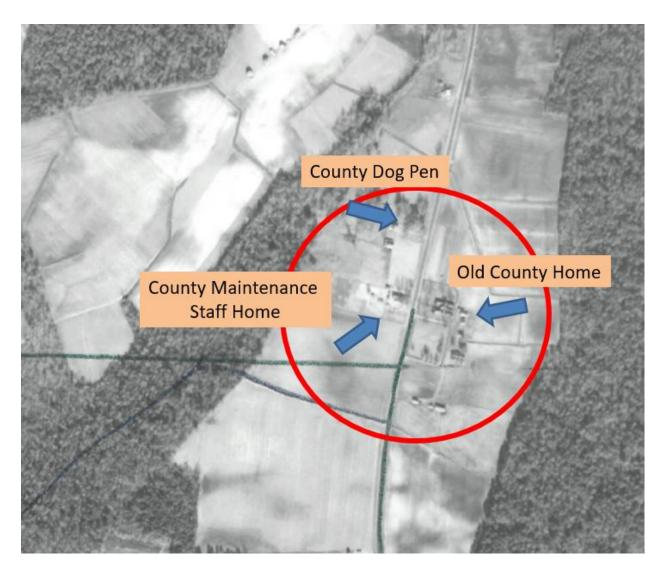


Figure 8: Map showing uses for buildings on County Home land after its closure in 1965 (Rhodes 2016).

The Pitt County Board of Commissioners continued to look for uses for the land, and in 2002 an 8.2 acre section of the land was chosen to house the Community Schools and Recreation Center and Pitt County Council on Aging, and another 23.5 acres was reserved to develop a park around the center. The Community Schools and Recreation Center finally opened in 2005, and grant money acquired in 2008 allowed the initial phase of the Alice F. Keene District Park to be constructed. In 2009 the Pitt County Commissioners gave another portion of County Home land

on the western side of County Home Road to the Village of Yesteryear organization, which became the Eastern Carolina Village and Farm Museum (ECVFM 2019b) (see Figure 1).

Pitt County Community College leased the section of land that used to contain the County Home buildings for their greenhouse operation for several years (see Figures 1 and 7), but the greenhouse was closed and slated for removal in 2015 (Alfred Benesch and Co. 2015:2).



Figure 9: Map showing land use of former Pitt County Poor Farm land in 2010, including the Pitt County Community College Greenhouse buildings (USGS 2010).

In 2015 Pitt County Community Schools and Recreation also published their Master Plan for the development of Alice F. Keene Park. Some of the conceptual maps in this plan called for the redevelopment of the area that contained the second County Home and its outbuildings (Figure 8), which prompted archaeological investigations of the former Pitt County Poor Farm.

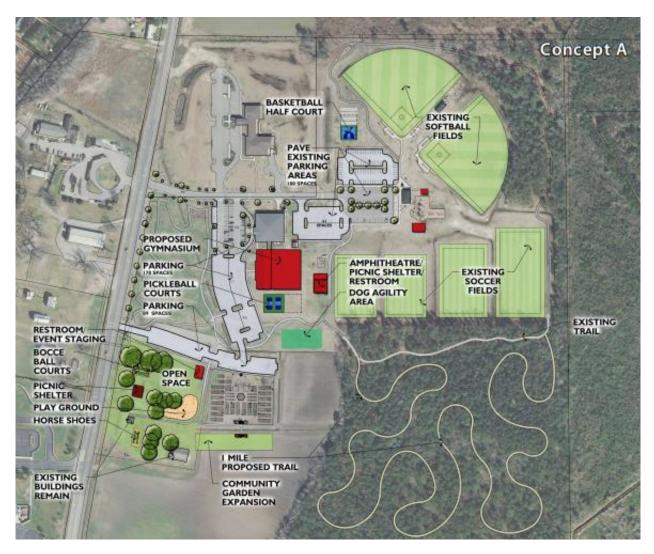


Figure 10: Map showing proposed improvements to Alice F. Keene Park land (Alfred Benesch and Co. 2015).

CHAPTER 3: METHODS

Cartographic Methods

Files containing aerial imagery of the area around the Poor Farm site are publicly available and were downloaded from the National Oceanic and Atmospheric Administration's (NOAA) Data Access Viewer website (https://coast.noaa.gov/dataviewer/#/) and the United States Geological Survey's (USGS) EarthExplorer website (https://earthexplorer.usgs.gov/). More aerial images are publicly available but held in hard copy by the Pitt County Soil and Water Conservation District. Images of historical maps of the research area are also publicly available and were acquired from the United States General Services Administration via Data.gov and the Pitt County Registrar of Deeds (regdeeds.pittcounty.gov). Some highway planning maps of the area are publicly available, but only through hard copies held in the library of Duke University.

The hard copy USDA aerial photos from the City of Greenville archive were scanned into digital imagery files by Eli Johnson, a Senior Planner for the City of Greenville. The highway planning maps were photographed by the author. All the other digital imagery was acquired digitally. Digital imagery and photographs were subsequently converted into Tagged Image File Format (TIFF) files so they could be easily manipulated in geographic information systems (GIS) software. All the TIFF files were imported into Environmental Systems Research Institute's (ESRI) ArcGIS PRO software licensed to ECU.

Starting with the most recent aerial images and moving chronologically backwards, four common points on the ground that outlined a rectangle around the site area were identified in all aerial images. These points were marked using the georeferencing tools in ArcGIS PRO. By using an affine transformation all the marked images were then realigned with the most recent

and accurate aerial imagery in the map file at the appropriate scale. The result of this process is shown in Figure 9.




Figure 11: Stacked maps and aerial photographs showing the Pitt County Poor Farm area, marked as a red dot.

All the available sketch maps taken in the field were scanned in the Phelps Archaeology

Lab. Some maps were larger than the lab scanner and had to be scanned in overlapping sections,

and these digital images were realigned and reassembled into a single map image using

Microsoft Word. All the field map images were then converted into TIFF image files so that they could be manipulated in ArcGIS Pro. The TIFFs were made semi-transparent and georeferenced to the most recent aerial imagery using the affine transformation process described above.

Ten common points were identified between the oldest aerial images and the oldest map images, and subsequently marked using the Georeferencing toolbar. Using a spline transformation, the map image was adjusted to align with the modern aerial images based on these points. A similar process was conducted for later, larger-scale maps based on the georeferencing points available. Making the maps appear semi-transparent and then overlaying them onto a modern aerial images gave an enhanced estimate of where the buildings from the Poor Farm depicted might have been (Figure 10).



Figure 12: Map showing georeferenced survey map (PCRD 1914, Figure 5) overlaying a 2018 aerial photograph (USDA 2018).

Once the field maps were georeferenced, a point file and a unit file were created to contain points and shapes representing each shovel test and excavation unit completed in the summer 2018 and 2019 seasons. Points were added by positioning them on the locations marked on the newly georeferenced field maps. Because all the imagery and points were referenced to the most recent aerial imagery, it was possible to determine whether any of the shovel tests or units aligned with the buildings shown in any of the historical maps or aerial photos. Another unit file was also created to contain the footprints of buildings traced from the aerial images, in order to visualize the development history of the site with the latest aerial imagery available.

Archaeological Methods

Field work was conducted in four stages between the summer of 2017 and the summer of 2019 under the supervision of Dr. Charles Ewen. All the students and supervisors who excavated during all four field seasons were instructed to follow the general methods listed in ECU's Archaeological Procedures Manual (East Carolina University and ECVFM 2018, 2019). In accordance with the manual, a grid was established on site before the start of each excavation using a modified Chicago grid system. A datum was also established each season and a total station was used to create a datum plane, from which vertical excavation readings could be taken in order to maintain vertical control on site. A field specimen (FS) catalog was maintained each season, which contained the unique FS numbers assigned to each new provenience excavated (Appendix A). Each shovel test and each level of an excavation unit qualified as a new provenience, and their location was recorded on a site map as they were created.

Each shovel test was dug approximately straight into the ground to sterile soil, creating a hole little wider than the head of a shovel. Each excavation unit was dug in natural zones with arbitrary 3 inch levels by shovel scraping and hand troweling. All excavated soil from a given FS was sifted together through ¼ inch shaker screens, and any artifacts collected were placed in artifact bags labeled with their FS number, along with a bag tag confirming that FS number in its own sealed plastic bag. Information about each FS number excavated, including the artifacts excavated, was recorded on corresponding level or shovel test sheets (Appendix C). Information about soil color was recorded on these sheets based on determinations students made using Munsell® soil color charts. Information about soil texture was recorded based on determinations students made using USDA divisions for the fine earth fraction, and USGS divisions for larger particles. Any features excavated were numbered and recorded separately on their own feature

data sheet, with corresponding notes about related FS numbers (Appendix D). Photographs were taken of excavations and artifacts as necessary, and most photos included a photo board with information about the pictured site, unit, date, and provenience, as well as a north arrow or trowel pointing north. Any photographs taken were recorded on the photograph log sheet (Appendix B). All shovel tests and units were backfilled after the data had been recorded (ECU and ECVFM 2018, 2019).

The FS log, photo log, shovel test sheets, level sheets, and field maps for each excavation were stored in the excavation binder along with any other paper documentation. These binders were stored with their corresponding artifacts after the completion of each field season (ECU and ECVFM 2018, 2019). Unfortunately the 2017 binder was lost some time in early 2018, so subsequent discussion of the methodology and results of that season was conducted without the benefit of any of the documentation previously discussed, relying instead on field notes and photos taken by Dr. Charles Ewen.

The first field work stage in the summer of 2017 was completed between July 5th and July 19th, 2017, by a class of high school students from the Summer Ventures in Science and Mathematics program supervised by Dr. Charles Ewen and his teaching assistants, Emery Bencini and Jorge Quintana. Additional ground penetrating radar (GPR) assistance, teaching, and support was provided by Matt Harrup, one of Dr. Ewen's doctoral students. The 2017 field season was conducted primarily on the property of the East Carolina Village and Farm Museum on the east side of County Home Road. At the start of the 2017 season a preliminary GPR survey was conducted in quadrants north and northwest of the Savage House, an example of middle-class farmer's home that was moved to the property for the museum (Eastern Carolina Village and Farm Museum 2019a) (Figure 11).



Figure 13: Map highlighting buildings on the Eastern Carolina Village & Farm Museum property.

Shovel testing began south of the Savage House in a transect along the hedge on the southern property boundary and continued northward towards the Savage House. Testing was later extended to the "backyard" area west of the structure. Six units were plotted and three opened in the area south of the house in order to confirm the original location of the Poor Farm Superintendent's House footprint. Additional shovel tests and survey work were also conducted in transects at ten foot intervals across the street on the north and east side of the former Pitt Community College Greenhouse property (see Figures 1 and 7).

The March 23rd, 2018 excavation was conducted by a team of nine archaeology students under the direction of Dr. Charles Ewen. It focused on a dump site associated with the County Home that was identified by park staff and relayed to Dr. Ewen by Alice Keene (Figure 12). After initial pictures and surface collections, the team established a datum using a total station. Nine shovel tests, each assigned an FS number, were dug along a ridge that featured a concentration of surface artifacts, which determined that the location of the surface artifacts marked the approximate extent of the "Dump Site". One 5 ft. x 5 ft. test unit was opened at 110N/85E over a concentrated area of surface artifacts. This test unit was dug in ½ foot levels down to sterile subsoil approximately one foot below the surface, and it established two different zones based on soil changes. Each zone received its own FS number, and all artifacts were bagged accordingly.

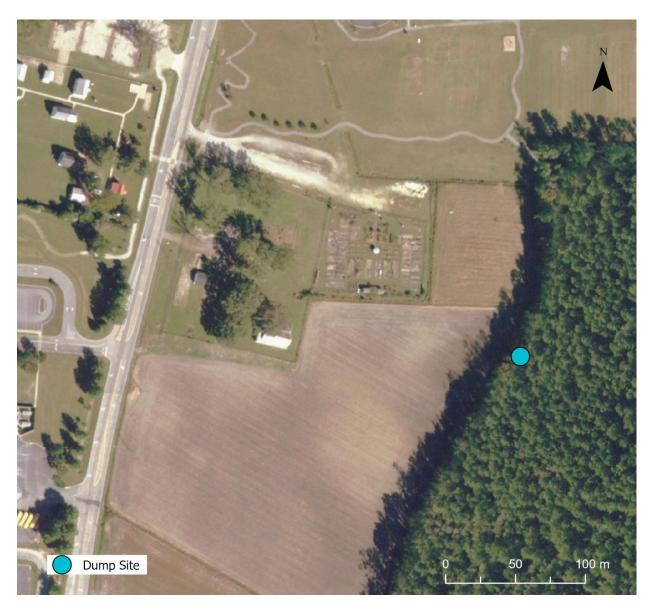


Figure 14: Map showing location of Dump Site, based on figures from the site report (Byrnes 2018).

The summer 2018 season was again conducted by a class of high school students from the Summer Ventures program supervised by Dr. Charles Ewen. The teaching assistants for the summer 2018 season were Kimberly Byrnes and Kelsey Schmitz, and Matt Harrup again assisted with the GPR work. The 2018 season was attempting to locate evidence of a church that had been on the Poor Farm property on the west side of County Home Road, and targeted two areas for investigation: a grassy area just east of the cemetery near the creek and the lawn between the fence and a steam engine (see Figure 11) that has recently been moved onto museum property

(ECVPFM 2019). Early shovel tests near the cemetery (Figure 13) hit sterile subsoil less than a foot below the surface and contained little except modern trash, so focus was shifted to the lawn area.



Figure 15: Map showing location of historic cemetery affiliated with the Poor Farm in relation to shovel tests and museum buildings.

Students conducted a GPR survey in a 24 by 48 foot grid northwest of the steam engine, which encountered a line of anomalies running east-west through the grid. Another 4 by 12 grid of shovel tests was conducted in the anomalous area surveyed by the GPR, and three 5 ft. by 5 ft. units were opened in the central area in order to locate the anomaly.

The summer season of 2019 was also conducted by a class of high school students from the Summer Ventures program supervised by Dr. Charles Ewen. The teaching assistants for the summer 2019 season were Muriel Grubb and Brandon Eckert, and Matt Harrup again provided teaching and support for the ground penetrating radar work. The 2019 season focused on the area of the property east of County Home Road, where most of the Poor Farm buildings were believed to be located (see Figures 4, 5, and 6). Shovel tests were dug in five meter intervals along the southern fence line around the Pitt Community College Greenhouse area. These shovel tests were extended in transects running northwards. An area south of the building with the restrooms (see Figure 14) was surveyed with a GPR, but yielded no significant returns. Two one meter by one meter units were opened on shovel tests pits 48 and 49.



Figure 16:Map showing buildings present in the fenced excavation area during the 2019 Summer excavation season.

Artifact Analysis Methods

Artifacts from all seasons were removed to the Phelps Archaeology Lab for cleaning and analysis. Artifacts from the 2017 season were cleaned by students and their graduate supervisors. Artifacts from the March 2018 season were cleaned by students in Dr. Ewen's Historical Archaeology class as part of their final project for the class. Artifacts from the Summer 2018 season were cleaned by Summer Ventures students and catalogued by graduate students.

Artifacts from the 2019 season were cleaned partially by students from the Summer Ventures program, and the cleaning was completed by graduate students in ECU's Anthropology Department. All artifacts were cleaned in the Phelps Archaeology Lab at East Carolina University.

First artifacts were examined and sorted by material type, and corrosion-sensitive artifacts, such as chunks of mortar, bone, linoleum, and metal fragments, were removed for separate processing to prevent further deterioration due to contact with water. These artifacts were dry brushed to remove dirt and debris and then rebagged with the other artifacts after cleaning. Other artifacts were immersed in water and then brushed to remove dirt and debris, although some artifacts were brushed more gently to preserve surface treatments, like paint or residues. Some natural items unrelated to the archaeological site, such as unmodified stones and seeds, were discarded during the cleaning process. All the cleaned artifacts were placed on drying racks in the Phelps Archaeology wet lab, and then rebagged once they had dried completely.

The artifacts recovered from the two 2018 seasons were analyzed and catalogued by Kimberly Byrnes and Kelsey Schmitz. The 2019 and 2017 season artifacts were analyzed and catalogued by Muriel Grubb. All artifacts were analyzed within their respective proveniences and cataloged. Stanley South's Artifact Classification System (South 1977:95-6). South's system is commonly used on historical archaeological assemblages in the United States and was chosen for the 2017 and 2019 seasons' assemblages in order to maintain consistency with the 2018 seasons' catalogs, and make all the catalogs comparable with catalogs of similar sites from the region. South's system utilizes "increasingly generalized type-ware-class-group classification" (South 2002:92), and each level of classification speaks to different characteristics of the studied

culture. This system divides 42 classes of artifacts into 9 functional groups, as shown in Table 1, and the relative frequencies and percentages of each in the assemblage can give an idea of the purpose of the site over time. Measurements taken and details recorded for each artifact when relevant also included count, material, type, variety, color, element, decoration, weight, and any other comments. Some ecofacts, such as stray clods of dirt, seed hulls, and insect burrows, were discarded after they were inadvertently recorded. All observations were recorded on catalog sheets (see Appendix E), which were then entered into a Microsoft Excel spreadsheet to create an artifact catalog. Copies of their respective catalogs were stored with the artifacts themselves and the notebooks for each excavation season. Digital copies were also stored on the Phelps Archaeology Lab computer and in the personal digital storage of Dr. Charles Ewen and Muriel Grubb. Artifacts were stored in plastic bags corresponding to FS numbers in the catalog, each containing a separately bagged smaller label duplicating the provenience information. FS bags were ordered by number within the context of their excavation season and placed in 10-gallon plastic curation bins labeled by excavation season, in the Phelps Archaeology lab. Certain large artifacts, like window sash weights and large pots, were placed in labeled cardboard boxes and stored separately in the Phelps Archaeology Lab.

Table 1: Artifact classes and groups used to catalog artifacts (modified from South 1977:95-6).

Artifact Classes and Groups

Class name			
Kitchen Artifacts			
(over 100 types)			
e (several types)			
(several types)			
(plain, engraved, enameled)			
ical Type Bottle (several types)			
(stemmed, decanter, dishes, misc.)			
(cutlery, knives, forks, spoons)			
(pots, pans, pothooks, gridiron, trivets, metal teapots, water kettles, coffee pots, buckets, handles, kettles, etc.)			

Bone Group

		Bone Group
9. Bone fr	ragments	
		Architectural Group
10. Windo	w Glass	•
11. Nails		(many types)
12. Spikes		(many types)
_	uction Hardware	(hinges, pintles, shutter hooks and dogs, staples, fireplace backing plates, lead window cames, etc.)
14. Door L	ock Parts	(doorknobs, case lock parts, keyhole escutcheons, locking bolts and brackets)
		Furniture group
15. Furnitu	ire Hardware	(hinges, knobs, drawer pulls and locks, escutcheon plates, keyhole surrounds, handles, rollers, brass tacks, etc.)
		Arms group
16. Muske	t Balls, Shot, Sprue	
17. Gunflir	nts, Gunspalls	
18. Gun Pa	arts, Bullet Molds	
		Clothing group
19. Buckle	S	(many types, shoe, pants, belt)
20. Thimbl	les	(several types)
21. Button:		(many types)
22. Scissor		(many types)
23. Straigh		
_	and Eye Fasteners	
25. Bale So	· · · · · · · · · · · · · · · · · · ·	(from holos of aloth)
		(from bales of cloth)
26. Glass I	seads	(many types for wearing or sewing onto clothing)
		Personal Group
27. Coins		
28. Keys		
29. Person	al Items	(wig curlers, bone brushes, mirrors, rings, signet sets, watch fobs, fob compass, bone fan, slate pencils, spectacle lens, tweezers, watch key, and other "personables")
		Tobacco Pipe group
30. Tobacc	o Pipes	(ball clay pipes, many types)
		Activities group
31. Constru	uction Tools	(plane bit, files, augers, gimlets, axe head, saws, chisels, rives, punch, hammers, etc.)
32. Farm T	Cools	(hoes, rake, sickle, spade, etc.)
33. Toys		(marbles, jew's-harp, doll parts, etc.)
34. Fishing	g Gear	(fishhooks, sinkers, gigs, harpoons)
-	temmed Pipes	(red clay, short stemmed tobacco pipes)
	o-Indian Pottery	(or types clearly associated with historic
20. Colone	in in its and its	occupation)

on seeds)
ss, horseshoes, wagon
yes, etc.) s, nuts, chain, andiron, on, wick trimmer,
blanks, kiln waster g debris, etc.,
ctivities) nets, artillery shot and

Ceramics were assigned date ranges based on the Florida Museum of Natural History

Digital Ceramic Type Collection (Florida Museum of Natural History 2004), as well as

comparative collections held in the Phelps Archaeology Lab. Some artifacts, such as Clorox®

bottles, were assigned dates based on information from their manufacturers or collectors.

The results of these excavation and analysis techniques will be presented in the next section. The results will be organized geographically, so that material excavated on either side of County Home Road is examined in context with material from the same side of the road.

CHAPTER 4: RESULTS

Fieldwork at the Poor Farm was conducted in four seasons over the course of three years starting in 2017. The results of this field work will be presented arranged geographically rather than chronologically in order to present artifacts from related provenances across different seasons together and give them more context as a result. Each season had an excavation component and lab component which both inform each other's interpretation but will be presented separately.

Western Side of County Home Road

The first excavation stage took place July 5th through July 21st, 2017. Crew members consisted of nine students from the Summer Ventures program, supervised by two graduate students, Emery Bencini and Jorge Quintana (Ewen 2017). Due to the loss of some supervisors' notes from the first season, some information about the first season had to be reconstructed from bag tags and field notes.

A total of 160 shovel test pits were excavated during the first season, 146 of which contained artifacts. Although many of their exact locations were lost with the supervisors' notes, Dr. Ewen's notes detail the placement of several transects, which in combination with field photos, give a better idea of the areas tested. The first line of shovel tests was placed along the hedge marking the southern edge of the Eastern Carolina Village & Farm Museum property south of the Savage House and shovel testing was extended north towards the house from there. Another area of shovel testing was conducted west of the Savage House but yielded no artifacts. A third area of shovel testing was opened across County Home Road from the Savage House on the east side of county property near the community garden (Figure 15).



Figure 17: Map of approximate 2017 fieldwork areas over 1977 aerial photoraph showing the second Poor Farm, outbuildings, Superintendent's house, and county dog pen (See Figure 6).

Notes detailing the stratigraphy of the site based on shovel test pits from 2017 are unavailable. However, some soil probing for anomalies was conducted by Jorge Quintana (Ewen 2017) in an area where the museum was planning to build accessible walkways for the Savage House (Bencini 2017:10, Byrnes 2018:5). These probes detected the presence of some masonry in an area southwest of the house, which further shovel testing suggested was a paved walkway. The presence of this walkway, as well as shovel tests containing a variety of metal hardware pieces south of the Savage House, prompted the plotting of six 5ft by 5ft excavation units in that

area to attempt to locate the edge of the former Superintendent's house, believed to have occupied the same footprint as the Savage house. (Ewen 2017)

The six excavation units were numbered 1 through 6, and numbers 1, 3, and 5 were opened first. Detailed excavation and stratigraphy notes from the excavation units are also unavailable. Units 1, 3, and 5 were suspended at level 1. Photographs of these units were taken (Ewen 2017) but subsequently went missing. According to a later site report only four units were actually excavated (Byrnes 5 2018), although some confusion in artifact bag labeling has made it impossible to determine which specific units these were. Fortunately, their general location around the southwest corner of the Savage house is known and we can get sense of the broader context.

Field work during the Summer 2018 season was again conducted by students from the Summer Ventures program. They were supervised by two graduate students, Kelsey Schmitz and Kimberly Byrnes. The students dug a total of 91 shovel tests in two areas on the campus of the Eastern Carolina Village and Farm Museum in search of the remains of the church associated with the Poor Farm, shown in Figure 16.



Figure 18: Map of 2018 shovel test pits over a georeferenced 1914 map (PCRD 1914) superimposed over a 2018 aerial photo (USDA 2018).

The first grid of 48 shovel tests near the pauper's cemetery at the SW end of the property shown in Figure 13 turned up "virtually nothing" (Ewen 2018b) and encountered sterile subsoil less than a foot below the surface. The second area between the steam engine and County Home Road seemed more promising based on historic maps and some GPR results indicating there were subsurface anomalies in the area (Ewen 2018b).

The second grid of 43 shovel tests located north of the Savage House produced significantly more artifacts, so three 5ft. x 5ft. units were plotted running east-west in the center

of the grid on top of the GPR anomalies (Figure 17). The units were dug in .5 ft. levels, and all closed after two levels. A modern utility trench, designated feature 1, ran across unit 110N/140E (Figure 18). All three units showed evidence of plow scarring, suggesting that artifacts in the area were likely scattered by farming.



Figure 19: Shovel test pits and test units excavated during the 2018 season mapped over a 1977 aerial photo showing the Poor Farm Superintendent's House (USGS 1977).



Figure 20: Students excavating unit 110N/140E, which contains Feature 1 and shows evidence of plow scarring (Ewen 2018).

There were 2286 individual artifacts recovered on the western side of the road during the 2017 season, as summarized in Table 2. The artifacts recovered from the units display a similar distribution across groups as those acquired from shovel tests and surface collection. The 451 artifacts from the summer 2018 season summarized in Table 3 did not display similar distribution patterns to those from the 2017 season.

Western Side Summer 2017 Artifacts		
Group	Count	Percentage
Activities	25	1.1
Architecture	1195	52.3
Bone	3	0.1
Clothing	14	0.6
Kitchen	474	20.8
Miscellaneous	252	11
Personal	9	0.4
Other	314	13.7
Totals:	2286	100

Table 2: Artifact groups, counts, and percentages from the western side of County Home Road during the 2017 excavation season.

Summer 2018 Artifacts		
Group	Count	Percentage
Activities	44	9.8
Architecture	156	34.6
Arms	1	.2
Fauna	1	.2
Kitchen	248	55
Personal	1	.2
Total	451	100

Table 3: Artifact groups, counts, and percentages from the Summer 2018 excavation season.

The general dearth of artifacts from the later season reflects the disturbed context and the results of the map analysis showing that the area of the Summer 2018 excavations likely did not cross the footprints of any buildings shown on any of the historic maps

The majority of the Architecture group artifacts found in the 2017 season were nails, bricks, slate, and window glass. Some fragments of mirror, linoleum, pipe, pieces of semiporcelain, and a metal sink handle all suggest that the bathroom of the Superintendent's House was on the south side of the structure. The pipe at the bottom of STP #11 (Ewen 2017) likely plumbed this bathroom. The architectural remains found during the summer 2018 season were all fragmentary and very similar to the brick, nail, and window glass fragments found during the nearby 2017 season, but did not contain the characteristic bathroom remains.

The vast majority of artifacts in the Kitchen group in both the 2017 and 2018 summer seasons were pieces of curved broken glass, with a wide variety of colors and opacities. Many of these colorful pieces of glass are probably from "Depression glass" pieces that were manufactured cheaply and given away as premiums during the Great Depression (Dumosk 2019). Most of the glass from both seasons was clear, however, and a handful of shards had molded patterns that suggested they were from milk jugs, Pepsi bottles, or mason jars. The 2017 season had a few metal items in the Kitchen group that were from beverages as well: one whole Budweiser beer can and a few fragments of others were recovered. There were also seven bottlecaps, at least one of which was from a Pepsi soda bottle. The greater number and variety of kitchen artifacts present in the 2017 season (see Appendices F an H) suggests the kitchen was likely also on the south side of the Superintendent's house, and the family likely disposed of their household trash nearby, and the artifacts from the 2018 season were likely carried north of the house by subsequent agriculture. The kitchen likely would have shared the pipe seen at the bottom of STP #11 in 2017 with the bathroom.

The Kitchen group from the 2017 season also contained one complete glass medicine bottle and a shard of another. The shard of a small Neutraglass serum bottle probably contained prescription medicine. The only whole glass artifact was a bottle of laxatives (Figure 19), which would have contained 30 Phenolax candy laxative wafers (Funding Universe). These laxatives were common household products in the early 20th century and were probably used by the County Home Superintendent and his family. The personal group also contained medical items: bandages with plastic adhesive strips like the one found in FS#U4B were introduced in 1951 (Johnson and Johnson Consumer Inc. 2017)(Appendix F).



Figure 21: A bottle of Phenolax brand wafer laxatives (Bencini n.d.)

Mean ceramic dating is a technique often used in historical archaeology to date sites using ceramic remains (South 1977). The calculation involves taking the sum of the products of multiplying the number of sherds of each ceramic type present by the mean manufacture date of that type, then dividing it by the overall number of sherds. Mean ceramic dating demonstrates a key difference between the summer 2017 and 2018 seasons. The 38 identifiable ceramic pieces recovered during the 2017 excavation season on the western side of the road described in Table 4 were identified and dating using the Florida Museum of Natural History's online ceramic type collection (Florida Museum of Natural History 2004) and documentation of other similar farmstead sites (Zimler 1987) and have a mean ceramic date of 1917.

Western Side Summer 2017 Ceramics			
Count	Count Date Artifact		
1	1809-Present	Alkali-Glazed Stoneware	
28	1830-Present	Plain Whiteware	
1	1830-Present	Handpainted Whiteware	
7	1840-1930	Ironstone	
1	1860-Present	Fiestaware	

Table 4: Ceramic types and counts from the western side of County Home Road during the 2017 excavation season

Since the Superintendent's House was built in 1917, this date supports the results of the cartographic analysis and field work suggesting that the 2017 excavation uncovered an area just south of the former Superintendent's house. Most ceramics found during the 2018 season, however, were earlier types than those found during the 2017 season. As shown in Table 5, there were more sherds of more types recovered in the relatively less artifact-rich 2018 season, and the majority of those sherds were identified by Kimberly Byrnes as earlier ceramic types.

Summer 2018 Ceramics		
Count	Type	Dates
3	Redware	1600-2000
1	Nottingham Stoneware	1700-1810
1	Salt-Glazed Stoneware	1706-1775
4	Plain Creamware	1762-1820
4	Sponged Pearlware	1770-1830
3	Handpainted Pearlware	1780-1820
15	Shell-edged Pearlware	1780-1830
2	Banded Pearlware	1780-1830
3	Annular Pearlware	1780-1830
59	Plain Pearlware	1780-1830
3	Mocha Pearlware	1795-1890
1	Handpainted Pearlware	1815-1830
61	Plain Whiteware	1830-Present
1	Sponged Whiteware	1830-Present

Table 5: Ceramic types, counts, and dates from the Summer 2018 excavation season.

Even though the most common individual ceramic type was plain whiteware, which has a mean ceramic date of 1924, the overall mean ceramic date of the site was 1850. This is much earlier than the date of the first documented buildings affiliated with the Poor Farm built in the area. The chapel was not built until 1898, and the Superintendent only stayed there intermittently

between 1898 and 1917. The bottom of a bottle found during the summer 2018 season was also identified as having a manufacturing date range of 1780-1820, which also supports evidence of an earlier occupation.

The ceramics found on site were mostly whiteware body sherds overall, but in the 2017 season all the whiteware sherds save one rim came from FS#32B. One whiteware base sherd had the letters "RANT" and a floral motif printed on it in grey, possibly as part of a maker's mark. The only other standout from the 2017 season was a sherd with a delicate hand-painted red and yellow floral motif, which may have been part of a teacup. The 2018 season had more hand-painted sherds in several types.

Several sherds from both seasons showed evidence of burning, so it is likely that the ceramics were discarded, and their users burned their household trash. More evidence of trash burning comes from the Miscellaneous group artifacts from the 2017 season: one artifact is a melted plastic conglomerate with a clear impression of a shoe in it. There was a significant amount of coal and slag found on site, but this was likely used to heat the Superintendent's house (Ewen 2017) and other buildings on the Poor Farm property rather than burn garbage.

The Miscellaneous group in both seasons was mostly comprised of pieces of plastic, most of which could not be positively identified, but there were a few pieces of plastic food packaging with nutrition facts labels, which were not implemented until 1973 (Skrovan 2017), which demonstrate the disturbed context of the site. Part of a Marlboro cigarette pack packaging found on site dated no earlier than 2010 (Rutgers Center for Tobacco Studies 2010), indicating continued activity at the site. The only object with a precise date recovered on the western side of County Home Road was a nickel dated 1988, from the 2018 season, which serves as evidence of the disturbance and continuous use of the site along with several modern pieces of plastic.

The activities group artifacts from the 2017 excavation accounted for only 1.3% of the total artifact count for that year, but proved to be very informative. Toys were well-represented: there were four glass marbles, the remains of two toy vehicles, and a small molded plastic model of a sub-machine gun. They likely belonged to children related to the Poor Farm Superintendent. The same group in 2018 did not contain any toys, suggesting that children or their trash were not as prevalent north of the Superintendent's house.

Eastern Side of County Home Road

Some excavation work during the first season in 2017 took place on the eastern side of County Home Road. After July 13th students that were not occupied excavating the units south of the Savage house were sent across the road with their graduate supervisors to shovel test an area near the community garden (Ewen 2017)(see Figures 1 and 14). They dug approximately 50 shovel tests between July 18th and July 22nd, but notes describing these tests further were unavailable.

The Spring 2018 excavation took place entirely on March 23rd, 2018. A crew of nine archaeology students dug a total of nine shovel test pits along a ridge running to the east and west of a concentrated area of surface finds (Figure 20) to determine the extent of the site. After the removal of surface artifacts, a 5 ft. x 5 ft. test unit was established over the area of concentrated surface finds. The unit was dug to sterile soil 1 ft. below the surface in .5 ft. levels (Byrnes 2018)(Figure 21).



Figure 22: Concentrated area of surface finds at the Dump Site (Byrnes 2018: Figure 4.1).



Figure 23: Sterile subsoil at Level 1 Zone 2 (Byrnes 2018: Figure 3.7).

Students during the Summer 2019 season were supervised by Brandon Eckert and Muriel Grubb. The students dug a total of fifty-three shovel tests in a fenced grassy area on the eastern side of County Home Road that formerly contained the Pitt County Community College greenhouse hoping to find the remains of the first buildings associated with the Pitt County Poor Farm (Ewen 2019). The later brick Pitt County Poor Farm building was located on the north side of this enclosure (Figures 7 and 15), and it was believed that the remains of the first Poor Farm were south of the newer brick building based on survey maps from the Pitt County Register of Deeds (PCRD 1912, 1914, Ewen 2019)(Figures 10 and 22).

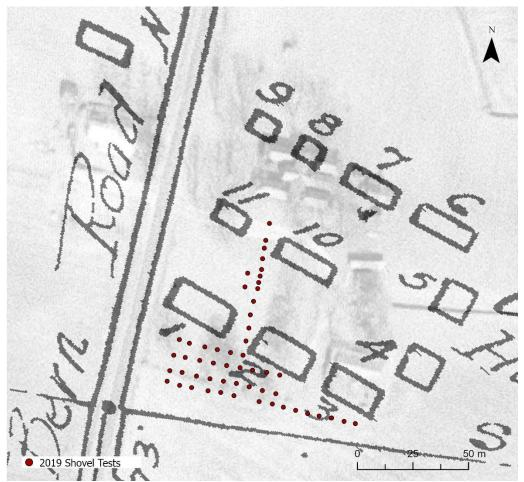


Figure 24: Map showing shovel tests from the 2019 season superimposed over a georeferenced 1914 map (PCRD 1914) superimposed over a 1977 aerial photo (USGS 1977) showing the buildings from the second iteration of the Pitt County Poor

The first row of shovel tests along the southern fence line encountered more complicated stratigraphy than the previous three seasons, which likely reflects the more complex development history of this segment of the county property. Several shovel test pits contained a burned horizon and disturbed soil layers, and the shovel test grid was extended north of the southern fence line to map the extent of these layers. The disturbed layers got thicker as the shovel tests moved northwards toward the former location of the second County Home (Ewen 2019).

Shovel tests 48 and 49 each revealed features, and were selected for expansion into small units, excavated as Features 1 and 2, respectively. Feature 1 contained a collection of bricks

covered in a sandy clay fill that were likely associated with the second Pitt County Home building. Feature 2 contained a small concrete paver less than a foot below the surface that is likely associated with one of the buildings from the greenhouse (see Figure 7).

All three field work sessions on the eastern side of County Home Road found copious quantities of architectural artifacts. The architecture group in all three seasons contained nails, window glass, and linoleum, likely from the second Poor Farm. However, because this area of the property has been redeveloped several times the architectural remains of the County Homes were mixed in with modern architectural remains in the areas tested in 2019. Still, in 2019 nearly half the artifacts in the Architecture group, which comprised of 56% of the overall assemblage as detailed in Table 6, were pieces of brick.

Summer 2019 Artifacts		
Group	Count	Percentage
Activities	7	0.9
Architecture	408	56
Clothing	3	0.4
Kitchen	201	27.6
Miscellaneous	109	15
Personal	1	0.1
Total	729	100

Table 6: Artifact groups, counts, and percentages from the Summer 2019 excavation season.

Brick remains and mortar were found in many shovel tests in 2017 and 2019 and are likely the demolished remains of either the first or second versions of the County Home. The architectural remains from the spring 2018 season, however, are likely exclusive to the second Poor Farm. As shown in Table 7, the architectural items were 40.4% of the overall total in the spring 2018 season, and 39% of all the artifacts collected in this group were linoleum (Byrnes 2018:11).

Spring 2018 Artifacts			
Group	Count	Percentage	
Activities	673	25.1	
Architecture	1083	40.4	
Clothing	11	0.4	
Furniture	1	0	
Kitchen	892	33.3	
Personal	21	0.8	
Totals:	2681	100	

Table 7: Artifact groups, counts, and percentages from the Spring 2018 excavation season (modified from Byrnes 2018:11).

Some of the over one thousand pieces of linoleum matched the pattern of linoleum found near the Superintendent's House in the 2017 season (Figure 23), and it was probably part of a bulk purchase for the construction of the second Poor Farm and associated buildings in 1917 (FE 1917:1). There may have been an effort to redo the floors of the County Home at some point, which may explain the large quantities of linoleum found amongst other garbage without any brick pieces. The remaining 1.4% of architectural finds included faucets and other bathroom fixtures, also similar to finds from the 2017 season.



Figure 25: Linoleum pattern found at the Poor Farm site during the 2017 and Spring 2018 seasons (Bencini n.d.)

Many items from the Kitchen and Activities groups in the spring 2018 season seemed to be associated with cleaning, and these items made up 12% of the total artifact assemblage (Byrnes 2018:11). Among the pieces of Clorox® bottles and Vani-Sol® toilet bowl cleaner there were also a handful of pieces of hardware associated with toilets, further supporting the idea that the copious amounts of linoleum were from a kitchen or bathroom renovation project.

Coal was also found throughout the site in 2019 as it was on the western side of the road in the 2017 season and likely similarly used to heat these buildings. Although present, coal was far less prevalent on the eastern side of the road in the 2017 season (Table 8), which suggests that coal storage and use was likely more concentrated south of the main second Poor Farm building and suggests also that coal burning buildings from the first Poor Farm were likely also in this area.

Eastern Side Summer 2017				
Artifacts				
Group Count Percentage				
Activities	9	1.3		
Architecture	251	35.6		
Clothing	1	0.1		
Kitchen	301	42.7		
Miscellaneous	102	14.5		
Other	41	5.8		
Totals:	705	100		

Table 8: Artifact groups, counts, and percentages from the eastern side of County Home Road during the Summer 2017 excavation season.

The Activities group artifacts from the 2019 season (Table 6) were all distinctively modern pieces of plastic plant tags from the Pitt County Community College greenhouse. There were also many plastic fragments of potted plant tags, flower pots, and landscaping fabric recovered from the later shovel tests during the 2017 season in the Activities group (Table 2) that could have come from the greenhouse, but were likely from the nearby Community Garden.

The medical artifacts recovered on the eastern side of the road were very similar to those found on the western side. In 2017 a clear bottle base featuring an image of a devil (Figure 24) was found and identified as a bottle of Pluto Water, a popular laxative product that began distribution in the 1890s (Digger Oddell Publications 2007).



Figure 26: The bottom of a bottle of Pluto Water, featuring an image of a devil. (Bencini n.d.)

Another fragment of a Neutraglass serum bottle for prescription medicine was also recovered during the 2017 season. Several health and personal grooming items, likely discarded during the kitchen and bathroom remodeling project, were also recovered during the spring 2018 season, including a bottle for a prescription 7-11 dandruff remover, a jar of Vaseline®, a jar of Vick's Vapo-Rub®, a fragment of a cosmetics jar, and a plastic comb.

Kitchen group artifacts excavated during the late 2017 and 2019 season were mostly pieces of broken glass, most of which were clear. Some pieces had decorative elements suggesting that they were part of mason jars or milk bottles, but the group overall did not display the same variety as the assemblages from the western side of County Home Road. This could be

reflective of the relative poverty of this area's residents, who were probably less likely to acquire colorful Depression glass (Dumoski 2019) than their Superintendent. The high number of milk bottles is likely also reflective of the dairy barn near the main Poor Farm building (Figure 25).



Figure 27: Picture of the southern face of the main building from the second Pitt County Poor Farm with outbuildings in the background (Rhodes 2016).

Kitchen artifacts from the spring 2018 season were far less fragmentary than those from other seasons. There were 26 artifacts from liquor, soda, and wine bottles identified, and in the field many of these bottles were found grouped together on the surface (Byrnes 2018:11), which is how the site was initially identified. Several other objects in the Activity group were also identified as the remains of tin cans, likely from canned food. The large number of identifiable

packaged food-related objects reinforces the idea this site was likely a waste disposal area for the second Poor Farm. The dump site is also located behind its associated building, as was the case in the 2017 season (see Figures 12 and 15).

Only 23 pieces of ceramic, all whiteware, were recovered during the 2017 season on the eastern side of the road. They had a mean ceramic date of 1924, which aligns well with the known construction date of the second Poor Farm building despite the small sample size. There were only thirty pieces of ceramic recovered during the Spring 2018 season. Most of the fragments were identified as belonging to plates or teacups, and they were all identified as Ironstone (Florida Museum of Natural History 2004) and yielded a mean ceramic date of 1885. However, these were probably all very late pieces of Ironstone, as this mean ceramic date is at odds with the date ranges of nearly all the bottles and glass bottle fragments recovered, many of which were dateable. "Of the datable artifacts, 8 precise dates could be identified with an average date of 1952. All of the Clorox bottles excavated date to between 1940 and 1960. Most of the other artifact dates fall within similar ranges." (Byrnes 2018: 11). These artifact counts and dates are shown in Table 9. Using a modified version of mean ceramic dating to include these other artifacts yields a mean date of 1946, which is much more in line with the artifacts with precise dates.

Table 9: Artifact counts, dates, and types from the Spring 2018 excavation season.

Count	Date	Artifact		
30	1840-1930	Ironstone		
1	1869-1964	Mason Jar Lid		
1	1889-1950s	Milk Bottle		
2	1892-Present	Light Bulbs		
1	1900-1970s	Vaseline Bottle		
4	1913-1960	Mason Jar		
1	1915-1974	Mason Jar		
1	1920-1960	Pepsi Bottle		
1	1920-Present	Ballcock		
1	1920-Present	Maola Milk Bottle		
1	1923-1933	Mason Jar		
1	1923-1975	Knox Porcelain Electrical Insulator		
2	1923-1982	Clear Hazel-Atlas Glass Co. Bottle		
3	1929-1960	Amber McCormick Extract Bottle		
4	1930-1950	Wine Bottle		
1	1930-1952	Clear Oil City Glass Co. Bottle		
1	1930s-1940s	Dr. Pepper Bottle		
1	1930s-1960s	Dr. Pepper Bottle		
5	1932-1952	Knox Glass Co. Wine Bottle		
2	1932-1952	Clear Wine Bottle		
2	1932-1980	Miller Beer Bottle		
17	1939-1969	Dandruff Medication Bottle		
5	1940-1950	Clorox Bottle		
1	1940-1954	Clorox Bottle		
1	1940-1964	Clear Glass Wine Bottle		
24	1940s-1960s	Clorox Bottle		
1	1940s-1970s	Glass Vicks Vapor Rub Bottle		
1	1946	Pepsi Bottle		
2	1946	4/5 Pint Liquor Bottles		
1	1947	Coca-Cola Bottle		
2	1948	Amber Duraglass Mason Jar		
1	1948	Clear Duraglass Jar		
1	1949	Coca-Cola Bottle		
50	1950-1960	Clorox Bottle		
4	1950s-1960s	Clorox Bottle		
62	1956-1975	Vani-Sol Toilet Bowl Cleaner Bottle		
1	1959	Coca-Cola Bottle		

Only 19 ceramic fragments were recovered during the 2019 season, and only 16 of those were identifiable by type, shown in Table 10. Some of these sherds definitively dated to the 19th century, but as was the case in the Summer 2017 and 2018 seasons, most were plain whiteware.

Summer 2019 Ceramics			
Count	Type	Dates	
1	Redware	1600-2000	
2	Shell-edged Pearlware	1780-1830	
2	Handpainted Whiteware	1830-Present	
11	Plain Whiteware	1830-Present	

Table 10: Ceramic types, counts, and date ranges from the Summer 2019 excavation season.

The mean ceramic date of the sherds recovered in the 2019 season was 1902. Some of the ceramics showed evidence of burning, and the charcoal present in many of the shovel test pits was likely used to burn garbage, as seen in the 2017 assemblage, which suggests that many of these ceramics were discarded.

The Miscellaneous group was only present in the 2017 and 2019 seasons, and mostly comprised of pieces of plastic, which most likely postdate the Poor Farm. A wrapper found in 2019 from a pack of peanut butter cheese crackers could date from no earlier than 1973 (Skrovan 2017), and the three pieces of foam cups found could date no earlier than 1960 (Park 2014). Many of these plastic pieces, if not directly associated with gardening activities, were most likely discarded by people at either the Community Garden or the Pitt County Community College Greenhouse. There were also some unidentifiable metal pieces that could have been from any era from the Poor Farm onwards.

The three Clothing group artifacts from 2019 were also a collection of old and new. All three artifacts were fasteners of some kind. One was a grommet, one was a metal button with an unidentified pattern, and one was a metal branded button from a Belk-owned clothing brand started in 1931 (Belk, Inc. 2020). A single scrap of fabric with holes from a machine-stitched seam was recovered in 2017, but whether it was lost from the Poor Farm or during gardening

activities was indeterminable. The single item in the Personal group was a surface find: a pager, with the battery still inside, that had been lost on site. Many of these items demonstrate the level of disturbance in this area of the site.

The results of all four excavation seasons will be discussed in the next section. The next section will also detail the implications of these results regarding the people and buildings of the Poor Farm, and whether or not they confirmed what was known already from historical documents, maps, and photographs of the Poor Farm while it was active.

CHAPTER 5: DISCUSSION

This chapter will discuss the results from the previous sections and background research, including determinations about what remains from the Poor Farm on county property, and findings about the residents and workers on the Poor Farm.

The Poor Farm Buildings

The only readily visible remains of the Poor Farm on the site today are some of the preserved property line divisions and the Kimball House, an outbuilding from the second Poor Farm (Kammerer 1999) (see Figure 15). The original Poor Farm buildings were likely destroyed and plowed over shortly after the construction of the new County Home in 1917, and the 2019 excavation season found that what little remains of them has likely been scattered by over a century of agriculture and development. The few 19th century sherds found during the 2019 season (Table 10) are the only artifacts found that can confidently be associated with the first Poor Farm. The poverty of the residents of the original Poor Farm as well as the generally dilapidated state of the buildings reported in contemporary sources means that there was probably very little left to find. Although there are no known photographs of the first Poor Farm buildings, they were likely very similar to those in neighboring Craven County: timber frames on brick piers, if they had any foundations at all (Figure 26). Many of the material goods in the buildings were likely provided by the Poor Farm and therefore moved to the new brick building along with the residents before the old buildings were demolished (Brown 1925:11).



Figure 28: Photo of Craven County Home buildings (Brown 1925:42).

The second County Home was also demolished, and its remains were also scattered by subsequent agriculture and used as infill for the building of the Pitt Community College Greenhouse (see Figure 7). Although none of the four excavation seasons directly crossed the footprints of any of the buildings of the second Poor Farm (see Figures 16 and 22), the remains of the demolition were found throughout the area of the 2019 excavations and the later part of the 2017 excavations (see Figure 15). The linoleum and other architectural remains from the Spring 2018 season were most likely waste from a remodeling project conducted while the second Poor Farm was still standing, rather than its demolition, as evidenced by the lack of brick pieces recovered.

Some of the architectural remains from 2019 season were identified as belonging to the Kimball House, and some of the milk bottle fragments could have been related to the dairy barn that used to be behind the main Poor Farm building (see Figure 25), but these were the only two Poor Farm outbuildings positively identified in the artifacts recovered. The 2019 excavations did cross the footprints of several buildings, temporary shelters, and open-air storage areas from the Pitt County Community Greenhouse, however, and the remains of that operation were evident

across the site. The second unit opened in the 2019 season likely contained the remains of a storage shed for the greenhouse operation.

The fate of the chapel on Poor Farm property remains ambiguous. Although it was demolished, the timing of that demolition is still unclear. Based on the analyzed maps the chapel was likely further north and west than the area excavated in the Summer 2018 season (Figures 27 and 28), closer to the cemetery (see Figure 13), and there is one building in the field to the north of the Superintendent's House visible on aerial photos until the mid-1970s when it was presumably demolished. Whether this was a church or an outbuilding, the area it occupied is now underneath the Farmer's Market (see Figure 1).

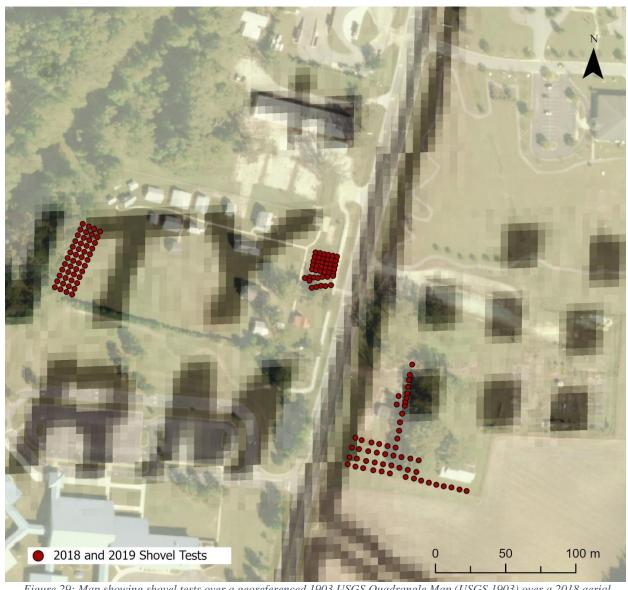


Figure 29: Map showing shovel tests over a georeferenced 1903 USGS Quadrangle Map (USGS 1903) over a 2018 aerial photograph (USDA 2018).



Figure 30: Map showing 1938 highway planning map (USDA 1938) showing the locations of several buildings over a 2018 aerial photograph (USDA 2018).

Another possibility is that the chapel was converted into the Superintendent's house when the new County Home was built, so there are no separate chapel building remains to be found.

The 2017 excavations found that the Superintendent's House was placed slightly south of where the Savage House currently sits on the property of the East Carolina Village and Farm Museum. It is well-preserved, as this area was only lightly disturbed by agricultural and

construction activity before it became a museum. The south side of the house most likely contained the bathroom and the kitchen, based on the fixtures and architectural remains recovered. There was likely a back door off the kitchen that had a walkway and small garden. The house was heated by burning coal, and garbage was likely collected and burned to the south of the building.

Excavations to the north of the Savage House in the summer of 2018, however, uncovered some material remains that dated to an earlier period than the Superintendent's House. Although initially thought to be the remains of the chapel affiliated with the Poor Farm (DiFrischia 2018), the overall mean ceramic date of the site was 1850, which significantly predates the construction of the church. It is possible the chapel was using some hand-me-down ceramics, but the number of varieties of 18th and early 19th century ceramics present is more than a small chapel would likely need or use, even if it was being used secondarily to house the Superintendent. It is more likely that these ceramics are the remains of an early 19th century domestic structure in the area. This structure may have been affiliated with the Poor Farm before the Civil War, or it may have housed a tenant farming family or even a landowning family from before the Poor Farm land was bought.

The Pest Houses and Guard House, the only buildings this project did not investigate, were on land currently occupied by the Wintergreen elementary school and utility tower (see Figure 1). The Guard House was demolished sometime between 1912 and 1914, as shown by the two survey maps in Figures 4 and 5, and the Pest Houses were likely destroyed shortly after their purchase in 1917, as their role was to be fulfilled by the new hospital in the area. Their remains were likely scattered by agriculture across the property.

The People of the Poor Farm

The 2017 season uncovered the new information about the Superintendent of the Poor Farm and his family. The toys and gardening materials suggest that the Superintendent's family could afford to keep an active and pleasant mid-century home with some extra amenities, as evidenced also by the number out outbuildings around his house over the years (see Figures 6 and 15). The personalization of the property was likely a contributing factor in the decision to allow the Superintendent to live in the house on county property after the Poor Farm closed in 1965.

The Spring 2018 season informed impressions of life at the second Poor Farm. The site was likely a dumping ground for garbage generated around or during a remodeling or refurbishing of the kitchen and bathrooms in the main Poor Farm building, and provides a clearer image of what life was like then the other excavation seasons because the site was never plowed. The variety of cans on site suggest that the cook the Poor Farm had on staff by the 1940s had access to a wide variety of canned staples, and bottles suggests that soft drinks were available, at least to the workers on the Poor Farm. The wide variety of cleaning products were probably used by someone in the staff cleaner position rather than the residents. The Vick's Vapo-Rub® and dandruff medication bottle confirm that Poor Farm residents had improved access to outside drug stores and commercial products by the 1940s.

Questions remain about the wine and liquor bottles found on site: it seems unlikely that the Poor Farm was providing its residents with alcohol, although they could have bought it themselves or received it as a gift. It is unlikely in this case, however, that it would have been disposed of with trash from the main kitchen. The alcohol could have been used in the kitchen, as ingredients in dishes, but it is also possible that this site was an area where staff, residents, or

even incarcerated workers went to drink and hide the evidence. There had been a still operation behind the Poor Farm during Prohibition, so it is also possible that the moonshiners still came back to the woods to drink undisturbed or hide the evidence of their habit.

The 2018 summer season discovered a previously unknown antebellum occupation of the site. Although some of the artifacts were similar to the 2017 season and associated with the Superintendent's House, many of the ceramics were much older. They may have belonged to some of the very first inhabitants of the Poor Farm, tenant farmers, or even the Cherry family before they sold the property in 1828. It is unlikely that they belonged to the church, or the Superintendent who occasionally occupied it, as previously thought: the mean ceramic date of the ceramics from the Summer 2018 season was 1850, but the chapel was not built until 1898.

The summer 2019 excavations mostly uncovered artifacts from the second Poor Farm mixed in with artifacts of later site use, most notably the Pitt County Community College Greenhouse. Due to the area's complex development history, most of the remains were architectural, and apart from a few pieces of glass and ceramic there were very few artifacts that could be definitively associated with individual use during the Poor Farm era. Since most of the residents of the second Poor Farm were quite old and not very mobile, and most of the 2019 excavations took place south of the main building, it stands to reason that there would be very few artifacts from residents or staff in the areas further away from the buildings. Nevertheless, the 2019 excavation season did contribute to the overall picture of the site, and the next section will contain the conclusions of this discussion, as well as judgements about areas of this site that may be archaeologically explored in the future.

CHAPTER 6: CONCLUSIONS

By virtue of its direct ties to public legislation and public funding the Pitt County Poor Farm, like many other Poor Farms nationwide, served as a bellwether for many broad social patterns and issues in United States history during and even after its operation. Most of these patterns are apparent in the development and building history of the Poor Farm property, and reflected in the archaeological remains. The building of the second Poor Farm building was part of a nationwide trend of updating these facilities, and its closing was also part of large wave of closings nationwide. Pitt County today remains in lockstep with national trends as it redevelops its Poor Farm land into a park and museum complex. There are many examples nationwide of Poor Farm properties that have been converted into parks and museums (Holloway 2020, Ottawa County Parks and Recreation 2016). Poor farms were not good candidates for redevelopment for other public purposes because they were usually deliberately built on large tracts of land far from civic centers, and for those that were not immediately parceled off into private property, the slow pace of city property development unintentionally left a host of small, ready-made museums surrounded by relatively pristine public park land.

The history of the people of the Poor Farm is harder to interpret, and some of this difficulty is inherent to the population being studied: most of them were poor and had few material possessions to leave to the archaeological record. It was much easier to reconstruct details about the lives of the workers, Poor Farm Superintendents and their families, from these excavations than the residents, despite the residents spending more time there. What was found over four seasons that could be linked to the residents was mostly medical products, which confirms historical notes about the poor health of Poor Farm residents (Brown 1925:20-1).

There are a few areas of the site left for archaeological exploration that might provide more detail about the Poor Farm and its residents. Further exploration of the areas on the property of the Eastern Carolina Village & Farm museum that yielded 19th-century ceramics (see Figure 17) might reveal more about the earlier stages of Poor Farm history, which are not as well-documented. The area containing of the main building of the second Poor Farm, as shown on aerial photos (see Figures 6, 15, 22, 25, and 28), could be excavated for more information about the day-to-day lives of its residents. The Pest Houses (Figures 4 and 5), although not administratively tied to the Poor Farm, might also be worth locating and exploring archaeologically, as they were also related to this period of Poor Farm history. All of these ends would be aided with the application of ground-penetrating radar, and both the museum and the elementary school have large, grassy, open areas that could be surveyed relatively quickly.

The wooded areas around the borders of Poor Farm property contain at least one more dump site (Byrnes 2018:2), and a survey of the area might find more. Since the first dump site excavation yielded lots of information for a very short time investment, and this wooded area is likely to be developed further with the park, these areas would be especially good targets for further student projects.

The wooded cemetery area behind the museum and would also benefit from documentation and further exploration that might better help illuminate its role in Poor Farm history. Documentation of the headstones and grave depressions could help determine basic information about when the cemetery was established, how many people are in the cemetery, whether they are all affiliated with the Poor Farm, the age and gender of the interred. East Carolina University has successfully conducted several other cemetery projects in the last few years (Hand 2019 and Joseph 2020) and this local one would make a fine project. Lastly, the

Kimball House is the only surviving building associated with the Poor Farm, and an exploration and documentation of the interior of this building would yield a great deal of information about the second Poor Farm.

Poor Farms existed well within living memory, yet today they are forgotten to the point that most people are shocked to learn about them. It is important to prevent the historical erasure of poverty and other unpleasant episodes not only because it does a disservice to those who experienced them, but also because the built infrastructure of institutions designed to handle these issues was and is publicly held and will continue to impact the public and landscape for generations to come. Few residents of Pitt County, NC, for example, know that County Home Road is so named because it was the road that led to the County Home. Even fewer probably know why so many of their public services are clustered so far away from any town center. There are thousands of cases like this nationwide, and hopefully more research through projects like this will help build public awareness of local and national history.

REFERENCES

Alfred Benesch and Company

2015 Alice F. Keene District Park Master Plan. Pitt County Community Schools and Recreation, Greenville, NC.

https://www.pittcountync.gov/DocumentCenter/View/856/2015-Alice-F-Keene-District-Park-Master-Plan-PDF Accessed 2 April 2020.

American Association of Homes for the Aged

1962 Directory of Non-Profit Homes for the Aged 1962. American Association of Homes for the Aging, New York, New York.

Belk, Inc.

2020 Red Camel Juniors Clothing. Belk.com, Belk, Inc. and Belk eCommerce LLC. https://www.belk.com/shop-by-brand/belk-exclusives/red-camel/juniors-clothing/. Accessed March 10 2020.

Bencini, Emery

- 2017 Archaeological Investigation of the Pitt County Poor Farm. Master's thesis proposal, Department of Anthropology, East Carolina University, Greenville, NC.
- n.d. Pitt County Poor Farm and Early American Poor Relief. PowerPoint Presentation, East Carolina University, Greenville, NC.
 - Brown, Roy M.
- 1925 Poor Relief in North Carolina: Special Bulletin No. 4. Raleigh, NC: North Carolina State Board of Charities and Public Welfare.

Byrnes, Kimberly

2018 Archaeological Testing of a Historic Dump in Greenville, NC. Report to East Carolina University, Greenville, NC from the Phelps Archaeology Laboratory, Greenville, NC.

Carleton, Will.

Over the Hills to the Poor House. History of 19th Century American Poorhouses. Historical Overview of the American Poorhouse System, http://www.poorhousestory.com/over_the_hill.htm. Accessed 24 November 2019.

The Carolina Home and Farm and Eastern Reflector (CHFER)

- 1914a County Home Disgrace Says Grand Jury Report. The Carolina Home and Farm and Eastern Reflector. 23 January: 2. Greenville, NC.
- 1914b Notice. The Carolina Home and Farm and Eastern Reflector. 23 January: 2. Greenville, NC.
- 1914c No Title. The Carolina Home and Farm and Eastern Reflector. 13 March: 2. Greenville, NC.

- 1914d County Home Lands For Sale. The Carolina Home and Farm and Eastern Reflector. 17 April: 2. Greenville, NC.
- 1914e Old County Home Sold. The Carolina Home and Farm and Eastern Reflector. 8 May, 34(46):1. Greenville, NC.
- 1914f A Palace or Paupers or Hospital for Helpers. The Carolina Home and Farm and Eastern Reflector. 17 July, 34(56):1. Greenville, NC.
- 1914g Party Anxious to Purchase the Land from the County. The Carolina Home and Farm and Eastern Reflector. 17 July, 34(56):1. Greenville, NC.
- 1914h No Title. The Carolina Home and Farm and Eastern Reflector. 17 July, 34(56): 2.
- 1914i No Title. The Carolina Home and Farm and Eastern Reflector. 17 July, 34(56): 2.
- 1914j Pitt County Long in Need of a Hospital. The Carolina Home and Farm and Eastern Reflector. 24 July, 34(57):1. Greenville, NC.
- 1914k Pen Picture of the Meeting Held Saturday. The Carolina Home and Farm and Eastern Reflector. 7 August, 34(59):1. Greenville, NC.
- 1914l Letters from Dr. Moseley and Dr. Hyatt. The Carolina Home and Farm and Eastern Reflector. 7 August, 34(59):2. Greenville, NC.
- 1914m Delays are Dangerous Writes Dr. Whitfield and Urges the Board to Erect Hospital at Greenville Central Location. The Carolina Home and Farm and Eastern Reflector. 7 August, 34(59):2. Greenville, NC.

Clark, Walter (editor)

1901 The State Records of North Carolina. Published Under the Supervision of the Trustees of the Public Libraries, by Order of the General Assembly. Vol. XXIII. Laws 1715-1776. Nash Brothers, Book and Job Printers, Goldsboro, NC.

Cox, B.T.

1914 Letter to the Pitt County Board of Commissioners, 23 July. Reprinted in The Carolina Home and Farm and Eastern Reflector, Microfilm, East Carolina University.

Crannell, Linda

History of 19th Century American Poorhouses. Historical Overview of the American Poorhouse System, http://www.poorhousestory.com/history.htm. Accessed October 23, 2019.

DiFrischai, Maya

The Search For The Church: Defining the Campus of the Pitt County Home. PowerPoint Presentation, East Carolina University, 2018.

Digger Oddell Publications

2007 Pluto Water Bottles. Bottlebooks.com, Digger Oddell Publications. https://www.bottlebooks.com/questions/common/pluto_water_bottles.htm. Accessed 1 March 2020.

Dix, Dorothea Lynde

1848. House of Commons Document, No. 2: Memorial Soliciting a State Hospital for the Protection and Cure of the Insane, Submitted to the General Assembly of North Carolina, November 1848. Seaton Gales, Printer for the State, Raleigh, NC. https://docsouth.unc.edu/nc/dixdl/dixdl.html. Accessed October 23, 2019.

Dumoski, Staci

2019 Depression Glass History and Collecting Tips. Romantichomes.com, Engaged Media LLC. https://www.romantichomes.com/collect/depression-glass-history-collecting-tips/. Accessed 1 April 2020.

Drummond, Alfred

1924 Drummond's Pictorial Atlas of North Carolina. Seoggin Printing Company, Inc., Winston-Salem, North Carolina. https://babel.hathitrust.org/cgi/pt?id=nc01.ark:/13960/t6j11793h&view=1up&seq=72.

Eastern Carolina Village and Farm Museum (ECVFM)

2019a Our Buildings. Eastern Carolina Village & Farm Museum, Greenville, North Carolina. http://www.easterncarolinavillage.org/buildings. Accessed 19 March 2020

2019b Our History. Eastern Carolina Village & Farm Museum, Greenville, North Carolina. http://www.easterncarolinavillage.org/history. Accessed 19 March 2020

East Carolina University (ECU) and ECVFM

- 2019 Summer Ventures Archaeology Class Procedures Manual. Manuscript, East Carolina University, Greenville, NC.
- 2018 Summer Ventures Archaeology Class Procedures Manual. Manuscript, East Carolina University, Greenville, NC.

Elks, Alice Mills, and William B. Kittrell

n.d. History. Black Jack Original Free Will Baptist Church, Black Jack Original Free Will Baptist Church, Greenville, NC. https://www.blackjackchurch.org/history/. Accessed 23 November 2019.

Escott, Paul D.

1984 Unwilling Hercules: North Carolina in the Confederacy. In The North Carolina Experience: An Interpretive & Documentary History, Lindley S. Butler and Alan D. Watson, editors, pp. 265-284. University of North Carolina Press, Chapel Hill, NC.

Ewen, Charles

- 2017 Archaeological Field Notes, Summer Ventures 2017 Poor Farm Excavations, July 5-19, 2017. Manuscript, East Carolina University, Greenville, NC.
- 2018a Archaeological Field Notes, Dump Site Excavations, March 23, 2018. Manuscript, East Carolina University, Greenville, NC.
- 2018b Archaeological Field Notes, Summer Ventures 2018 Poor Farm Excavations, July 5-12, 2018. Manuscript, East Carolina University, Greenville, NC.
- 2019 Archaeological Field Notes, Summer Ventures 2019 Poor Farm Excavations, July 2-11, 2019. Manuscript, East Carolina University, Greenville, NC.

Farmville Enterprise (FE)

- 1914 Site Bought for County Home. Farmville Enterprise. 12 March, 4(42): 1. Farmville, NC.
- 1917 Grand Jury Report for January. Farmville Enterprise. 2 February, 7(36):1. Farmville, NC.
- 1923 Grand Jury Report Commends Judge Horton. Farmville Enterprise. 2 November, 14(26):1. Farmville, NC.
- 1930 Form County Tax Relief Association in Pitt. Farmville Enterprise. 4 June, 21(4):1. Farmville, NC.
- 1931a Report of Pitt County Grand Jury. Farmville Enterprise. 24 April, 21(50): 1. Farmville, NC.
- 1931b Clayton Joyner Buried Tuesday. Farmville Enterprise. 12 June: 3. Farmville, NC.
- 1931c Don't Be Misled By A False Moses. Farmville Enterprise. 19 October: 2. Farmville, NC.
- 1931d Hooker Files Restraining Order. Farmville Enterprise. 19 October: 2. Farmville, NC.
- 1933a Provide Home for Officers. Farmville Enterprise. 6 January, 23(35):1. Farmville, NC.
- 1933b Pitt Co. Budget is Sharply Cut. Farmville Enterprise. 21 July, 24(11):1. Farmville, NC.
- 1933c County Home is Beautified. Farmville Enterprise. 6 October, 24(22):1. Farmville, NC.
- 1934a Pitt County Expenditures Much Less During 1933. Farmville Enterprise. 5 January, 24(35):1. Farmville, NC.
- 1934b Negroes Receive Sentences for Having Illegal Possession of Liquor Here. Farmville Enterprise. 1 February: 3. Farmville, NC.

- 1934c Uncle Watt Proposes Easter Feast for Inmates County Home. Farmville Enterprise. 23 March: 2. Farmville, NC.
- 1934d No Title. Farmville Enterprise. 13 April: 3. Farmville, NC.
- 1934e County Finances in Fine Shape. Farmville Enterprise. 27 April, 24(51):1. Farmville, NC.
- 1934f New County Officers Sworn Into Service. Farmville Enterprise. 7 December, 25(31): 1. Farmville, NC.
- 1937a Focus Week. Farmville Enterprise. 21 May: 3. Farmville, NC.
- 1937b Pitt County Health Department Gives Its Monthly Report. Farmville Enterprise. 18 June, 26(39): 1. Farmville, NC.
- 1937c Spending Increased in Budget for Pitt. Farmville Enterprise. 5 August, 27(4): 1. Farmville, NC.
- 1937d County Saves by ABC Profit. Farmville Enterprise. 17 September, 28:18: 1. Farmville, NC.
- 1938a Pitt Grand Jury Report Submitted. Farmville Enterprise. 25 March, 28(45): 1. Farmville, NC.
- 1938b Whitehurst and Harris Accused of Bribery in Separate Indictments. Farmville Enterprise. 25 March, 28(45): 1. Farmville, NC.
- 1938c Pitt Sets Up 73-Cent Levy for New Year. Farmville Enterprise. 22 July, 29(10): 1. Farmville, NC.
- 1939a Pitt Auditor Reveals 1938 Budget Facts. Farmville Enterprise. 4 August, 30(13): 1. Farmville, NC.
- 1939b Farm Folk Told to Improve Their Families' Diet. Farmville Enterprise. 4 August, 30(13): 1. Farmville, NC.
- 1940 Pitt Retains 70-Cent Levy for 1940-1941. Farmville Enterprise. 19 July, 31(9): 1. Farmville, NC.

Florida Museum of Natural History

2004 Historical Archaeology Digital Type Collection. Historical Archaeology at the Florida Museum of Natural History, University of Florida, Gainesville. https://www.floridamuseum.ufl.edu/typeceramics/types/. Accessed 8 January 2020.

The Free Will Baptist

1896 Once Wealthy But Died in the Poor House. The Free Will Baptist. 27 May: 3.

Funding Universe

N.d. The Upjohn Company History. Fundinguniverse.com, Funding Universe. http://www.fundinguniverse.com/company-histories/the-upjohn-company-history/. Accessed 1 March 2020.

General Assembly of the State of North Carolina (GASNC)

- 1827 Acts Passed by the General Assembly of the State of North Carolina at its Session, Commencing on the 25th of December 1826. Lawrence & Lemay Printers to the State, Raleigh, NC.
- Acts Passed by the General Assembly of the State of North Carolina at the Session of 1827-28. Lawrence & Lemay Printers to the State, Raleigh, NC.

Greenville Index

1894 The Reason Why. Greenville Index. 14 September: 2. Greenville, NC

Greenville News

- 1917a Judge Calvert a Dispatcher of Business. Greenville News 14 November: 1. Greenville, NC.
- 1917b All Time Auditor. Greenville News 17 November: 2. Greenville, NC.
- 1918a Atlantic Coast Realty Company: Advertisement. Greenville News 11 January: 3. Greenville, NC.
- 1918b Another Chance to Purchase Land. Greenville News 12 January: 4. Greenville, NC.
- 1918c County Home Site Sold on Thursday. Greenville News 15 January: 4. Greenville, NC.
- 1918d Forged Ahead. Greenville News 15 January: 4. Greenville, NC.
- 1918e Grand Jury Made Its Report to Superior Court This A.M.. Greenville News 23 January: 1. Greenville, NC.
- 1918f Supt. Corbett Tells The Daily News What The County Is Doing . Greenville News 30 January: 1. Greenville, NC.
- 1918g No Title. Greenville News 8 February: 6. Greenville, NC.
- 1918h More Citizens Give Views for Planting of More Food Crops. Greenville News 14 February: 1. Greenville, NC.
- 1918i Mules for Sale. Greenville News 19 April: 4. Greenville, NC.

- 1918j "County Schools Should Be Given Attention"—Grand Jury. Greenville News 24 April: 1. Greenville, NC.
- 1918k J.L. Wooten Made Pitt Co. Auditor. Greenville News 27 April: 1. Greenville, NC.
- 19181 Tribute to Mrs. Alice Monteiro Blow, of Greenville. Greenville News 31 July: 3. Greenville, NC.
- 1918m Pitt County Grand Jury Report Submitted for Present Term. Greenville News 28 August: 1. Greenville, NC.
- 1919a Supt. County Home Makes Record in Raising Hogs. Greenville News 14 February: 1. Greenville, NC.
- 1919b Grand Jury's Report for the Present Term Superior Court. Greenville News 24 April: 1. Greenville, NC.
- 1919c Lost. Greenville News 26 April: 6. Greenville, NC.
- 1919d Three Young Men Make Their Escape from County Home. Greenville News 29 April: 1. Greenville, NC.
- 1919e A Dangerous Precedent. Greenville News 30 April: 2. Greenville, NC.
- 1919f Lost. Greenville News 11 August: 4. Greenville, NC.
- 1919g \$25.00 Reward. Greenville News 13 August: 2. Greenville, NC.
- 1919h Buried at County Home. Greenville News 19 August: 6. Greenville, NC.
- 1919i Interesting Data Gleaned from Henry T. King's Sketches of Pitt County Relating to It's Early History. Greenville News 28 August: 29. Greenville, NC.
- 1919j Grand Jury Recommends Two Deep Wells for Greenville in Report to This Term Court. Greenville News 30 August: 1. Greenville, NC.
- 1919k Two More Stills Captured by the Officers Today. Greenville News 8 November: 1. Greenville, NC.
- 19191 Grand Jury's Report. Greenville News 17 November: 2. Greenville, NC.
- 1920a Grand Jury Report for the January Term Superior Court. Greenville News 23 January: 5. Greenville, NC.
- 1920b Dipping Now Progressing in the County. Greenville News 5 April: 1. Greenville, NC.

- 1920c Consolidation of School Districts by Pitt County is Endorsed by Grand Jury. Greenville News 23 April: 1. Greenville, NC.
- 1920d Judge Wooten Registers for Next Judge. Greenville News 23 April: 1. Greenville, NC.
- 1920e Grand Jury Recommends Sanitary Condition of Cafés and Barbecue Stands Be Looked Into By Officials. Greenville News 2 September: 1. Greenville, NC.
- 1920f County Welfare Held Important Meeting in City on Yesterday. Greenville News 9 September: 1. Greenville, NC.
- 1920g Good Use for Discarded Magazines and Papers. Greenville News 11 October: 4. Greenville, NC.
- 1921a M'Cullum is Given 4 Months on Roads. Greenville News 13 December: 1. Greenville, NC.
- 1921b Junior Red Cross Play Santa Claus. Greenville News 22 December: 1. Greenville, NC.

Hand, Bill

2019 Archaeological dig at Greenwood Cemetery reveals surprises. New Bern Sun Journal 17 March: 1. New Bern, NC. https://www.newbernsj.com/news/20190317/archeological-dig-at-greenwood-cemetery-reveals-surprises. Accessed 30 April 2020.

Hansan, J.E.

2011. Poor relief in early America. https://socialwelfare.library.vcu.edu/programs/poor-relief-early-amer/. Accessed October 23, 2019.

Holloway, Karel

2020 Kaufman County's 'Poor Farm' Being Restored And Turned Into Historical Park. Dallas News. https://www.dallasnews.com/news/2019/10/03/kaufman-countys-poor-farm-restored-turned-historical-park/. Accessed 30 April 2020.

Huey, Paul R.

2001. The Almshouse in Dutch and English Colonial North America and its Precedent in the Old World: Historical and Archaeological Evidence, International Journal of Historical Archaeology 5(2):123-154.

Johnson and Johnson Consumer Inc.

2017 BAND-AID® Brand's History of Innovation. Band-aid.com, Johnson and Johnson Consumer Inc. https://www.band-aid.com/brand-heritage/history-info>. Accessed 2 March 2020.

Joseph, Amber

2020 ECU students research lost African American cemetery in Ayden. WNCT9. 4 March: 1. Ayden, NC. https://www.wnct.com/top-stories/ecu-students-research-lost-african-american-cemetery-in-ayden/. Accessed 30 April 2020.

Kammerer, Roger

1999 Old County Home. Greenville Times, February 24-March 9: 7-8.

King, Henry T.

1911 Sketches of Pitt County: A Brief History of the County 1704-1910, Illustrations and Maps. Edwards & Broughton Printing Company, Printers and Binders, Raleigh, North Carolina.

https://babel.hathitrust.org/cgi/pt?id=uc2.ark:/13960/t81j9br7m&view=1up&seq=116. Accessed October 23, 2019.

King's Weekly (KW)

1894a County Commissioners. King's Weekly 8 Feb: 3. Greenville, NC.

1894b Often. King's Weekly 8 February: 3. Greenville, NC.

1894c Commissioners Meeting. King's Weekly 11 October: 6. Greenville, NC.

1894d Commissioners. King's Weekly 8 November: 6. Greenville, NC.

1895a No Title. King's Weekly 17 April: 1. Greenville, NC.

1895b County Commissioners. King's Weekly 5 June: 4. Greenville, NC.

1895c County Commissioners. King's Weekly 7 August: 4. Greenville, NC.

1895d County Commissioners. King's Weekly 11 September: 6. Greenville, NC.

1895e In New Hands. King's Weekly 11 December: 4. Greenville, NC.

1896a Commissioners Proceedings. King's Weekly 8 January: 4. Greenville, NC.

1896b Commissioners' Meeting. King's Weekly 5 March: 4. Greenville, NC.

1896c A Wonderful Arrest. King's Weekly 26 March: 4. Greenville, NC.

1896d No Title. King's Weekly 16 July: 2. Greenville, NC.

1896e Those Juries. King's Weekly 6 August: 2. Greenville, NC.

1897a Growing Worse. King's Weekly 23 July: 2. Greenville, NC.

1897b From Bad to Worse. King's Weekly 23 July: 2. Greenville, NC.

- 1898a Superior Court. King's Weekly 15 April: 3. Greenville, NC.
- 1898b No Title. King's Weekly 29 April: 4. Greenville, NC.
- 1898c Attacked on Road. King's Weekly 13 September: 2. Greenville, NC.
- 1898d Lynch Them. King's Weekly 7 October: 2. Greenville, NC.
- 1898e No He Can't. King's Weekly 7 October: 2. Greenville, NC.
- 1898f 117 Years Old. King's Weekly 7 October: 4. Greenville, NC.
- 1898g Greenville As It Is. King's Weekly 11 October: 1. Greenville, NC.
- 1898h Fusion Lies Nailed. King's Weekly 14 October: 1. Greenville, NC.
- 1898i Social Equality Coming. King's Weekly 21 October: 2. Greenville, NC.
- 1898j Few Paupers in Japan. King's Weekly 22 November: 2. Greenville, NC.
- 1898k Dinner for Paupers. King's Weekly 25 November: 4. Greenville, NC.
- 18981 New Officers. King's Weekly 9 December: 4. Greenville, NC.
- 1898m Pitt in Wake. King's Weekly 16 December: 3. Greenville, NC.
- 1898n Business is Business. King's Weekly 30 December: 2. Greenville, NC.
- 1899a With Our Solons. King's Weekly 10 January: 1. Greenville, NC.
- 1899b No Title. King's Weekly 7 March: 2. Greenville, NC.
- 1899c "Jack Leg" Law. King's Weekly 14 March: 1. Greenville, NC.
- 1899d No Title. King's Weekly 14 March: 4. Greenville, NC.
- 1899e Vile Maliciousness. King's Weekly 23 May: 1. Greenville, NC.
- 1899f The Social Side. King's Weekly 5 December: 3. Greenville, NC.
- 1900a The Poor Man's Club. King's Weekly 30 January: 3. Greenville, NC.
- 1900b Russians Testing Antidote for Hunger. King's Weekly 21 January: 2. Greenville, NC.
- 1902a County Commissioners. King's Weekly 11 January: 1. Greenville, NC.

- 1902b Ghastly Finds. King's Weekly 31 May: 4. Greenville, NC.
- 1902c County Matter. King's Weekly 10 June: 4. Greenville, NC.
- 1902d Pitt County in Debt. King's Weekly 26 June: 2. Greenville, NC.
- 1902e No Title. King's Weekly 26 June: 2. Greenville, NC.
- 1902f Ex-Gov Jarvis and the Public Schools. King's Weekly 12 July: 4. Greenville, NC.
- 1902g No Title. King's Weekly 30 August: 8. Greenville, NC.
- 1902h No Title. King's Weekly 16 October: 4. Greenville, NC.
- 1902i No Title. King's Weekly 21 October: 5. Greenville, NC.
- 1902n Great Collard. King's Weekly 4 December: 3. Greenville, NC.

Klebaner, Benjamin Joseph

1954 Some Aspects of North Carolina Public Poor Relief, 1700-1860. The North Carolina Historical Review 31(4):479-492.

Lewis, Joanna Miller

2006 Court of Pleas and Quarter Sessions. Encyclopedia of North Carolina, William S. Powell editor, University of North Carolina Press, Chapel Hill, NC. https://www.ncpedia.org/court-pleas-and-quarter-sessions. Accessed 23 November 2019.

McCulloch, Margaret Callendar

1936 Founding the North Carolina Hospital for the Insane. North Carolina Historical Review 13(3): 185-201.

McMahon, Tim

2019 Confederate Inflation During the Civil War. Inflationdata.com, https://inflationdata.com/articles/confederate-inflation/. Accessed 23 November 2019.

Miller, Ernest H.

1927 Greenville, N.C. City Directory. Miller Press, Asheville, NC. https://archive.org/details/greenvillenccity02mill/page/182.

NC Roots

2003 Greenville Districts in 1850. http://www.ncroots.com/pitt/1850census.htm. Accessed October 23, 2019.

North Carolina Board of Public Charities (NCBPC)

- First Annual Report of the Board of Public Charities of North Carolina. February, 1870. http://docsouth.unc.edu/nc/char1870/char1870.html. Accessed October 23, 2019.
- Annual Report of the Board of Public Charities of North Carolina, 1906. https://archive.org/stream/annualreportofbo1906nort/annualreportofbo1906nort_djvu.txt. Accessed October 23, 2019.
- 1906 Annual Report of the Board of Public Charities of North Carolina, 1906. https://archive.org/stream/annualreportofbo1906nort/annualreportofbo1906nort_djvu.txt. Accessed October 23, 2019.
- Annual Report of the Board of Public Charities of North Carolina, 1908. http://docsouth.unc.edu/nc/charities1908/charities1908.html. Accessed October 23, 2019.
- Annual Report of the Board of Public Charities of North Carolina, 1910. http://docsouth.unc.edu/nc/charities1910/charities1910.html. Accessed October 23, 2019.
- Biennial Report of the North Carolina State Board of Charities and Public Welfare, 1920-1922. https://docsouth.unc.edu/nc/charities1922/charities1922.html#p54. Accessed October 23, 2019.

Nudd, Jean

2015 Using Revolutionary War Pension Files to Find Family Information. Prologue 47(2). https://www.archives.gov/publications/prologue/2015/summer/rev-war-pensions.html#nt5.

Ottawa County Parks & Recreation

2016 Poor Farm Sesquicentennial Celebration - Ottawa County, Michigan. Miottawa.Org. http://www.miottawa.org/Parks/poor_farm.htm. Accessed 30 April 2020.

Park, Michael Y.

2014 A Brief History of the Disposable Coffee Cup. Bonappetit.com, Condé Nast. https://www.bonappetit.com/entertaining-style/trends-news/article/disposable-coffee-cup-history. Accessed 18 March 2020.

Pitt County Board of Commissioners (PCBC)

1871 Minutes Book #1. Pitt County Board of Commissioners, Greenville, NC.

Pitt County Genealogical Quarterly (PCGQ)

1995a Articles of Interest. Pitt County Genealogical Quarterly 2(1):1-4

1995b Abstracts of Supreme Court Cases. Pitt County Genealogical Quarterly 2(2):4-6.

1995c Selected Obituaries. Pitt County Genealogical Quarterly 2(3):13-16

- 1995d Narrow Escape, Young Lady Caught in Buggy Wheel. Pitt County Genealogical Quarterly 2(4):8
- 1995e 117 Years Old. Pitt County Genealogical Quarterly 2(4):18
- 1996 Down the Plank Road. Pitt County Genealogical Quarterly 3(2):1-5
- 1997a Oldest Man in the County. Pitt County Genealogical Quarterly 4(1): 6
- 1997b Pitt County Wills. Pitt County Genealogical Quarterly 4(4):1-6.
- 1997c Johnson Family Letters. Pitt County Genealogical Quarterly 4(4): 15-19.
- 2000 Rev. War Pension, Henry Tyson. Pitt County Genealogical Quarterly 7(1): 3-7
- 2002a General Assembly Records. Pitt County Genealogical Quarterly 9(3):16-21
- 2002b General Assembly Records. Pitt County Genealogical Quarterly 9(4):12-17
- 2003a How Pitt County Went to War. Pitt County Genealogical Quarterly 10(3):10-13
- 2003b Army Correspondence. Pitt County Genealogical Quarterly 10(3):16
- 2005 Pitt County Bastardy Bonds & Records, 1870s- 1900. Pitt County Genealogical Quarterly 12(3):13-15
- 2007a Pitt County Court Minutes, 1860. Pitt County Genealogical Quarterly 14(4): 3-12
- 2007b Dr. Charles J. O'Hagan Doctors Debt, 1860. Pitt County Genealogical Quarterly 14(4): 18
- 2008a Pitt County Court Minutes, 1860. Pitt County Genealogical Quarterly 15(2): 11-16
- 2009a Gold Ring of J.W. Smith, 1895. Pitt County Genealogical Quarterly 16(1): 25
- 2009b Pitt County Court Minutes, 1861. Pitt County Genealogical Quarterly 16(2): 10-15
- 2009c Pitt County Court Minutes, 1861. Pitt County Genealogical Quarterly 16(4): 15-21
- 2010a Pitt County Poor House, 1859-1860. Pitt County Genealogical Quarterly 17(1):13
- 2010b Pitt County Court Minutes, 1862. Pitt County Genealogical Quarterly 17(4): 18-22
- 2011a Pitt County Court Minutes, 1862. Pitt County Genealogical Quarterly 18(1):8-12
- 2011b Pitt County Court Minutes, 1862-1863. Pitt County Genealogical Quarterly 18(3):8-12

- 2011c Pitt County Court Minutes, 1863. Pitt County Genealogical Quarterly 18(4):14-19
- 2012a Britain Jones, Rev. War Pension. Pitt County Genealogical Quarterly 19(2): 1-4
- 2012b Pitt County Court Minutes, 1863. Pitt County Genealogical Quarterly 19(2):13-17
- 2012c Pitt County Court Minutes, 1864. Pitt County Genealogical Quarterly 19(4): 16-18
- 2013a Obituary of John David Cox (1859-1930). Pitt County Genealogical Quarterly 20(1): 32
- 2013b Thomas Love, Rev. War Soldier. Pitt County Genealogical Quarterly 20(2): 1-3
- 2013c Pitt County Court Minutes, 1864. Pitt County Genealogical Quarterly 20(2): 11-7
- 2013d Hugh Pugh Jerrald, Revolutionary War Pension. Pitt County Genealogical Quarterly 20(3):1
- 2013e Old Hangings in Pitt County. Pitt County Genealogical Quarterly 20(3): 12
- 2013f Pitt County Court Minutes, 1864. Pitt County Genealogical Quarterly 20(3): 14-18
- 2013g Frank Mills Assault, 1900. Pitt County Genealogical Quarterly 20(4): 20

Pitt County Registrar of Deeds (PCRD)

- 1828 Book DD EE. Pitt County, North Carolina Register of Deeds, Greenville, NC.
- 1912 Map Book 1. Pitt County, North Carolina Register of Deeds, Greenville, NC.
- 1914 Map Book 1. Pitt County, North Carolina Register of Deeds, Greenville, NC.

Rattini, Kristin Baird

The American South's Deadly Diet. Discovermagazine.com, Kalmbach Media Inc. https://www.discovermagazine.com/health/the-american-souths-deadly-diet. Accessed 20 March 2020.

Ready, Milton

2005 The Tar Heel State: A History of North Carolina. University of South Carolina Press, Columbia, SC.

Rhodes, James

2016 People's Choice: Great Place of Healthy Living. PowerPoint Presentation, Pitt County Planning Department, 2016.

Rutgers Center for Tobacco Studies

2010 Surveillance Update-September 2010. Trinketsandtrash.org, Trinkets and Trash. https://www.trinketsandtrash.org/surveillance_docs/TrinketsSurveillanceUpdate-SeptemberFinal_000.pdf>. Accessed 10 March 2020.

Silver, Bess Hinton

1935 Modern Step. Farmville Enterprise. 22 February, 24(42): 1. Farmville, NC.

Skrovan, Sandy

The Origins and Evolution of Nutrition Facts Labelling. Fooddive.com, Industry Dive Inc. https://www.fooddive.com/news/the-origins-and-evolution-of-nutrition-facts-labeling/507016/. Accessed 10 March 2020.

South, Stanley A.

2002 Archaeological Pathways to Historical Site Development. Boston: Springer.

1977 Method and Theory in Historical Archaeology. New York: Academic Press.

Stancil, Carla

2014 County Poor Farms: A Different Sort of Social Security in North Carolina. Diggin' For Clues, < http://www.digginforclues.com/2014/01/county-poor-farms-different-sort-of.html>. Accessed October 23, 2019.

Steen, Carl

2011 Alkaline Glazed Stoneware Origins. South Carolina Antiquities 43: 21-31.

United States Air Force (USAF)

1961a Aerial Photo of Pitt County, NC, 1961 October series. U.S. Geological Survey, Washington, D.C.

1964 Aerial Photo of Pitt County, NC, 1964 series. U.S. Geological Survey, Washington, D.C.

United States Department of Agriculture (USDA)

1938 North Carolina (10E), Federal Aid Highway System Progress Map Series. U.S. Department of Agriculture, Washington, D.C.

1977 Aerial Photo of Pitt County, NC, 1977 Series. Pitt County Planning Department, Greenville, NC.

2018 NAIP Digital Georectified Image of Greenville SE. USDA Aerial Photography Field Office, Salt Lake City, Utah.

United States Army Corps of Engineers (USACE)

1950 Army Map Service Aerial Photo of Pitt County, NC, 1950 series. U.S. Geological Survey, Washington, D.C.

United States Geological Survey (USGS)

- 1903 Winterville, North Carolina, Quadrangle Map, 25 minute series. U.S. Geological Survey, Washington, D.C.
- 1957 Aerial Photo of Pitt County, NC, 1957 series. U.S. Geological Survey, Washington, D.C.
- 1961 Single Frame Aerial Photograph of Pitt County, NC, 1961 series. USGS Earth Resources and Observations Science Center (EROS), Sioux Falls, South Dakota.
- 1974 Aerial Photo of Pitt County, NC, 1974 series. U.S. Geological Survey, Washington, D.C.
- 1977 Aerial Photo of Pitt County, NC, 1977 series. U.S. Geological Survey, Washington, D.C.
- 2010 High Resolution Orthoimagery Remote Sensing Image of Pitt County, NC, 2010 series. USGS Earth Resources and Observations Science Center (EROS), Sioux Falls, South Dakota.

Weber, Max

1959 The Protestant Ethic and the Spirit of Capitalism. Charles Scribner's Sons, New York, NY.

Zimler, Dana L.

1987 A Socioeconomic Indexing of 19th Century Illinois Farmsteads. Manuscript on file. Department of Anthropology. University of Illinois. Urbana, Illinois.

APPENDIX A: FS CATALOG SHEET

ECU Archaeology Laboratory Field Specimen Catalog

	•	
Site Name	Site Supervisor	
Site i value	Dite Duper visor	

FS#	Unit	Provenience	Excavator	Date	# Bags	Status
	+					

APPENDIX B: PHOTO LOG SHEET

ECU Archaeology Laboratory Photo Log

Site Nam	e				
Camera T	Photographer				
Photo #	Photographer	Date	Direction	Description	
					,

APPENDIX C: LEVEL SHEET

ECU Archaeology Laboratory Level Data Form

Date:	Site Name/	Number:			
Unit Number:	Uni	t Dimensions:	Zone	CTR	
Elevations:NE	NW	SE	SW	CTR	
Recorder:		Excavatiors	<u>.</u>		
EXCAVATION TE	ECHNIQUE:				
DESCRIPTION – I	REMARKS:				
FS CATALOG NU	MBERS (artifact	s, flotation, etc.)			
FS:CONTEN	TTS				
FS:CONTEN	TTS				
FS:CONTEN	TS				
FS:CONTEN					
PHOTOS Color sli	ide		Digital		

Plan map on back

APPENDIX D: FEATURE DATA SHEET

ECU Archaeology Laboratory Feature Data Form

Date:Site Na			
Feature Number:	Unit Dimensions: Length_	Width	
Elevations: TopBas			
Recorder:	Excavatior(s):		
EXCAVATION TECHNIQUE:			
DESCRIPTION – REMARKS:			
FS CATALOG NUMBERS (fiel FS:CONTENTS			
FS:CONTENTS			
FS: CONTENTS			
FS:CONTENTS			
PHOTOS Color slide	digital		

Plan map on back

APPENDIX E: ARTIFACT CATALOG SHEET

FS#	Count	Group	Class	Material	Type	Variety	Color	Element	Decoration	Weight	Dimensions	Remarks
\Box												
\vdash												
\vdash										_		
$\vdash \vdash$												
\vdash										_		
$\vdash \vdash$												
\Box												
П												
$\sqcup \sqcup$												
\vdash												
$\vdash \vdash$												
\vdash										_		
\vdash												
\vdash												
\vdash												
\vdash												
\Box												
\sqcup												
$\vdash \vdash$												
\vdash												
$\vdash\vdash\vdash$												
$\vdash\vdash$												
$\vdash\vdash$												
$\vdash \vdash$												



FS#	Count	Group	Class	Material	Type	Variety	Color	Element	Decoration	Weight (g) Dimension	Remarks	Bag Date
	1	1 Arch	Frag	Ceramic	Brick		Yellow			5.6		7/6/2017
	1	2 Arch	Frag	Cement/R	lock					7.2		7/6/2017
	1	2		Rock						9.8	Shiny grey	7/6/2017
	1	4		Rock			Black			30.9	Slatey	7/6/2017
	1	1		Rock			Green-Gre	ey		10.1	Slatey	7/6/2017
	1	16 Arch?		Rock						80.3	Granite	7/6/2017
	1	3		Slag						5		7/6/2017
											Wide range of colors and	10 10 10 10 10 10 10 10 10 10 10 10 10 10 10 10
	2	15 Arch	Frag	Ceramic	Brick					34.2	textures	7/6/2017
	2	1 Misc	Frag	Iron	Flat					110.4		7/6/2017
	2	1 Kitc	Frag	Glass	Curved	Bottle?	Clear	Rim	Molded	2.9		7/6/2017
	2	2		Rock						53	Granite	7/6/2017
	2	1		Rock						0.6	Grey and white	7/6/2017
	2	5		Slag						11.8		7/6/2017
	2	1		Nutshell						0.4	DISCARDED	7/6/2017
	2	1		Bee Burro	w					.1>x	DISCARDED	7/6/2017
	3	3 Arch	Frag	Ceramic	Brick					11.6		7/6/2017
	3	1		Rock						7.8	Grey	7/6/2017
	3	2		Slag						2.9		7/6/2017
	4	3 Arch	Frag	Ceramic	Brick					17		7/6/2017
	4	1 Arch	Frag	Iron	Nail					3.4		7/6/2017
	4	1 Kitc	Frag	Ceramic	Creamwai	re	White/Blu	ut Rim		3	Ewen wants examined	7/6/2017
	4	18		Slag						58.1		7/6/2017
	5	2 Arch	Frag	Ceramic	Brick					0.4		7/6/2017
	5	6 Arch	Frag	Iron	Nail					19		7/6/2017
	5	1 Arch	Frag	Glass	Flat	Window				1.8		7/6/2017
	5	25 Arch?	Frag	Brick/Mor	tar		White/red	d/rust		55.4	?	7/6/2017
	5	3 Kitc	Frag	Glass	Curved		Clear			8.6		7/6/2017
	5	3		Rock						73.5	Granite	7/6/2017
	5	24		Slag						175.5		7/6/2017
	6	1 Arch	Frag	Ceramic	Brick					3.2		7/6/2017
	6	1 Arch	Frag	Mortar	White					2.2		7/6/2017
	6	1 Arch	Frag	Iron	Pipe					20.1		7/6/2017
	6	1 Misc	Frag	Iron	UID					247.4	Large tool? Plow nib?	7/6/2017
	6	20 Misc	Frag	Iron						17.9		7/6/2017
	6	1 Kitc	Frag	Glass	Curved		Clear	Rim	Molded	12		7/6/2017
	6	3		Coal						218.8		7/6/2017
	6	1		Slag						3.2		7/6/2017
	7	1 Arch	Frag	Ceramic	Brick					5.8		7/7/2017
	7	1 Kitc	Frag	Glass	Curved		Clear			3.4		7/7/2017
	7	1 Kitc	Frag	Glass	Curved		Clear		Molded Words	2	"FORBBID"	7/7/2017

FS#	Count	Group	Class	Material	Type	Variety	Color	Element	Decoration		nension Remarks	Bag Date
	7	3		Coal						123.3		7/7/2017
	7	1		Slag						3.2		7/7/2017
	7	2		Rock						23.7	Grey	7/7/2017
	8	1 Arch	Frag	Ceramic	Brick					16.4		7/7/2017
	8	1 Arch	Frag	Mortar	White					94.9		7/7/2017
											Long, skinny, squared,	
	8	1 Arch	Frag	Iron	Wire/Nails					3.3	spalling	7/7/2017
	8	1 Arch	Frag	Glass	Curved		Clear			3.3		7/7/2017
	8	1 Arch	Frag	Glass	Curved		Light Turc	luoise	Molded ridge	1.8		7/7/2017
	8	2		Slag						13.5		7/7/2017
	8	2		Rock						6.6	1 pc granite	7/7/2017
			Construction									
	9	1 Arch	Tools	Iron						280.5		7/7/2017
	9	23 Arch	Frag	Mortar	White					117.4		7/7/2017
	9	1 Misc	Frag	Iron	UID					68.5	Flat, rounded	7/7/2017
	9	1 Misc	Frag	Iron	Nail/Tack?					5.9		7/7/2017
	9	1 Kitc	Frag	Glass	Curved		Milky	Rim	Molded ridge	3.8		7/7/2017
	9	5		Rock						26.6	Some grey sparkly	7/7/2017
	9	1		Slag						2.8		7/7/2017
	10	2 Arch	Frag	Ceramic	Brick					21.5		7/7/2017
	10	2 Arch	Frag	Glass	Flat		Clear			2.5		7/7/2017
	10	1 Misc	Frag	Plastic	Brittle		Black	Rim		1.4		7/7/2017
	10	6		Slag						19.2		7/7/2017
	10	1		Nutshell						0.2	DISCARDED	7/7/2017
	11	1 Arch	Frag	Ceramic	Brick					4.9		7/7/2017
	11	2 Arch	Frag	Glass	Flat					2.8		7/7/2017
	11	6 Arch	Frag	Iron	Nails					34.5		7/7/2017
	11	1 Arch	Frag	Iron	Architectu	ral Screw P	in			21.5		7/7/2017
	11	3 Misc	Frag	Iron	UID					2.4		7/7/2017
			Construction									
	11	1 Acti	Tools	Iron	File					201.9		7/7/2017
	11	1 Kitc	Frag	Glass	Curved		Clear Turc	ouise	Molded Lettering	24.6		7/7/2017
	11	4 Misc		Coal				************		41.9		7/7/2017
	12	4 Misc	Frag	Iron	UID					33.6		7/7/2017
	12	1 Misc	Frag	Plastic	Brittle					0.1		7/7/2017
	12	1 Kitc	Frag	Glass	Curved		Clear			0.5		7/7/2017
	12	1 Misc	Frag	Metal/Pig	ment		Deep Pink			2.4		7/7/2017
	12	1		Coal						142.7		7/7/2017
	13	4 Arch	Frag	Ceramic	Brick					394.2		7/7/2017
	13	1 Arch	Frag	Iron	Nail					0.6		7/7/2017

FS#	Count	Group	Class	Material	Type	Variety	Color	Element	Decoration	Weight (g) Dimension	Remarks	Bag Date
	13	3		Coal						8.1		7/7/2017
	14	1 Arch	Frag	Iron	Nail					15.4		7/7/2017
	14	2 Arch	Frag	Glass	Flat		Clear			1.3		7/7/2017
	14	1 Kitc	Frag	Glass	Curved		Clear Pink			0.5		7/7/2017
	14	1 Kitc	Beer Can	Metal	Budweiser					40.8		7/7/2017
	15	1 Misc	Frag	Plastic	Brittle		Black			0.1		7/7/2017
	15	13		Coal						40.4		7/7/2017
	15	1		Slag						0.5		7/7/2017
	16	3 Arch	Frag	Ceramic	Brick					2.2		7/7/2017
	16	1 Arch	Frag	Glass	Flat		Clear			0.8		7/7/2017
	16	1 Kitc	Frag	Glass	Curved		Clear			0.5		7/7/2017
	16	1		Coal						9.5		7/7/2017
	17	1 Arch	Frag	Ceramic	Brick					1.5		7/7/2017
	17	2 Arch	Frag	Iron	Wire					12.9		7/7/2017
	17	8		Coal						46		7/7/2017
	19	4 Arch	Frag	Ceramic	Brick					57.5		7/7/2017
	19	2 Arch	Frag	Glass	Flat		Clear			0.6		7/7/2017
	19	1 Kitc	Frag	Glass	Curved		Pink			1.3		7/7/2017
	19	1 Kitc	Frag	Glass	Curved		Clear		Molded Pattern	3.5		7/7/2017
	21	3		Slag						4.5		7/7/2017
	22	3 Arch	Frag	Ceramic	Brick					55.5		7/7/2017
	22	7 Arch	Frag	Iron	Nail	UID				7.6		7/7/2017
	22	1		Coal						25.8		7/7/2017
	23	4 Arch	Frag		Brick					24.6		7/7/2017
	23	1 Misc	Frag	Iron/Glaze	UID					1		7/7/2017
		11		Slag						12.8		7/7/2017
	23	1		Rock						6.6		7/7/2017
	24	3 Arch	Frag	Ceramic	Brick					5.7		7/7/2017
	24	3 Arch	Frag	Iron	Nail	UID				8.8		7/7/2017
		11		Slag						33		7/7/2017
	25	1 Arch	Frag		Brick					9.5		7/7/2017
	25	2 Arch	Frag	Iron	Nail					9.5		7/7/2017
	25	1 Kitc	Frag	Glass	Curved		Green			0.7		7/7/2017
	26	2 Arch	Frag		Brick					29.7		7/7/2017
	26	2		Slag	emo ve					12.7		7/7/2017
	27	1 Arch	Frag		Brick					2.1		7/7/2017
	27	1	2	Coal						34.3		7/7/2017
	28	1 Arch	Frag	Iron		Threaded				30.9		7/7/2017
	28 x	Arch	Frag	Iron	Nail?					2.7		7/7/2017
	28	1 Kitc	Frag	Glass	Curved		Clear	Rim	Molded edge	3.2	1/0 11 1	7/7/2017
	28	1 Acti	Frag	Glass	Marble		Black/Whi	te/Clear		1.8	1/2 marbled	7/7/2017

FS#	Count	Group	Class	Material	Туре	Variety	Color	Element	Decoration	Weight (g) Dir	mension Remarks	Bag Date
	28	1 Misc	Frag	Metal	Flexi-tube					0.1		7/7/2017
	28	1 Arch?	Frag	Rock	Slate					6.5		7/7/2017
	28	2		Rock						19.5	1 granite pc	7/7/2017
	28	3		Slag						31.3		7/7/2017
			Construction								Stored separately due to	10.0
	28	1 Arch	Hardware	Iron	Sash Weig	ht				3543.6	size/weight	7/8/2017
									30 Phenolax			
	29	1 Pers	Bottle	Glass	Curved	Laxative			Wafers Upjohn	39	30 phenolax wafers upjohr	7/8/2017
	29	1 Arch	Frag	Glass	Flat	Window				1.8		7/8/2017
	29	11	50	Slag						73.5		7/8/2017
	30	4 Arch	Frag	Ceramic	Brick					9.6		7/8/2017
	30	1 Arch	Frag	Glass	Flat					1.6		7/8/2017
	30	1		Rock						8.4	Granite	7/8/2017
	30	1		Coal						3.9		7/8/2017
	31	6 Arch	Frag	Ceramic	Brick					62.2		7/8/2017
	31	1 Arch	Frag	Iron	Nail					4		7/8/2017
	31	3 Kitc	Frag	Ceramic	Creamwar	e	White	Rim		4.5	Refit	7/8/2017
	31	1		Coal						6.8		7/8/2017
	32	2 Arch	Frag	Ceramic	Brick					26.3		7/8/2017
	32	1 Arch	Frag	Iron	Tacking?					0.7	Furniture grip?	7/8/2017
	32	1 Arch	Frag	Mortar						1.7	Very sandy	7/8/2017
	32	5 Kitc	Frag	Glass	Curved		Clear Yell	ow		10.2		7/8/2017
	32	1 Kitc	Frag	Glass	Curved		Milky			0.1		7/8/2017
											Milky one side, green the	
	32	1 Kitc	Frag	Glass	Curved		Milky/Gre	een		0.7	other	7/8/2017
	32	13 Kitc	Frag	Glass	Curved		Clear			21.4		7/8/2017
	32	1 Kitc	Frag	Glass	Curved		Clear	Edge		9.1		7/8/2017
	32	1	Frag	Rock						31.8	Seems worked?	7/8/2017
	32	26		Slag						71		7/8/2017
32B		4 Arch	Frag	Ceramic	Brick					64.3		7/22/2017
32B		1 Arch	Frag	Mortar	Sandy					4.1	Very Sandy	7/22/2017
32B		1 Arch	Frag	Iron	Hinge					85.4		7/22/2017
32B		1 Arch	Frag	Iron	Handle					12.5		7/22/2017
32B		1 Arch	Frag	Iron	Screw					5.2		7/22/2017
32B	x	Arch	Frag	Iron	Nails					715.6	>86 Nails and bits	7/22/2017
32B		1 Acti	Frag	Iron	Barbed Wi	re				3.2		7/22/2017
32B		1 Acti	Marble	Glass	Curved		Green/Or	ange/Browi	n	5.9		7/22/2017
32B		1 Kitc	Frag	Glass	Curved		Clear	Corner		8.2		7/22/2017
32B		1 Kitc	Frag	Glass	Curved		Clear	Handle/n	ub	11.3		7/22/2017
32B		1 Kitc	Frag	Glass	Curved		Clear		Molded edge	0.6		7/22/2017
32B		1 Kitc	Frag	Glass	Curved		Clear		Molded ridge	1		7/22/2017

FS#	Count	Group	Class	Material	Type	Variety	Color	Element	Decoration	Weight (g) [Dimension Remarks	Bag Date
32B		1 Kitc	Frag	Glass	Curved	1050	Clear		Molded Pattern	1.1	Looks like leaded glass	7/22/2017
32B		20 Kitc	Frag	Glass	Curved		Clear			35.1		7/22/2017
32B		1 Kitc	Frag	Glass	Curved		Clear			0.2	Very thin	7/22/2017
32B		1 Kitc	Frag	Glass	Curved		Milky/Gre	een		0.5		7/22/2017
32B		4 Kitc	Frag	Glass	Curved		Clear/Yell	ow		3.4		7/22/2017
32B		1 Kitc	Frag	Glass	Curved		Clear Gre	en		0.5		7/22/2017
32B		2 Kitc	Frag	Glass	Curved		Clear Turo	quoise		0.8		7/22/2017
32B		1 Kitc	Frag	Glass	Curved		Milky			0.8		7/22/2017
32B		1 Arch	Frag	Mortar/GI	a Sandy/Cur	ved	Milky			1.9		7/22/2017
32B		1 Kitc	Frag	Ceramic	Creamwar	e	Cream	Rim		0.9		7/22/2017
32B		1 Kitc	Frag	Ceramic	Creamwar	e	Cream			0.2		7/22/2017
32B		1 Kitc	Frag	Ceramic	Creamwar	e	Cream	Base		9		7/22/2017
												_
			-		N 2 70000 11000 11000				HOLLIER CL.	14/74	Maker's Mark? Amaranth	
32B		1 Kitc	Frag	Ceramic	Creamwar	e	Cream/gr		"RANT", floral	1.1	Name of Restaurant?	7/22/2017
32B		1 Misc	Frag	Plastic	Brittle		Black	Rim		0.3		7/22/2017
32B		3	_	Slag						3.6		7/22/2017
	33	8 Arch	Frag	Ceramic	Brick					31.5		7/8/2017
	33	1 Arch	Nail -	Iron	Nail	UID				40.4	Large nail/spike	7/8/2017
	33	1 Arch	Frag	Iron	UID					66.5	One big strip	7/8/2017
	33	13 Misc	Frag	Iron	UID		-			29.5	Various bits	7/8/2017
	33	1 Kitc	Frag	Glass	Curved		Clear		Molded edge	3.9		7/8/2017
	33	2 Kitc	Frag	Glass	Curved		Clear			1.4		7/8/2017
	33	1 Misc	Frag	Plastic	Flexible		Silver		"H"	0.2		7/8/2017
	34	1 Arch	Frag	Metal		Hot Water	Silver		"H"	33		7/8/2017
	34	1 Arch	Washer	Iron	Washer	140-1	Cl			8.3		7/8/2017
	34	1 Arch	Frag	Glass	Flat	Window	Clear			7.6		7/8/2017
	34	1 Kitc	Frag	Glass	Curved		Milky			7.6		7/8/2017
	35	1 Arch	Nail	Iron	Nail	-:1.1112				24		7/8/2017
	35	1 Misc	Frag	Iron	Button? N					4.7		7/8/2017
	35	1 Misc	Frag	Plastic		Bottle Cap				2.1		7/8/2017
	35	1 Kitc	Frag	Glass	Curved		Clear			2.9		7/8/2017
	36	2 Arch	Frag	Iron	Nails					9.9		7/8/2017
	36	8 Arch	Frag	Iron	Nail Pieces	5			Impressed	4		7/8/2017
	36	1 Kitc	Frag	Glass	Curved		Clear		Pattern	1.7		7/8/2017
	36	1 Kitc	Frag	Glass	Curved		Clear		ractem	4.2		7/8/2017
	36	1 Misc	Frag	Plastic	Brittle		Yellow Or	ange		0.5		7/8/2017
	37	4 Arch	Frag	Iron	Nail		Tellow Of	ange		3.3		7/8/2017
	37	1 Misc	Frag	Iron	UID					8.7	Maybe part of hinge	7/8/2017
	37	6 Arch	Frag	Glass	Flat	Window	Clear			9.5	iviayoe part of fillige	7/8/2017
	31	O AICH	1145	Glass	ilat	VVIIIUUW	Cicai			9.5		7/0/2017

FS#	Count	Group	Class	Material	Туре	Variety	Color	Element	Decoration	Weight (g) Dimension	Remarks	Bag Date
	37	2 Kitc	Frag	Glass	Curved		Clear Turq	uoise		2.7		7/8/2017
	37	1 Kitc	Frag	Glass	Curved		Clear	Rim		1.5		7/8/2017
	37	1 Misc	Frag	Plastic	Flexible		Grey			0.1		7/8/2017
	37	1 Misc	Frag	Styrofoam	Cup?					.1>x		7/8/2017
	37	1 Misc/Arch	Frag	Iron						634	Huge, stored separately	7/8/2017
	38	6 Arch	Frag	Iron	Nails					11.2		7/8/2017
	38	1		Slag						98		7/8/2017
	39	2 Arch	Frag	Cement			Grey			62.7		7/8/2017
	39	1 Arch	Frag	Metal	Screen					0.3		7/8/2017
	39	2 Arch	Frag	Glass	Flat	Window	Clear			3.4		7/8/2017
											Secondary use in mortar?	
	39	1 Arch	Frag	Glass/Mor	Flat	Mirror	Clear/Silve	r/Burgundy	r	0.3	Or mortared into the wall?	7/8/2017
	39	1 Misc	Frag	Iron	UID					4		7/8/2017
	39	1 Misc	Frag	Plastic	Flexible					0.1		7/8/2017
	39	5		Coal						48.7		7/8/2017
	40	1 Arch	Frag	Ceramic	Brick					328.4		7/8/2017
	40	1 Arch	Frag	Glass	Flat	Window	Clear Turq	uoise		2.3		7/8/2017
	40	1 Arch	Frag	Glass	Flat		Clear Turq	Edge	Beveled	11.1		7/8/2017
	41	2 Arch	Frag	Ceramic	Brick					7.6		7/8/2017
	41	3 Arch	Frag	Iron	Nails					14.9		7/8/2017
	41	1 Arch	Frag	Glass	Flat	Window	Clear			1.3		7/8/2017
	41	4 Kitc	Frag	Glass	Curved		Clear			4.3		7/8/2017
	41	1 Kitc	Frag	Glass	Curved		Clear Pink		Molded	4.2		7/8/2017
											Old party decoration?	
	41	1 Misc	Frag	Paper/Plas	Flexible	???	Shiny Gold			0.4	Crepe-y texture	7/8/2017
	42	1 Arch	Frag	Glass	Flat					0.6		7/8/2017
	42	2		Slag						29.7		7/8/2017
	43	2 Arch	Frag	Brick						229.5		7/8/2017
	43	1 Arch	Frag	Glass	Flat		Clear			0.6		7/8/2017
	43	3 Arch	Frag	Iron	Nails					7.3		7/8/2017
	43	4 Arch	Frag	Iron	Wire					9.6		7/8/2017
	43 x	Misc	Frag	Iron	Spalls					5		7/8/2017
	43	1 Kitc	Frag	Glass	Curved		Blue			1.3		7/8/2017
	43	1 Arch	Frag	Metal/Plas	Wire		Green			0.5	Modern	7/8/2017
									Patterned like		Some cement adhesive	
	44	24 Arch	Frag	Linoleum			White/Gre	y/Yellow Flo	tile		attached	7/10/2017
	45	3 Arch	Frag	Ceramic	Brick					27.2		7/10/2017
	45	7 Arch	Frag	Iron	Nails					71.4		7/10/2017
	45	1 Kitc	Frag	Glass	Curved		Clear			2.1		7/10/2017
	45	1 Kitc	Frag	Glass	Curved		Clear Turq	uoise		2.3		7/10/2017

FS#	Count	Group	Class	Material	Type	Variety	Color	Element	Decoration	Weight (g) Dimension	Remarks	Bag Date
	45	2		Coal						12.5		7/10/2017
	46	1 Arch	Frag	Iron	Pipe					157		7/10/2017
	46	1 Arch	Frag	Iron	Nail					3.5		7/10/2017
	46	1 Arch	Frag	Iron	Fastener					2.2	Folded, pattern on inside	7/10/2017
	46 x	Arch	Frag	Iron	Spalls					22.9		7/10/2017
	46	1		Coal						44.9		7/10/2017
	47	2 Arch	Frag	Ceramic	Brick					3.6		7/10/2017
	47	10 Misc	Frag	Iron	???					12.3		7/10/2017
	47	4		Coal						62.2		7/10/2017
									Embossed			
	48	3 Kitc	Frag	Metal	Can				"OTHER END"	5.7		7/10/2017
	48	1 Arch	Frag	Iron	Nail					2.4		7/10/2017
	49	1 Arch	Frag	Glass	Flat	Window				0.9		7/10/2017
	49	1		Coal						8.1		7/10/2017
	50	2 Misc	Frag	Plastic	Flexible	Wrapper	Gold/Blue	/Taupe		1.6		7/10/2017
	50	1 Arch	Frag	Ceramic	Brick					2.9		7/10/2017
	50	1 Kitc	Frag	Glass	Curved		Clear			0.7		7/10/2017
	50	5		Rock	Granite					74.8		7/10/2017
	51	1 Arch	Frag	Ceramic/N	Brick	In Mortar				29.6		7/10/2017
	51	1 Arch	Frag	Rock/Ceme	Granite	In Cement				5.5		7/10/2017
	51	1 Arch	Frag	Iron	Nail					7.2		7/10/2017
	51	2 Misc	Frag	Shell	Oyster?					12.2		7/10/2017
	52	11 Arch	Frag	Iron	Nails					53.3		7/10/2017
	52	4 Kitc	Frag	Glass	Curved		Clear Turq	uoise		23.1		7/10/2017
	53	1 Arch	Frag	Iron	Nail					7.9		7/10/2017
	53	1?	O-Ring	Iron	Belt Buckle	?				6.9		7/10/2017
	54	1 Arch	Frag	Glass	Flat	Window	Clear			42.2		7/10/2017
	54	1 Arch	Frag	Iron	Nail					15.6		7/10/2017
	54	1 Kitc	Frag	Glass	Curved		Clear		Mold seam line	8.2		7/10/2017
	54	1 Kitc	Frag	Ceramic	Whiteware	9	White	Rim	Molded edge	1.3		7/10/2017
	55	1 Arch	Frag	Iron	Nail					7.9		7/10/2017
	55	1 Arch	Frag	Iron	Screw and	Washer				20.1		7/10/2017
	56	1 Arch	Frag	Mortar	Sandy					15.5		7/10/2017
	56	3 Bone	Frag	Bone	Animal					20.2		7/10/2017
	56	1 Kitc	Frag	Glass	Curved		Clear			4.9		7/10/2017
	56	1		Rock	Granite					1.2		7/10/2017
	57	1 Kitc	Frag	Glass	Curved		Clear		Molded pattern	1.9		7/10/2017
	57	1 Kitc	Frag	Plastic	Brittle	Cup	White			1.5		7/10/2017
	57	1 Misc	Frag	Plastic	Brittle		White			0.2		7/10/2017
	57	1 Misc	Frag	Plastic	Brittle		Clear			0.1		7/10/2017
	57	3		Rocks	Granite					137.6		7/10/2017

FS#	Count	(Group	Class	Material	Type	Variety	Color	Element	Decoration	Weight (g)	Dimension Remarks	Bag Date
	57	1			Rock	Quartz	Pebble				2.9		7/10/2017
	58	1 /	Arch	Frag	Ceramic	Brick					1		7/10/2017
	58	1 /	Arch	Frag	Iron	Nail					4.5		7/10/2017
	58	5 /		Frag	Glass	Flat	Window	Clear			6.5		7/10/2017
	58	1 /	Arch	Frag	Glass	Flat	Window	Clear		White paint	0.4		7/10/2017
		15 N	Misc		Shell	Oyster					8.5		7/10/2017
	58	3 1	Misc	Frag	Plastic	Brittle		White			0.1		7/10/2017
	60	6 /	Arch	Frag	Ceramic	Brick	Drainpipe				281.6		7/10/2017
	60	3 /	Arch	Frag	Iron	Nail					14.1		7/10/2017
												Edge is white, body blue,	
												green, paint looks like an	
	60	1 k	Kitc	Frag	Ceramic	Whiteware	2	White/Blue	/Green	Molded edge	1.3	afterthought	7/10/2017
	60	1 1	Kitc	Frag	Metal	Can		Blue/White	:		0.2	Beer/Soda can	7/10/2017
	60	1 1	Viisc	Frag	Plastic	Flexible	Wrapper	Teal		"25PTS)59"	.1>x		7/10/2017
	60	2 1	Misc	Frag	Plastic	Flexible	Wrapper	Clear/Gree	n/White/Y	ellow	.1>x		7/10/2017
	60	1			Coal						11.2		7/10/2017
	61	6 4	Arch	Frag	Ceramic	Brick					7.5		7/10/2017
	61	5 /	Arch	Frag	Iron	Nail					52.3		7/10/2017
	61	6 /	Arch	Frag	Iron	Flat					29		7/10/2017
	61	3 1	Misc	Frag	Iron	UID					10.6		7/10/2017
	61	1 1	Misc	Frag	Plastic	Brittle		Clear Rudd	У		0.3		7/10/2017
	61	1 1	Kitc	Frag	Glass	Curved		Clear			2		7/10/2017
	61	2			Slag						11.5		7/10/2017
	61	1			Rock	Granite					13.1		7/10/2017
	62	11 /	Arch	Frag	Ceramic	Brick					101.8	Two colors	7/10/2017
	62	1 /	Arch	Frag	Mortar	White					5.2		7/10/2017
	62	1 /	Arch	Frag	Cement/M	ortar					62.7	Cement covered in mortar	7/10/2017
	62	3 /	Arch	Frag	Linoleum			White			7.3		7/10/2017
	62	1 /	Arch	Frag	Glass	Flat		Clear			1		7/10/2017
	62	4 /	Arch	Frag	Iron	Nails					21.4		7/10/2017
	62 x	ľ	Misc	Frag	Iron	Spalls					3.6		7/10/2017
	62	5 k	Kitc	Frag	Glass	Curved		Clear			6.8		7/10/2017
	62	1 1	Kitc	Frag	Glass	Curved		Clear		Molded "ONE"	2		7/10/2017
	62	1 1	Kitc	Frag	Glass	Curved		Clear Turqu	ıoise	Molded ridge	2.1		7/10/2017
	62	2 F	Kitc	Frag	Glass	Curved		Brown			2		7/10/2017
	62	7 F	Pers	Frag	Glass	Curved	Medical Ph	Clear			3	Bagged separately	7/10/2017
	62	1			Rock	Shiny grey					1.9		7/10/2017
	62	3			Slag						12.1		7/10/2017
	63	1 /	Arch	Frag	Mortar	White					4.8		7/10/2017
	63	2 1	Misc	Frag	Iron	UID					48	Big flat pieces	7/10/2017

FS#	Count	Group	Class	Material	Type	Variety	Color	Element	Decoration	Weight (g) Dimensi	ion Remarks	Bag Date
	63	1		Rock	Pebble					32.5		7/10/2017
	63	1		Rock	Granite					19.7		7/10/2017
	64	1 Arch	Frag	Glass	Flat	Window				24.3		7/10/2017
	64	1 Arch	Frag	Iron	Nail					10.3		7/10/2017
	64	2 Arch	Frag	Mortar	White					0.1		7/10/2017
	64 x	Misc	Frag	Iron	Spalls					1.5		7/10/2017
	64	1 Kitc	Frag	Glass	Curved		Brown		Molded ridge	1.6		7/10/2017
	64	1 Kitc	Frag	Glass	Curved		Red			0.3		7/10/2017
	64	1		Rock	Pebble					19		7/10/2017
	66	1 Arch	Screw	Iron						3.1		7/10/2017
	66	1 Kitc	Frag	Ceramic	Whiteware	e				2.1		7/10/2017
	66	1 Kitc	Frag	Glass	Curved		Milky	Rim?	Molded ridge	0.6		7/10/2017
	66	1 Kitc	Frag	Glass	Curved		Clear			1.9		7/10/2017
	66	2 Arch	Frag	Glass	Flat	Window	Clear			2		7/10/2017
	66	2 Arch	Frag	Glass/Pain	Flat	Window	Clear/Wh	ite	White paint	0.7		7/10/2017
	66	1 Arch	Frag	Glass	Flat	Window	Clear Turo	quoise		4		7/10/2017
	67	2 Arch	Screw	Iron						11.5		7/11/2017
	68	10 Arch	Frag	Ceramic	Brick					17.3		7/11/2017
	68	3 Arch	Frag	Iron	Nail					2		7/11/2017
	68	2 Misc	Frag	Iron	Flat					2.2		7/11/2017
	68	1		Slag						0.6		7/11/2017
	69	4 Arch	Frag	Iron	Nail					10.2		7/11/2017
	69 x	Misc	Frag	Iron	UID					7.4		7/11/2017
	69	1 Arch	Frag	Glass	Flat		Clear			1.2		7/11/2017
	69	2 Kitc	Frag	Glass	Curved					1.6		7/11/2017
	70	2 Arch	Frag	Ceramic	Brick					4.6		7/11/2017
	70	5 Arch	Frag	Iron	Staple? Na	il?				13.9		7/11/2017
	70	1 Kitc	Frag	Glass	Curved		Clear			1.6		7/11/2017
	70	1 Kitc	Frag	Glass	Curved		Brown			3.7		7/11/2017
	70	1 Misc	Frag	Plastic	Brittle		Orange		Molded	0.4		7/11/2017
	71	1 Arch	Frag	Glass	Flat		Clear			2		7/11/2017
	71	1 Arch	Frag	Glass	Flat		Clear Turc	quoise		0.5		7/11/2017
	71	8 Kitc	Frag	Glass	Curved		Clear			6.3		7/11/2017
	71	1 Kitc	Frag	Ceramic	Whiteware	9				0.8		7/11/2017
	72	2 Arch	Frag	Glass	Flat		Clear			7.4	Thick	7/11/2017
	72	5 Arch	Frag	Glass	Flat		Clear			9.7	Thinner	7/11/2017
	72	3 Kitc	Frag	Glass	Curved		Clear			4.2		7/11/2017
	72	1 Kitc	Frag	Glass	Curved		Clear		3 molded lines "PE" "P", Cross-	0.6		7/11/2017
	72	1 Kitc	Frag	Glass	Curved		Clear		hatched	20.9		7/11/2017
	73	1 Arch	Frag	Ceramic	Brick					0.4		7/11/2017

FS#	Count	Group	Class	Material	Type	Variety	Color	Element	Decoration	Weight (g) Dimension	Remarks	Bag Date
	73	2 Arch	Frag	Glass	Flat		Clear			1.9		7/11/2017
	73	2 Kitc	Frag	Glass	Curved		Brown			3.4		7/11/2017
	73	1 Kitc	Frag	Glass	Curved		Clear Turc	luoise		0.3		7/11/2017
	73	1 Kitc	Frag	Glass	Curved		Clear Turc	luoise	Molded, Letters?	4.3		7/11/2017
											Nail through adhered	
	74	1 Arch	Nail	Iron/Plasti	ic					4.5	plastic	7/11/2017
	74	3 Arch	Frag	Iron	Nails					38.3		7/11/2017
	74	1 Misc	Frag	Plastic	Flexible		Black/Wh	ite		.1>x	Striped and thin	7/11/2017
	74	1		Slag						6.5		7/11/2017
	74	1		Rock	Quartz pel	oble				4.1		7/11/2017
	76	1 Misc	Frag	Paper	Crepe?		Yellow/Bla	ack		.1>x		7/11/2017
	76	1 Misc	Frag	Plastic	Flexible					.1>x		7/11/2017
									Two runnels			
	77	1 Arch	Frag	Ceramic	Brick		Black		down the brick	345.6	??? Specialty Brick	7/11/2017
	77	1 Arch	Frag	Ceramic	Brick					33.5		7/11/2017
	77	1 Arch	Frag	Iron	Constructi	on Pin				49		7/11/2017
	77	4 Arch	Frag	Glass	Flat		Clear			4.7	Thinner	7/11/2017
	77	1 Arch	Frag	Glass	Flat		Clear Turc	luoise		2.9	Thicker	7/11/2017
									Molded Ridges,			
	77	1 Kitc	Frag	Glass	Curved		Green		"OZ"	5.5		7/11/2017
									Molded ridge,			
	77	1 Kitc	Frag	Glass	Curved		Clear Gree	Shoulder	"67-02"	13.5		7/11/2017
	77	1 Kitc	Frag	Glass	Curved		Clear	Base	Molded	5.1		7/11/2017
									Molded ridge,			
	77	1 Kitc	Frag	Glass	Curved		Clear Gree	en	hatches	6.1		7/11/2017
	77	4 Kitc	Frag	Glass	Curved		Clear			8.5		7/11/2017
	77	1 Kitc	Frag	Glass	Curved		Clear		Molded ridge	1.4		7/11/2017
	77	1 Kitc	Frag	Glass	Curved		Brown		Molded hatches	5		7/11/2017
	77	3 Kitc	Frag	Glass	Curved		Brown			7.4		7/11/2017
	77	1 Kitc	Frag	Glass	Curved		Brown		Molded "LE"	1.7		7/11/2017
									Molded Hatches,			
	77	1 Kitc	Frag	Glass	Curved		Brown	Shoulder	ridges	14.7		7/11/2017
77 Bag	2	3 Arch	Frag	Ceramic	Brick			Corner		75.6		7/11/2017
77 Bag	2	1 Arch	Frag	Iron	Screw					2.9		7/11/2017
77 Bag	2	8 Arch	Frag	Iron	Nails					57.8		7/11/2017
77 Bag	2	6 Arch	Frag	Glass	Flat					4.7		7/11/2017
77 Bag	2	1 Misc	Frag	Iron	Industrial I	Hinge?				1031.2		7/11/2017
77 Bag	2 x	Misc	Frag	Iron	Spalls					4.8		7/11/2017
77 Bag	2	1 Misc	Frag	Plastic?	Brittle		White/Tu	rquoise		1	Burned	7/11/2017
77 Bag	2	10 Clot	Frag	Cotton?	Woven		White			4.7	Interesting weave texture	7/11/2017

FS#	Count	(Group	Class	Material	Type	Variety	Color	Element	Decoration	Weight (g) Dime	nsion Remarks	Bag Date
77 Bag 2		1	Kitc	Frag	Glass	Curved		Clear	Shoulder	Molded texture	0.5		7/11/2017
77 Bag 2		6 1	Kitc	Frag	Glass	Curved		Clear			9		7/11/2017
77 Bag 2		1	Kitc	Frag	Glass	Curved		Brown		Bolded texture	0.2		7/11/2017
77 Bag 2		1	Kitc	Frag	Glass	Curved		Brown	Shoulder		2.2		7/11/2017
77 Bag 2		2	Kitc	Frag	Glass	Curved		Brown			3.8		7/11/2017
77 Bag 2		1			Charcoal						1		7/11/2017
77 Bag 2		4			Slag						27.3		7/11/2017
77 Bag 2		1			Rock	Granite					11.4		7/11/2017
78	8	4 /	Arch	Frag	Iron	Nails					15.3		7/11/2017
78	8	1 /	Arch	Frag	Iron	Wire					4.6		7/11/2017
78	8	1	Kitc	Frag	Glass	Curved		Clear			0.8		7/11/2017
78	8	1	Kitc	Frag	Glass	Curved		Clear		Molded ridge	7.7		7/11/2017
78	8	1	Kitc	Frag	Glass	Curved		Clear		Molded pattern	0.8		7/11/2017
78	8	1	Kitc	Frag	Glass	Curved		Brown			1.1		7/11/2017
78	8	1	Kitc	Frag	Glass	Curved		Milky			1		7/11/2017
78	8	1	Kitc	Frag	Glass	Curved		Clear Pink			9.7		7/11/2017
78	8	1	Misc	Frag	Plastic	Brittle	Tube				8.1		7/11/2017
78	8	1			Rock	Granite		Pink			23.5		7/11/2017
79	9	3 /	Arch	Frag	Iron	Nail					3		7/11/2017
79	9	2	Kitc	Frag	Glass	Curved		Clear			0.6		7/11/2017
79	9	1	Kitc	Frag	Glass	Curved		Clear			0.5		7/11/2017
79	9	1	Kitc	Frag	Glass	Curved		Clear	Shoulder?		0.3		7/11/2017
79	9	1	Kitc	Frag	Glass	Curved		Clear	Base		3.5		7/11/2017
79	9	1	Kitc	Frag	Metal	Cap					25		7/11/2017
79	9	1	Kitc	Frag	Metal	Can					1.9	Trimmed edge	7/11/2017
79	9	1	Misc	Frag	Plastic	Flexible		Silver			.1>x		7/11/2017
79	9	3	Misc	Frag	Plastic	Brittle		Olive			8.2	Molten plastic slag	7/11/2017
												Melted boot or impression	on
79	9	1	Misc	Frag	Plastic	Brittle					34	in molten plastic	7/11/2017
80	0	2 /	Arch	Frag	Glass	Flat	Window	Clear			3.6		7/11/2017
8:	1	1 /	Arch	Frag	Ceramic	Brick					19.9		7/11/2017
8:	1	5 /	Arch	Frag	Iron	Nails					7.7		7/11/2017
										Molded ridge,			
8:	1	1	Kitc	Frag	Glass	Curved				"GIS 6-R"	3.6		7/11/2017
8:	1	1			Rock	Granite					8.9		7/11/2017
82	2	2	Kitc	Frag	Ceramic	Creamware	е	Cream			2.7	Bag marked "Garden" Small tag marked	7/12/2017
83A		1	Arch	Frag	Ceramic/N	Brick					870.6	"Walkway"	7/11/2017
83A			Arch	Frag	Ceramic	Brick					13	3 Colors	7/11/2017
83A			Arch	Frag	Mortar	White					13	_ 55.5.5	7/11/2017
03/4		7 /		6	ortar	·······					13		//11/201/

FCII			6	Class		-	.,	6.1	rı .	Danasatian	147 : 1 - 7) D:	D D 1
FS#	Count	21	Group	Class		Type	Variety	Color I	Element	Decoration) Dimension Remarks	Bag Date
83A			Arch	Frag	Iron	Nails					71.2		7/11/2017
83A			Arch	Frag	Iron	Screw					5.8		7/11/2017
83A		1	Arch	Frag	Iron	Square Wa	isher				2.4	1	7/11/2017
		12		Construction									-//
83A			Arch	Hardware	Iron	Knob and S	screws				68.1		7/11/2017
83A		11	Misc	Frag	Iron	Chunks					59.4		7/11/2017
83A	X		Misc	Frag		Spalls					14.4		7/11/2017
83A			Arch	Frag	Iron/Paint		Hexagonal	White			2.9		7/11/2017
83A			Misc	Frag	Iron	?					3.1		7/11/2017
83A			Arch	Frag		Tubing		Yellow			12.4		7/11/2017
83A		1	Arch	Frag	Metal/Plas	Wire	Plastic-coa	Black			7	7	7/11/2017
										"WG 12			
										GROUND TYPE			
										NM-B 600 VOLTS			
83A		1	Arch	Frag	Plastic	Tubing		White		E18679"	6	5	7/11/2017
83A		4	Arch	Frag	Glass	Flat	Window	Clear			5.6	5	7/11/2017
83A		4	Arch	Frag	Glass	Flat	Window	Clear Turqu	oise		3.8	3	7/11/2017
83A		1	Arch	Frag	Ceramic	Brick	Drainpipe				16.4	1	7/11/2017
83A		1	Arch	Frag	Metal	Tube					25.7	7	7/11/2017
83A		1	Arch	Frag	Plastic	Tubing		White			0.9	9	7/11/2017
83A		4	Kitc	Frag	Glass	Curved		Clear			8	3	7/11/2017
83A		1	Kitc	Frag	Glass	Curved		Clear		Molded ridge	12.3	3	7/11/2017
83A		3	Kitc	Frag	Glass	Curved		Brown			6.8	3	7/11/2017
83A		1	Kitc	Frag	Glass	Curved		Green			3	3	7/11/2017
										Bubbly molded			
83A		1	Kitc	Frag	Glass	Curved		Clear Green	r	texture	0.4	1	7/11/2017
83A		1	Kitc	Frag	Iron	Bottlecap					4.1	I .	7/11/2017
83A		1	Kitc	Frag	Ceramic	Whiteware	Edge-mold	Blue/White			0.6	5	7/11/2017
83A		1	Arch	Frag	Linoleum			White/Crea	m	Patterned	1.6	5	7/11/2017
83A		1	Arch	Washer	Plastic	Washer	Circular	Red			0.1	1	7/11/2017
83A		1	Acti	Toy	Plastic?	Golf Ball				"DT FTitleist 8"	47.8	3	7/11/2017
83A		1	Misc	Frag	Plastic	Flexible		Clear			0.2	2	7/11/2017
										"Nothing about			
										this cigarette,			
										packaging, or			
										color should be			
83A		1	Misc	Frag	Plastic	Flexible	Cigarette p	Clear/Gold/	Black	interpret"	.1>x	Text on gold wrapper band	7/11/2017
83A		2	Misc	Frag	Ceramic	Spalls? Brid		Reddish		nasevou-mini fertacent sides (d)	2.1	L	7/11/2017
83A		1	Misc	Frag	Plastic	Brittle	Cannister b	Grey			0.4	Hole in it	7/11/2017
83A			Misc	Frag	Plastic	Brittle		Grey			0.1		7/11/2017
83A			Misc	Frag	Plastic	Brittle		Mint Green			0.2		7/11/2017

FS#	Count	Group	Class	Material	Type	Variety	Color	Element	Decoration	Weight (g) Dir	mension Remarks	Bag Date
83	Α	2 Misc	Frag	Plastic	?		White			2.5	Burned/cracked?	7/11/2017
83	Α	1 Misc	Frag	Metal	Packaging	g/Can	White/Lig	tht Blue		.1>x		7/11/2017
83	Α	1 Misc	Frag	Wood	?				Carved ridge	0.5		7/11/2017
83	Α	1 Misc	Frag	Metal?	Tube			Rim?		0.4	Teeny tube	7/11/2017
83	Δ.	1		Rock			Grey			0.9	Very sharp	7/11/2017
83	Α	2		Slag						2		7/11/2017
83	Δ.	1 Clot	Button	Plastic	Brittle		Grey			0.8	Bagged separately	7/11/2017
83	A x	Arch	Frag	Foam	Insulation	1	Yellow			12.1		7/11/2017
83	В	1 Arch	Frag	Ceramic	Brick					0.9	Spall	7/13/2017
83	3	1 Arch	Frag	Ceramic	Brick				Molded ridges	0.5		7/13/2017
83	В	1 Arch	Frag	Ceramic/N	v Brick/Wh	ite				1.1		7/13/2017
83	3	1 Arch	Frag	Glass	Flat		Clear			0.6		7/13/2017
83	3	3 Arch	Frag	Mortar	Sandy					61.9		7/13/2017
83	В	2 Kitc	Frag	Glass	Curved		Clear			2.6		7/13/2017
83	3	1 Kitc	Frag	Glass	Curved		Blue			0.2		7/13/2017
83	3	1 Kitc	Frag	Ceramic	Whitewar	re	White	Rim		1.1		7/13/2017
83	3	1 Kitc	Frag	Ceramic	Whitewar	re?	Mint Gree	en		0.4		7/13/2017
83	3	1		Slag						0.3		7/13/2017
83	C	9 Arch	Frag	Ceramic	Brick					1821.2	Many colors	7/11/2017
83	0	3 Arch	Frag	Ceramic/F	Brick/Wh	ite	White			13.9		7/11/2017
83	C	1 Arch	Frag	Ceramic/N	v Brick/San	dy				150.4		7/11/2017
83	C	2 Arch	Frag	Mortar	Sandy					8.1		7/11/2017
83	C	1 Arch	Frag	Mortar	White					1.6	Layered?	7/11/2017
83	C	2 Arch	Frag	Iron	Nails					15.2		7/11/2017
83	C	1 Arch	Frag	Iron	Screw					20.1		7/11/2017
83	C	1 Arch	Frag	Glass	Flat	Window	Clear			2.2		7/11/2017
83	C	1 Kitc	Frag	Glass	Curved		Clear Gre	en		1		7/11/2017
83		1 Kitc	Frag	Glass	Curved		Brown			2.3		7/11/2017
83	0	5 Kitc	Frag	Glass	Curved		Clear			4.6		7/11/2017
83	C	1 Kitc	Frag	Glass	Curved		Clear		Molded ridge	3.1		7/11/2017
83	C	1 Kitc	Frag	Glass	Curved		Clear		Molded ridge	1.6		7/11/2017
83	C	1 Kitc	Frag	Glass	Curved		Clear	Base	Molded, texture	2.9	"78"	7/11/2017
83		1		Rock	Shiny grey	y				3.9		7/11/2017
83	C	4		Coal						41.4		7/11/2017
	84	18 Arch	Frag	Ceramic	Brick					191.4	Different colors	7/11/2017
	84	2 Arch	Frag	Ceramic/N	v Brick/Wh	ite				262.3	Two colors of brick	7/11/2017
	84	1 Arch	Frag	Mortar	Sandy					11.4		7/11/2017
	84	10 Arch	Frag	Ceramic	Tile		Turquoise	9		43.8		7/11/2017
	84	51 Arch	Frag	Iron	Nails					104.1		7/11/2017
	84 x	Arch	Frag	Iron	Spalls					23.1		7/11/2017
	84	18 Arch	Frag	Ceramic	Semi-Pord	ce Toilet/Sin	k White	Rim/edge	Smooth glaze	140.6		7/11/2017

FS#	Count	(Group	Class	Material	Туре	Variety	Color	Element	Decoration	Weight (g) Dimension	Remarks	Bag Date
	84	13 /	Arch	Frag	Ceramic	Semi-Porce	Toilet/Sink	White	Rim/edge	Rough glaze	137.8		7/11/2017
	84	1 /	Arch	Frag	Linoleum	?		Red/Black			1.4	Burned?	7/11/2017
	84	1 /	Arch	Frag	Iron	UID					32.1		7/11/2017
	84	1 /	Arch	Frag	Plastic	Tubing		Grey			5.3		7/11/2017
	84	8 /	Arch	Frag	Glass	Flat	Window	Clear			3.5	Thinner	7/11/2017
	84	2 /	Arch	Frag	Glass	Flat	Window	Clear			2	Thicker	7/11/2017
	84	2 /	Arch	Frag	Glass	Flat	Window	Clear Turq	ouise		3.9		7/11/2017
	84	1 /	Arch	Frag	Linoleum	UID		White			0.3		7/11/2017
												Heavy and durable,	
	84	1 /	Arch?	Frag	Wood?	UID		Blue/Green	n/Yellow	Carved	14	Catholic figurine?	7/11/2017
	84	1 /	Arch	Frag	Glass	Flat	Mirror	Clear/Silve	r		1.5	Secondary bag	7/11/2017
	84	1 /	Arch?	Frag	Linoleum	?		Green/Ora	nge		0.1	Secondary bag	7/11/2017
	84	1 /	Arch	Washer	Metal	Pipe					78.4		7/11/2017
	84	1	Kitc	Frag	Glass	Curved		Milky			0.4		7/11/2017
	84	1	Kitc	Frag	Glass	Curved		Brown			0.7		7/11/2017
	84	1	Kitc	Frag	Glass	Curved		Brown		Molded pattern	0.8		7/11/2017
	84	10 I	Kitc	Frag	Glass	Curved		Clear			9.6		7/11/2017
	84	1	Kitc	Frag	Glass	Curved		Milky/Gree	en		0.6	Secondary bag	7/11/2017
	84	1	Kitc	Frag	Glass	Curved		Clear	Shoulder	Molded ridge	1.5		7/11/2017
	84	1	Kitc	Frag	Glass	Curved		Clear		Molded ridge	0.9		7/11/2017
	84	1	Kitc	Frag	Glass	Curved		Clear		Molded ridge	5.9		7/11/2017
	84		Kitc	Frag	Glass	Curved		Clear Turq			0.4		7/11/2017
	84	1	Kitc	Frag	Glass	Curved		Clear Turq	uoise	Molded letter?	2		7/11/2017
	84	1	Kitc	Frag	Glass	Curved		Clear Turq		Molded ridge	0.9		7/11/2017
	84		Kitc	Frag		Whiteware		White/Ligh	Shoulder		1.2		7/11/2017
	84	1	Kitc	Frag	Ceramic	Alkali Glaze	e Stonewar	Olive			9.2		7/11/2017
	84		Kitc	Frag	Metal		Budweiser				0.7		7/11/2017
	84		Acti	Golfball		1 TOP FLIT	E XL-Ti	White/Red			46.4		7/11/2017
	84		Clot	Frag	Fabric	Plaid		Blue/White	e/Red		0.5	Secondary bag	7/11/2017
	84		Clot	Bead	Plastic	Brittle		Red			0.1	Secondary bag	7/11/2017
	84		Misc	Frag	Plastic	Brittle		White	Rim	"E" "Co"	6		7/11/2017
	84		Misc	Frag	Plastic	Brittle	Nub	White	Peg/Nub		0.7	Mechanical?	7/11/2017
	84		Misc	Frag	Plastic	Brittle		Green	Molded?		0.9	Mechanical?	7/11/2017
	84		Misc	Frag	Plastic/Me			Blue			0.1	Secondary bag	7/11/2017
	84		Misc	Frag	Plastic	Brittle		White			0.7		7/11/2017
	84		Misc	Frag	Plastic	Brittle		Turquoise	Swirl		0.3		7/11/2017
	84		Misc	Frag	Plastic	Brittle		Clear			0.1		7/11/2017
	84		Misc	Frag	Plastic	Brittle		White			.1>x		7/11/2017
	84		Misc	Frag		Brittle		White			.1>x		7/11/2017
	84		Misc	Frag	Plastic	Brittle		Grey			.1>x		7/11/2017
	84	1 1	Misc	Frag	Plastic/Me	Brittle		Green/Gol	d		0.8		7/11/2017

FS#	Count	Group	Class	Material	Type	Variety	Color	Element	Decoration	Weight (g) Dimensi	on Remarks	Bag Date
8	34	2 Arch	Frag	Paint	?		White			0.1		7/11/2017
8	34	1 Misc	Frag	Shell	Oyster	Catspaw	White			1.1		7/11/2017
8	34	2		Rocks	Granite, Q	uartz				17.6		7/11/2017
8	34	1		Rock			Grey			0.8	Secondary bag	7/11/2017
8	34	2		Coal						2.6		7/11/2017
8	34	7		Slag						40		7/11/2017
8	34	1		Slag						0.1	Secondary bag	7/11/2017
84 Bag 2		84 Arch	Frag	Slate			Grey			1444.9		7/11/2017
84 Bag 2		1 Arch	Frag	Slate/Mor	tar		Grey/Whit	:e		10.7		7/11/2017
84 Bag 2		1		Rock	Granite					3.9		7/11/2017
8	36	15 Arch	Frag	Ceramic	Brick		Many colo	rs		257.8	Bicolor swirl brick Bicolor brick, one mortar	nd
8	36	1 Arch	Frag	Ceramic/N	Brick/Sand	У			Mold imprint	96.9	nub	nd
8	36	2 Arch	Frag	Ceramic/N	Brick/Sand	У				188.2		nd
									Mold imprint in			
8	36	1 Arch	Frag	Ceramic/N	Brick/Sand	У			mortar	6.2		nd
8	36	1 Arch	Frag	Mortar	Sandy					50.3		nd
8	36	7 Arch	Frag	Ceramic	Tile		Turquoise			35.3		nd
8	36	11 Arch	Frag	Iron	Nails					57.1		nd
8	36	1 Arch	Frag	Ceramic	Brick	Drainpipe				26.9		nd
8	36	1 Arch	Frag	Iron/Enam	Washer		Grey			6.6	Bent in half	nd
8	36	3 Arch	Frag	Glass	Flat	Window	Clear			3.3	Thinner	nd
8	36	2 Arch	Frag	Glass	Flat	Window	Clear			8.3	Thicker	nd
8	36	3 Arch	Frag	Glass	Flat	Window	Clear Turq	uoise		3.9		nd
8	36	3 Kitc	Frag	Glass	Curved		Clear			3.3		nd
8	36	2 Kitc	Frag	Glass	Curved		Brown			2.5		nd
									Molded edge,			
8	36	1 Kitc	Frag	Glass	Curved		Brown		flat on one side	14.1		nd
8	36	1 Kitc	Frag	Glass	Curved		Clear Yello	Almost Rin	Molded ridge	3.9		nd
	36	1 Kitc	Frag	Glass	Curved		Clear Turq	uoise		0.8		nd
8	36	2 Kitc	Frag	Glass	Curved		Clear		Molded ridge	2.4		nd
8	36	1 Kitc	Frag	Glass	Curved		Clear		"BI"	2		nd
8	36	1 Kitc	Frag	Glass	Curved		Clear		Molded ridges	0.7		nd
	36	1 Kitc	Frag	Glass	Curved		Clear	Rim	Molded ridges	1.7		nd
8	36	1 Kitc	Frag	Glass	Curved		Clear		Molded texture Molded	12.7		nd
8	36	1 Kitc	Frag	Glass	Curved		Clear	Rim	octagonal rim	26		nd
8	36	1 Kitc	Frag	Glass	Curved		Clear		Glued label	6.5		nd
8	36	1 Kitc	Frag	Glass	Curved		Green	Almost Rin	Molded texture	1.6		nd
8	36	1 Kitc	Frag	Glass	Curved		Green		Molded texture	1.9		nd
8	36	1 Kitc	Frag	Ceramic	Whiteware	9	White			0.5		nd

FS#	Count	Group	Class	Material	Type	Variety	Color	Element	Decoration Green stripe on	Weight (g) Dimension	Remarks	Bag Date
	86	1 Kitc	Frag	Ceramic	Whiteware	9	White/Gr	e Rim	rim	5.	9		nd
	86	2 Acti	Frag	Plastic	Tape	Surveyor's	Blaze Ora	inge		1.	2		nd
	86	1 Acti	Toy	Glass	Marble		Clear/Mir	nt Green	Interior swirl	4.	9		nd
												Flattish, probably some	
	86	15 Misc	Frag	Iron	UID					49.		corroded hardware	nd
	86	1 Acti	Frag	Iron	Toy	Jax (Marbl	e Jacks)			6.	3	Corroded jax? (Toy)	nd
	86	1 Misc	Frag	Iron/Plast	UID		Clear/Rus	st		.1>x		Bottom of bottlecap?	nd
												Folded over, probably	
	86	1 Misc	Frag	Iron	UID						5	hardware	nd
	86 x	Misc	Frag	Iron	Spalls					2.	3		nd
	86	2 Misc	Frag	Wood/Pai	dIU r		Blue			1.	3	Burnt?	nd
	86	1 Misc	Frag	Plastic	Flexible		Clear			.1>x		Wrapper plastic	nd
	86	1 Misc	Frag	Plastic	Brittle		Periwinkl			0.			nd
	86	2 Misc	Frag	Plastic	Brittle		Light Blue	9		0.			nd
	86	1 Misc	Frag	Plastic	Brittle	Bottle cap				0.	2	Twist bottlecap	nd
	86	1 Misc	Frag	Plastic	Flexible	Food Wrap	Green/W	hite	"Dai" "2,000 c"	.1>x		Nutrition facts	nd
									White clumps on			Jagged white, smooth black	
	86	1 Misc	Frag	Plastic	Brittle		Black/Wh	nite	black	24.	3	parts	nd
												Burnt plastic w/shoe	
	86	1		Slag					Molded texture		1	imprint	nd
	86	1		Rock	Granite					6.			nd
	86	1		Slag						1.			nd
	86	2		Coal						28.			nd
	86	1		Twig						0.	4	DISCARDED	nd
												Not to be confused with FS	
												87, which is blank and was	
												done on the 12th and	
												marked General Survey	
N/A		1 Arch	Frag	Ceramic	Brick					2.		GARDEN	7/13/2017
N/A		2 Arch	Frag	Iron	Nail				5000 1/2 P 5/2	2.		the see up	7/13/2017
N/A		1 Kitc	Frag	Glass	Curved		Clear		Molded ridge	0.		Letter?	7/13/2017
	88	2 Kitc	Frag	Ceramic	Whiteware		White			2.			7/13/2017
	88	1 Kitc	Frag	Ceramic	Whiteware	9	White	Rim			2		7/13/2017
	90	2 Arch	Frag	Ceramic	Brick					2.			7/13/2017
	90	1 Kitc	Frag	Ceramic	Ironstone		White	Base		26.	7		7/13/2017
											_	Plastic around metal wire,	
	90	2 Misc	Frag		Brittle/UID)	Brown			1.		end plastic broke off, refit	7/13/2017
	90	1 Kitc	Frag	Glass	Curved		Clear		Molded Ridge	0.			7/13/2017
	90	3		Rock	Shiny grey					2.			7/13/2017
	90	2		Slag						3.	2		7/13/2017

FS#	Count	Group	Class	Material	Type	Variety	Color	Element	Decoration	Weight (g) Dimensio	n Remarks	Bag Date
	92	1 Arch	Frag	Ceramic	Brick					3.1		7/13/2017
	92	1 Arch	Frag	Mortar	White		White			24.9		7/13/2017
	92	1 Arch	Nail	Iron	Nail					6.6		7/13/2017
											Green one side, black	
	92	1 Kitc	Frag	Ceramic	Lead glaze	Stoneware	Green/Bla	ck	Molded ridge	4.3	another	7/13/2017
	92	2 Kitc	Frag	Ceramic	Whiteware	е	White			8.3	Refit together	7/13/2017
	92	1 Misc	Frag	Metal	Wire	UID				3.5	Garden pin?	7/13/2017
	92	3 Acti	Frag	Plastic	Plant tag		White/Bla	ck		0.1	Lots of text, refit	7/13/2017
	92	1 Misc	Frag	Plastic	Brittle		Black			0.3		7/13/2017
	93	1 Kitc	Frag	Glass	Curved		Clear light	blue	Molded edge	2.4	Almost rim	7/12/2017
	93	1 Kitc	Frag	Glass	Curved		Clear		Molded ridge	10.2		7/12/2017
									Edges not			
	93	1 Kitc	Frag	Glass	Curved		Clear		parallel	2.5		7/12/2017
	93	1 Arch	Frag	Glass	Flat		Clear light	green		2.1		7/12/2017
	94	1 Kitc	Frag	Glass	Curved		Brown			0.7		7/13/2017
	94	1 Kitc	Frag	Glass	Curved		Clear			0.3		7/13/2017
	94	1 Kitc	Frag	Metal	Can	Soda? Gree				1.4		7/13/2017
	94	1 Misc	Frag	Plastic	Brittle		White			0.2		7/13/2017
											Semi-crystallized mica?	
	94	1 Misc	Frag	???			Clear			0.1	Asbestos? Shiny	7/13/2017
	94	5		Rocks	Shiny grey					59		7/13/2017
	95	1 Kitc	Frag	Ceramic	Whiteware	е	White	Rim		1.5		7/12/2017
			- Management -						Painted blue		Might be Painted blue	
	95	1 Kitc	Frag	Ceramic	Whiteware	е	White/Blu	e	stripe	0.2	broad brush pearlware	7/12/2017
	95	1 Kitc	Frag	Glass	Curved		Clear			3.5		7/12/2017
	95	1 Kitc	Frag	Glass	Curved		Brown			7.1		7/12/2017
	96	3 Arch	Frag	Ceramic	Brick					23		7/13/2017
	96	1 Arch	Frag	Mortar	Sandy					0.4		7/13/2017
			<u>_</u>								Same as the rest of the	
	96	1 Arch	Frag	Linoleum	?		White/Yel			0.2	patterned linoleum	7/13/2017
	96	1 Arch	Frag	Glass	Flat	Window	Clear Turq	uoise		1.2		7/13/2017
	96	1 Kitc	Frag	Glass	Curved		Clear			0.5		7/13/2017
	96	1 Misc	Frag	Plastic	Brittle		Slate Gree	n		.1>x		7/13/2017
	96	1		Slag						1.3		7/13/2017
	96	2	-	Coal	14/1-14		14 d- 14 -			2.4 3.5		7/13/2017
	96	1 Kitc 1 Kitc	Frag	Class	Whiteware Curved	e	White Clear				Very thin	7/13/2017
	96 96	1 Kitc 1 Kitc	Frag	Glass Glass			Clear			.1>x 1.3	Thicker	7/13/2017 7/13/2017
	96	1 Kitc 1 Kitc	Frag	Glass	Curved		Clear	Shoulder		0.8	micker	7/13/2017
			Frag					Shoulder	Molded ridge	1.6		7/13/2017
	96	1 Kitc	Frag	Glass	Curved		Clear		wolaea riage	1.6		//13/201/

FS#	Count	Group	Class	Material	Type	Variety	Color	Element	Decoration	Weight (g) Dimension	n Remarks	Bag Date
											90% sure this is the mouth	
	96	1 Kitc	Frag	Glass	Curved		Clear	Neck/Shou	Molded ridges	6.8	of a jar	7/13/2017
	96	1 Kitc	Frag	Glass	Curved		Clear	Rim	Molded ridges	2.7		7/13/2017
	96	1 Kitc	Frag	Glass	Curved		Clear	Base?	Molded ridge	2.9		7/13/2017
	96	1 Kitc	Frag	Glass	Curved		Clear Gree	n		2.1		7/13/2017
	96	1 Kitc	Frag	Glass	Curved		Clear Purp	le		0.7		7/13/2017
	98	1 Kitc	Frag	Ceramic	Whiteware	9	White	Rim		0.5		7/12/2017
	98	1 Kitc	Frag	Glass	Curved		Clear			0.4		7/12/2017
	99	1 Arch	Frag	Ceramic	Brick	Drainpipe				1.9		7/13/2017
	99	1 Arch	Frag	Glass	Flat		Clear			0.9		7/13/2017
	99	1 Arch	Frag	Glass	Curved		Clear			1.7		7/13/2017
	100	1 Arch	Frag	Plastic	Brittle		Green			.1>x		7/13/2017
101B		3 Arch	Frag	Iron	Nail					13.2		7/13/2017
101B		3 Arch	Frag	Glass	Flat		Clear			6.9		7/13/2017
101B		1 Arch	Frag	Plastic	Brittle		White			.1>x		7/13/2017
101B		2		Rock	Shiny grey					15.7		7/13/2017
:	102	2 Arch	Frag	Ceramic	Brick					5.9		7/13/2017
	102	3 Arch	Frag	Iron	Nail					12		7/13/2017
			Construction									
:	102	1 Arch	Hardware	Metal	Window la	itch				28.7		7/13/2017
:	102	3		Slag						6.8		7/13/2017
:	104	1 Arch	Frag	Ceramic	Brick					43.8		7/13/2017
	104	7 Arch	Frag	Iron	Nails					20		7/13/2017
:	104	1 Arch	Frag	Glass	Flat		Clear			0.5		7/13/2017
:	104	1 Kitc	Frag	Glass	Curved		Clear		Molded ridge	0.3		7/13/2017
:	104	1 Kitc	Frag	Glass	Curved		Clear		Frosted lines	1.1		7/13/2017
:	104 x	Misc	Frag	Iron	Spalls					0.7		7/13/2017
	104	1 Misc	Frag	Plastic	Brittle		White			0.4		7/13/2017
									Cone, star			
:	104	1 Misc	Frag	Plastic	Brittle		Milky		pattern on nib	0.4	Pen or wire cap	7/13/2017
	104	1 Misc	Frag	Plastic	Flexible		Clear			.1>x		7/13/2017
:	106	1 Arch	Frag	Ceramic	Brick					100.3		7/13/2017
			Construction									
:	106	1 Arch	Hardware	Iron	Spike					30.9		7/13/2017
:	106	2 Arch	Frag	Iron	Nails					4.2		7/13/2017
			Construction									
:	106	1 Misc	Hardware	Plastic/Me	Sprinklerh	ead				5.3		7/13/2017
	106	1		Slag						0.6		7/13/2017
	107	5 Arch	Frag	Ceramic	Brick					191.7		7/13/2017
	107	1 Arch	Frag	Iron	Nail					2.3		7/13/2017
1	107	1 Arch	Frag	Glass	Flat	Window	Clear Turq	uoise		2.3		7/13/2017

FS#	Count	Group	Class	Material	Туре	Variety	Color	Element	Decoration	Weight (g) Dimension	Remarks	Bag Date
	107	1 Misc	Frag	Iron	UID					2.5		7/13/2017
	107	1		Rock	Quartz					1		7/13/2017
	107	1		Rock	Pink Granit	e				1.4		7/13/2017
	107	2		Coal						5.1		7/13/2017
	108	1 Arch	Frag	Glass	Flat	UID	Clear			4.9	Window Glass? THICK	7/13/2017
	108	4 Arch	Frag	Glass	Flat	Window	Clear Turqu	uoise		5.9		7/13/2017
	108	19 Kitc	Frag	Glass	Curved		Clear			51.4		7/13/2017
											Probably from the Clorox	
	108	2 Kitc	Frag	Glass	Curved		Brown			5.5	bottle	7/13/2017
	108	1 Arch	Frag	Iron	Screw?					4.3		7/13/2017
	108	1 Kitc	Frag	Ceramic	Whiteware		White			0.9	Duller glaze, thicker	7/13/2017
	108	1 Kitc	Frag	Ceramic	Whiteware		White			0.9	Shinier glaze, thinner	7/13/2017
	108	1 Kitc	Frag	Glass	Curved	Clorox Bot	Brown		"LO" "RO"	9.6	Dr. Ewen IDed the bottle	7/13/2017
											Small scalloped shapes,	
	108	1 Kitc	Frag	Glass	Curved		Brown		Molded ridges	0.5	could be letters	7/13/2017
											Probably "NEUTRAGLASS"	
	108	1 Kitc	Frag	Glass	Curved		Clear	Base	"TRAGLAS"	2.3	medicine bottle	7/13/2017
	108	1 Kitc	Frag	Glass	Curved		Clear	Base	Molded texture	14.4	Square bottle base	7/13/2017
	108	1 Kitc	Frag	Glass	Curved		Clear	Rim, neck,	Molded ridge	10.1		7/13/2017
	108	1 Kitc	Frag	Glass	Curved		Clear		Molded ridge	3.2	Almost beveled?	7/13/2017
	108	1 Kitc	Frag	Glass	Curved		Clear		Molded curve	0.7		7/13/2017
											Barely a 90 degree angle	
	108	1 Kitc	Frag	Glass	Curved		Clear	Base?		0.8	turn on this piece	7/13/2017
	108	1 Kitc	Frag	Glass	Curved		Clear	Rim?		5.6		7/13/2017
	108	1 Kitc	Frag	Glass	Curved		Green		Molded ridges	3.6		7/13/2017
	108	1 Kitc	Frag	Glass	Curved		Green			0.7		7/13/2017
	108	1 Misc	Frag	Plastic	Brittle		Slate Blue			0.1		7/13/2017
	108	1 Misc	Frag	Plastic	Brittle		White			0.2		7/13/2017
	108	6 Acti	Frag	Plastic	Brittle	Plastic flov	Black			6.8	Refit together	7/13/2017
	108	1		Slag						0.4		7/13/2017
	109	1 Arch	Frag	Iron	Nail					3.2		7/13/2017
									Red flower,			
									smaller yellow			
	109	1 Kitc	Frag		Whiteware		White/Red	Rim	flowers	1.3		7/13/2017
	109	1 Kitc	Frag		Whiteware		White	Rim?		0.8		7/13/2017
	109	6 Kitc	Frag	Glass	Curved		Clear			10.4		7/13/2017
	109		Frag	Glass	Curved			Shoulder		0.3		7/13/2017
	109	1 Kitc	Frag	Glass	Curved			Rim?	Molded ridge?	2.2		7/13/2017
	109	1 Kitc	Frag	Glass	Curved		Clear		Molded ridge	0.8		7/13/2017
	109	5 Kitc	Frag	Glass	Curved		Brown			3.5		7/13/2017
	109	1 Kitc	Frag	Glass	Curved		Brown		Molded ridge	1.3		7/13/2017

FS#	Count	Group	Class	Material	Туре	Variety	Color	Element	Decoration	Weight (g) Dimension	Remarks	Bag Date
1	.09	1 Kitc	Frag	Glass	Curved			Neck/Shou	Molded ridge	3.1		7/13/2017
1	.10	3 Arch	Frag	Glass	Flat	Window	Clear Turqu	uoise		3.3		7/13/2017
1	.10	1 Kitc	Frag	Glass	Curved		Clear light	green		1.2		7/13/2017
1	.10	6 Kitc	Frag	Glass	Curved		Brown			5.4		7/13/2017
1	.10	2 Kitc	Frag	Glass	Curved		Blue			1.6		7/13/2017
1	.10	1 Kitc	Frag	Glass	Curved		Green			1.2		7/13/2017
1	.10	19 Kitc	Frag	Glass	Curved		Clear			15.5		7/13/2017
1	.10	1 Kitc	Frag	Glass	Curved		Brown			1.6	Flat on one side	7/13/2017
									Molded texture			
1	.10	1 Kitc	Frag	Glass	Curved		Brown		and ridges	2.7		7/13/2017
1	.10	1 Kitc	Frag	Glass	Curved		Blue		Molded ridge	1.9		7/13/2017
1	.10	1 Kitc	Frag	Glass	Curved		Clear		Molded ridge	0.8	Mold seam?	7/13/2017
1	.10	1 Kitc	Frag	Glass	Curved		Clear		Molded ridge	2.7		7/13/2017
									Frosted, molded			
	.10	1 Kitc	Frag	Glass	Curved		Clear Frost	ed	ridges	1.9	Getting Victoria	7/13/2017
1	.10	1 Kitc	Frag	Glass	Curved		Clear		Molded ridge	2.2	Rim?	7/13/2017
											Geometric ridges, leaded	
1	.10	1 Kitc	Frag	Glass	Curved		Clear		Molded ridges	7.6	glass?	7/13/2017
			_	ALAM-MORES			V250-201-001-0		Molded ridge,			
	.10	1 Kitc	Frag	Glass	Curved		Clear	Base?	letters?	0.6		7/13/2017
	.10	1 Kitc	Frag	Glass	Curved		Clear				Flat on one side	7/13/2017
	.10	1 Kitc	Frag	Glass	Curved		Clear	22	Molded ridges	2.8	Flat on one side, neck?	7/13/2017
	.10	1 Kitc	Frag	Glass	Curved		Clear	Rim	Molded ridges	1.3		7/13/2017
	.10	1 Kitc	Frag	Glass	Curved		Milky	Rim		0.5		7/13/2017
	.10	1 Kitc	Frag	Glass	Curved		Clear	Shoulder		1	Possibly corner piece	7/13/2017
	.10	1 Kitc	Frag	Glass	Curved		Clear	Base?	Molded ridge	1.1		7/13/2017
	.10	1 Kitc	Frag	Glass	Curved		Clear		Molded texture	0.3		7/13/2017
	.10	1 Kitc	Frag	Glass	Curved		Clear	el 11	Molded ridge	0.3		7/13/2017
	.10	1 Kitc	Frag	Glass	Curved		Clear	Shoulder c	Molded ridge	0.1		7/13/2017
91	.10	1 Kitc	Frag	Glass	Curved		Clear		Molded ridges "O", molded	0.7		7/13/2017
1	.10	1 Kitc	Frag	Glass	Curved		Clear		ridge	0.3		7/13/2017
1	.10	1 Kitc	Frag	Ceramic	Stoneware	Lead glaze		n		13.8		7/13/2017
	.10	1 Misc	Frag	Metal	Tube		Black/Red			10.5		7/13/2017
	.10	1 Misc	Frag	UID	UID		Black			2	Graphite dowel?	7/13/2017
	.11	2 Arch	Frag	Ceramic	Brick	WWW. 20	2007 - 2000 1			3.5		7/13/2017
	.11	1 Arch	Frag	Glass	Flat	Window	Clear Turq			0.8		7/13/2017
	.11	1 Arch	Frag	Glass	Flat	Window	Clear Turq				Thick	7/13/2017
	.11	1 Arch	Frag	Glass	Flat	Window	Clear Turq	uoise		4.5		7/13/2017
	.11	1 Arch	Frag	Iron	Nail					0.6		7/13/2017
1	.11	1 Misc	Frag	Iron	UID	Flat				0.9		7/13/2017

FS#	Count	Group	Class	Material	Туре	Variety	Color	Element	Decoration	Weight (g) Dimens	ion Remarks	Bag Date
	111	1 Kitc	Frag	Glass	Curved		Green			0.2		7/13/2017
	111	2 Kitc	Frag	Glass	Curved		Clear			3.9		7/13/2017
	111	3 Kitc	Frag	Glass	Curved		Brown			3.7		7/13/2017
	111	1 Kitc	Frag	Glass	Curved		Clear		"SC"	3.4	Probably spelled "MASON"	7/13/2017
	111	1 Kitc	Frag	Glass	Curved		Clear		"MB" "M"	1.3		7/13/2017
	111	1 Kitc	Frag	Glass	Curved		Clear		Molded ridge	1		7/13/2017
	111	1 Kitc	Frag	Glass	Curved		Clear		Shoulder	1.3		7/13/2017
	111	1 Kitc	Frag	Glass	Curved		Clear		Molded ridge	0.4	Base?	7/13/2017
	111	1 Kitc	Frag	Glass	Curved		Clear		Molded corner	2.9		7/13/2017
									Bevelled pyramid			
	111	1 Kitc	Frag	Glass	Curved		Clear		shape	0.3		7/13/2017
	111	7 Misc	Frag	Iron	UID					4.6		7/13/2017
	111	1		Coal						0.3		7/13/2017
	112	13 Arch	Frag	Glass	Flat		Clear Turqu	uoise		16.1		7/18/2017
	112	1 Arch	Frag	Ceramic	Brick	Drainpipe				3.4		7/18/2017
	112	1 Arch	Frag	Iron	Staple?					4		7/18/2017
	112		Frag		Nails					18.9		7/18/2017
	112	2 Kitc	Frag	Ceramic	Whiteware		White			4		7/18/2017
	112		Frag	Glass	Curved		Clear	Rim/Neck/	Shoulder	5.9		7/18/2017
	112	4 Kitc	Frag	Glass	Curved		Clear			29.5		7/18/2017
	112	1 Kitc	Frag		Curved			Base		3.6		7/18/2017
		11 Kitc			Curved		Clear			12.3	Multiple thicknesses	7/18/2017
	112	2 Kitc	(2) (2) (2) (2) (2) (2) (2) (2) (2) (2)		Curved		Milky			1.9		7/18/2017
	112		7.100.0 - 0	Glass	Curved		Brown			1.3		7/18/2017
	112		Frag		Curved		Brown	Shoulder co		3.8		7/18/2017
	112		Frag		Curved		Clear		Molded ridge	0.8		7/18/2017
	112	1 Kitc	Frag		Curved			Rim/Shoule	Molded ridge	0.7		7/18/2017
	112	1 Kitc	Frag		Curved		Clear		Molded ridge	0.6		7/18/2017
	112	1 Kitc	Frag		Curved			Rim	_ =====================================	0.5		7/18/2017
	112	1 Misc			Flexible		White		Molded texture	0.1		7/18/2017
	112	1 Misc	Frag		UID					6.4		7/18/2017
	112			Iron/Ceran						43.3	Iron squared bit in brick	7/18/2017
	112		Frag		Spalls					1.1		7/18/2017
	112	3		Coal						216.5		7/18/2017
	112	3		Slag						15.3		7/18/2017
			Frag		Nails			-2-2		24.8		7/18/2017
	113		Frag		Curved		Electric Cle	ar Blue		1.1		7/18/2017
	113	1 Kitc	Frag	Glass	Curved		Clear			7.5		7/18/2017
									Molded rounded			
	113	1 Kitc	Frag	Glass	Curved		Clear		ridge	0.7		7/18/2017

FS#	Count	Group	Class	Material	Туре	Variety	Color	Element	Decoration	Weight (g) D	Dimension Remarks	Bag Date
											Drawing of Devil, "PLUTO"	
	113	1 Kitc	Frag	Glass	Curved		Clear Gree	e Base	Molded	36.9	"231" "O"	7/18/2017
	113	1 Misc	Frag	Plastic	Flexible		White		Molded texture	0.1		7/18/2017
	113	3		Rocks	Granite					48.8		7/18/2017
	113	1		Coal						5.2		7/18/2017
	113	1		Slag						0.5		7/18/2017
	114	4 Arch	Frag	Concrete						659		7/18/2017
	114	1 Arch	Frag	Ceramic	Brick					1.4		7/18/2017
	114	7 Arch	Frag	Iron	Nails					8.2		7/18/2017
	114	1 Arch	Frag	Mortar	White		White			0.1		7/18/2017
	114	1 Arch	Frag	Glass	Flat	Window	Clear Turc	quoise		0.7		7/18/2017
	114	1 Arch	Frag	Glass	Flat	Window	Clear			0.4		7/18/2017
			Construction									
	114	1 Arch	Hardware	Metal	Towel rod	fixture				77.9		7/18/2017
									Molded ridge,			
	114	1 Kitc	Frag	Glass	Curved		Blue	Corner	"M"	2.9	"M" forms on refit	7/18/2017
	114	2 Kitc	Frag	Glass	Curved		Clear			1.9		7/18/2017
	114	1 Kitc	Frag	Glass	Curved		Clear		Molded ridge	0.8		7/18/2017
	114	1 Kitc	Frag	Glass	Curved		Clear		Molded ridge	2		7/18/2017
	114	1 Kitc	Frag	Glass	Curved		Clear	Base	Molded ridge	5.6		7/18/2017
	114	1 Kitc	Frag	Glass	Curved		Clear	Rim		1.7		7/18/2017
	114	1 Acti	Frag	Plastic	Brittle	Plant tag	White/Bla	ck/Yellow	Text	.1>x		7/18/2017
	114	1 Misc	Frag	Plastic	Brittle		Buff	Shoulder		0.1		7/18/2017
	114	3 Misc	Frag	Plastic	Brittle		Grey	Corner	Molded ridge	0.1		7/18/2017
	114	4		Coal						15.5		7/18/2017
	114	1		Rock						3.8		7/18/2017
	115	1 Arch	Frag	Glass	Flat	Window	Clear Gree	en/Turquois	e	1.9		7/18/2017
	115	8 Arch	Frag	Iron	Nails					7.2		7/18/2017
	115	1 Kitc	Frag	Metal	Twist cap		Black			3.4		7/18/2017
	115	1 Kitc	Frag	Glass	Curved		Clear			0.5		7/18/2017
	115	1 Kitc	Frag	Glass	Curved		Clear		Molded ridge	0.4		7/18/2017
	115	2 Acti	Frag	Plastic	Brittle	Plant tag	Buff			0.2		7/18/2017
	115	1		Rock	Pebble					1.5		7/18/2017
	116	1 Arch	Frag	Ceramic	Brick					5.5		7/18/2017
	116	1 Arch	Frag	Iron	Nail					1.7		7/18/2017
	116	1 Kitc	Frag	Ceramic	Whiteware	e	White	Rim		1.3		7/18/2017
	116	2 Kitc	Frag	Glass	Curved		Clear			1.2		7/18/2017
	116	1 Kitc	Frag	Glass	Curved		Clear		"UART"	14.6		7/18/2017
	116	10 Misc	Frag	Plastic	Brittle		White/Bu	ff	Molded ridges	0.8		7/18/2017
	116	1 Misc	Frag	Plastic	Brittle	Tube	White			0.2		7/18/2017
	116	1 Misc	Frag	Plastic	Brittle		Red		Molded ridges	0.4		7/18/2017

FS#	Count	Group	Class	Material	Type	Variety	Color	Element	Decoration	Weight (g) Dimension	Remarks	Bag Date
	116	1 Misc	Frag	Plastic	Flexible		White	711/2011/1/7/2020		0.1		7/18/2017
	116 x	Misc	Frag	Iron	Spalls					0.6		7/18/2017
	116	1		Rock	Granite					25.5		7/18/2017
	116	3		Slag	o. a.i.i.e					5.9		7/18/2017
	117	1 Arch	Frag	Ceramic	Brick					9.8		7/18/2017
	117	1 Kitc	Frag	Metal		Can lid				7.8		7/18/2017
	117	2 Kitc	Frag	Glass	Curved		Clear			2.2		7/18/2017
	117	1 Kitc	Frag	Glass	Curved		Clear	Base	Molded ridges	16.5		7/18/2017
	117	1 Kitc	Frag	Glass	Curved		Brown	Base?	Molded ridges	1.5		7/18/2017
												.,
									A inset in			
	117	1 Kitc	Frag	Glass	Curved		Milky		another A design	1.1		7/18/2017
	118	1 Arch	Frag	Ceramic	Brick					12.7		7/18/2017
	118	3 Arch	Frag	Iron	Nails					5.8		7/18/2017
	118	1 Arch	Frag	Mortar	White		White			20.2		7/18/2017
	118	1 Kitc	Frag	Ceramic	Whiteware	<u> </u>	White	Rim		10.1		7/18/2017
	118	1 Kitc	Frag	Ceramic	Whiteware		White			0.5		7/18/2017
	118	1 Kitc	Frag	Glass	Curved		Clear			0.6		7/18/2017
	118	2 Misc	Frag	Plastic	Brittle		Grey		Molded ridge	0.1		7/18/2017
	119	1 Arch	Frag	Iron	Nail					4.2		7/18/2017
	120	3 Arch	Frag	Ceramic	Brick					3.7		7/18/2017
	120	1 Arch	Frag	Iron	Nail					6.7		7/18/2017
	121	1 Arch	Frag	Ceramic	Brick					0.3		7/18/2017
									Text, recycling			
	121	1 Misc	Frag	Plastic	Flexible	Wrapper	White/Blu	e	symbol	.1>x		7/18/2017
	121	1		Slag						5.1		7/18/2017
	122	1 Arch	Frag	Ceramic	Brick					0.9		7/18/2017
	122	1 Misc	Frag	Plastic	Brittle		Black		Molded texture	0.4		7/18/2017
	123	1 Arch	Frag	Glass	Flat	Window	Clear			1.2		7/18/2017
	123	1 Arch	Frag	Linoleum	?	?	White with	n black spec	cks	0.2		7/18/2017
	123	1 Kitc	Frag	Ceramic	Stoneware	Lead-glaze	Light Blue		Molded pattern	16.6	Flowerpot? Acti category?	7/18/2017
	123	1 Kitc	Frag	Glass	Curved		Green			1.6		7/18/2017
	123	1 Kitc	Frag	Glass	Curved		Milky		Molded ridge	0.5		7/18/2017
	123	1 Kitc	Frag	Glass	Curved		White			0.6		7/18/2017
											Very damaged and	
	123	1 Kitc	Frag	Glass	Curved		Clear	Rim	Molded ridges	9.8	corroded	7/18/2017
		12 Kitc	Frag	Glass	Curved		Clear			17.8		7/18/2017
	123	1 Kitc	Frag	Glass	Curved		Clear pink	Base		8.2		7/18/2017
	123	1 Kitc	Frag	Glass	Curved		Clear	Rim		3.1	Surface pocked	7/18/2017
											Corner just barely	
	123	1 Kitc	Frag	Glass	Curved		Brown	Base?		3.7	preserved	7/18/2017

FS#	Count	Group	Class	Material	Type	Variety	Color	Element	Decoration	Weight (g)	Dimension R	Remarks	Bag Date
	123	4 Kitc	Frag	Glass	Curved	Sacrato do Ex	Brown			5.7			7/18/2017
	123	1 Kitc	Frag	Glass	Curved		Brown		Molded texture	0.6			7/18/2017
									Molded ridge				
	123	1 Kitc	Frag	Glass	Curved		Clear		and texture	2.1			7/18/2017
	123	1 Kitc	Frag	Glass	Curved		Clear		Molded ridge	0.3			7/18/2017
	123	1 Kitc	Frag	Glass	Curved		Clear		Molded ridges	0.5	Т	rapezoidal profile	7/18/2017
	123	1 Acti	Frag	Plastic	Brittle	Plant tag	White/Bla	ck/Blue	"FRISBEE"	0.1	H	Half a sun symbol	7/18/2017
	123	1 Misc	Frag	Plastic	Brittle		Slate Gree	n	Molded ridge	0.1			7/18/2017
	123	1		Rock	Shiny grey					1.7			7/18/2017
	123	1		Slag						0.2			7/18/2017
	124	2 Arch	Frag	Ceramic	Brick		White			1.6			7/18/2017
	124	1 Arch	Frag	Iron	Nail					1.1			7/18/2017
:	124	1 Arch	Frag	Glass	Flat	Window	Clear Turq	uoise		1.3			7/18/2017
											R	Refit two pieces, one with	
	124	2 Kitc	Frag	Glass	Curved	Bottle?	Clear		Rim/neck	5.3	r	im	7/18/2017
	124	2 Kitc	Frag	Glass	Curved		Brown			2.1			7/18/2017
	124	1 Kitc	Frag	Glass	Curved		Clear		Molded ridge	2.2			7/18/2017
	124	8 Kitc	Frag	Glass	Curved		Clear			10.2			7/18/2017
	124	1 Kitc	Frag	Glass	Curved		Clear		Molded ridge	2.4			7/18/2017
	124	1 Kitc	Frag	Glass	Curved		Milky		Molded ridge	0.6			7/18/2017
	124	1 Kitc	Frag	Glass	Curved		Brown		Moded ridge?	1.3			7/18/2017
	124	1 Kitc	Frag	Ceramic	Whiteware	Painted	White/Bur		Two red streaks	0.5			7/18/2017
	124	1 Misc	Frag	Plastic	Brittle		Brown	Base		0.6			7/18/2017
	124	1 Misc	Frag	Plastic	Brittle		Slate Gree	n	Molded ridge	0.1			7/18/2017
	124	1 Misc	Frag	Plastic	Brittle		Grey		Molded ridge	0.1			7/18/2017
	124	1 Misc	Frag	Plastic	Brittle		Black		Molded ridge	0.1			7/18/2017
	124	1		Rock	Granite					0.8			7/18/2017
	124	1		Coal						2.4			7/18/2017
	124	1	_	Slag						4.4			7/18/2017
	125	7 Kitc	Frag	Glass	Curved		Clear			4.1			7/18/2017
	4.05	4 17	F	-			Cl	2		4.0		/ery thick, very tumbled,	7/40/2047
	125	1 Kitc	Frag	Glass	Curved		Clear	?		1.8	С	an't tell what it is	7/18/2017
	125	1 Kitc	Frag	Glass	Curved		Brown	Neck?	Molded ridge	2.5			7/18/2017
	125	1 Kitc	Frag	Ceramic	Whiteware	2	White		Molded ridge	0.5			7/18/2017
	125	2 Misc	Frag	Plastic	Brittle		White		Moldod sides	0.1			7/18/2017
	125	1 Micc	Erag	Plastic	Flexible		Clear		Molded ridge and texture	.1>x			7/10/2017
	125 126	1 Misc 4 Arch	Frag Frag	Ceramic	Brick		clear		and texture	.1>x 5.5			7/18/2017 7/18/2017
	126 126	7 Kitc	Frag	Glass	Curved		Clear			3.4			7/18/2017
	126	1 Kitc	Frag	Glass	Curved		Clear		Molded ridges	1.4			7/18/2017
	120	I KILL	iidg	GIGSS	curveu		Clear		Wichaed Huges	1.4			//10/201/

FS#	Count	Group	Class	Material	Туре	Variety	Color		Decoration Incised line,	Weight (g)	Dimension Remarks	Bag Date
	126	1 Kitc	Frag	Glass	Curved		Clear		molded ridges	0.6		7/18/2017
											Refit, Encore Garden Mui	
	126	2 Acti	Frag	Plastic	Brittle	Plant tag	Multi		Text, photo	0.9	tag	7/18/2017
	126	1 Misc	Frag	Plastic	Brittle		Grey			3		7/18/2017
	126	1 Misc	Frag	Plastic	Brittle		White/Buf	f	Molded texture	0.2		7/18/2017
	126	2 Misc	Frag	Plastic	Brittle		Grey			0.1		7/18/2017
	126	1 Misc	Frag	Plastic	Flexible		Black			.1>x		7/18/2017
	126	1		Rock	Shiny grey					6.8		7/18/2017
	126	1		Slag						0.4		7/18/2017
	127	2 Arch	Frag	Ceramic	Brick					9.3		7/18/2017
	127	1 Arch	Frag	Mortar	Sandy					3.1		7/18/2017
	127	1 Arch	Frag	Iron	Nail					2.3		7/18/2017
	127	1 Kitc	Frag	Glass	Curved		Green			1		7/18/2017
	127	3 Kitc	Frag	Glass	Curved		Clear			1.3		7/18/2017
	127	1 Kitc	Frag	Glass	Curved		Clear		Molded ridge	0.5		7/18/2017
									Molded ridge			
	127	1 Kitc	Frag	Glass	Curved		Clear		and texture	9.2		7/18/2017
									"PEPSI", molded			
	127	1 Kitc	Frag	Glass	Curved		Clear		ridges	5.6		7/18/2017
	127	1 Misc	Frag	Plastic	Brittle		Grey		Molded ridge	0.1		7/18/2017
	127	1 Misc	Frag	Plastic	Flexible		Black			0.1		7/18/2017
	128	1 Arch	Frag	Ceramic	Brick					1		7/18/2017
	128	2 Arch	Frag	Iron	Nails					17.7		7/18/2017
	128	1 Misc	Frag	Iron	UID	Flat				0.2		7/18/2017
	128	1 Arch	Frag	Glass	Flat		Clear			0.4		7/18/2017
	128	1 Arch	Frag	Glass	Flat		Clear			1.6		7/18/2017
	128	1 Arch	Frag	Glass	Flat		Clear Turq	uoise		0.8		7/18/2017
	128	1 Kitc	Frag	Ceramic	Whiteware	2	White	Rim		0.6		7/18/2017
	128	1 Kitc	Frag	Ceramic	Whiteware	2	White			1		7/18/2017
	128	7 Kitc	Frag	Glass	Curved		Clear			2.8		7/18/2017
	128	1 Kitc	Frag	Glass	Curved		Clear Gree	n Tint		0.8		7/18/2017
	128	1 Kitc	Frag	Glass	Curved		Clear	Base		2.5		7/18/2017
	128	1 Kitc	Frag	Glass	Curved		Clear		Molded ridge Molded ridges,	3.6		7/18/2017
	128	1 Kitc	Frag	Glass	Curved		Clear	Neck/Shou		5		7/18/2017
	128	1 Kitc	Frag	Glass	Curved		Clear		Molded ridge	1.7		7/18/2017
	128	1 Kitc	Frag	Glass	Curved		Clear		Molded ridge	0.4		7/18/2017
	128	1 Kitc	Frag	Glass	Curved		Clear		Molded ridge "NEU" "U.S.A."	9.1		7/18/2017
	128	1 Kitc	Frag	Glass	Curved		Clear	Base	"9"	2.5		7/18/2017

FS#	Count	Group	Class	Material	Type	Variety	Color	Element	Decoration	Weight (g) Dime	ension Remarks	Bag Date
	128	1 Misc	Frag	Plastic	Brittle		Green			0.4		7/18/2017
	128	1 Misc	Frag	Plastic	Flexible		Clear			.1>x		7/18/2017
	130	2 Arch	Frag	Iron	Nails					4.4		7/18/2017
	130	2 Kitc	Frag	Glass	Curved		Clear			1.8		7/18/2017
	130	1 Kitc	Frag	Glass	Curved		Milky	Rim		4.8		7/18/2017
									Molded texture,			
	130	1 Kitc	Frag	Glass	Curved		Clear		"S"	6.8		7/18/2017
	130	1 Kitc	Frag	Glass	Curved		Clear	Base of Ha	***	11.5	Pretty beaten up	7/18/2017
	130	1 Kitc	Frag	Ceramic	Whiteware		White			1		7/18/2017
	130	1 Misc	Frag	Plastic	Brittle		Buff	Rim	Molded edges	0.5		7/18/2017
	130	1		Slag						0.6		7/18/2017
	131	4 Kitc	Frag	Glass	Curved		Clear			5.1		7/18/2017
	131	1 Kitc	Frag	Glass	Curved		Clear	Base	Molded texture	9.7		7/18/2017
	131	1 Kitc	Frag	Glass	Curved		Clear		Molded ridge	0.5		7/18/2017
	131	1 Kitc	Frag	Glass	Curved		Green			1.3		7/18/2017
	131	1 Kitc	Frag	Ceramic	Whiteware		White	Base?		4		7/18/2017
	131	1 Misc	Frag	Plastic	Brittle		Black			0.2		7/18/2017
	131 x	Misc	Frag	Iron	Spalls	Flat				2.5		7/18/2017
	132	1 Arch	Frag	Ceramic	Brick					0.9		7/18/2017
	132	2 Kitc	Frag	Iron	Nails					4		7/18/2017
	132	1 Kitc	Frag	Metal	Cutlery	Silverware				9.8		7/18/2017
	132	1 Kitc	Frag	Glass	Curved		Milky			4.8		7/18/2017
	132	5 Kitc	Frag	Glass	Curved		Brown			3.4		7/18/2017
	132	1 Kitc	Frag	Glass	Curved		Brown	Base/Shou	lder	8.9		7/18/2017
	132	1 Kitc	Frag	Glass	Curved		Brown	Rim	Molded ridges	1.9		7/18/2017
									Raised pretzel-			
	132	2 Kitc	Frag	Glass	Curved		Clear		like pattern	5.4		7/18/2017
	132	4 Kitc	Frag	Glass	Curved		Clear			1.3		7/18/2017
	132	1 Kitc	Frag	Glass	Curved		Clear		Molded ridges	0.7	Base?	7/18/2017
	132	1 Kitc	Frag	Glass	Curved		Clear		Molded ridges	2.4		7/18/2017
	132	1 Kitc	Frag	Ceramic	Whiteware	Marble gla	White/Buf	Base/Rim		4.2		7/18/2017
	132	1 Kitc	Frag	Ceramic	Whiteware		White	Base		3.6		7/18/2017
	132	1 Misc	Frag	Plastic	Brittle		Milky	Base		0.3		7/18/2017
											Plastic spoon handle?	
	132	1 Misc	Frag	Plastic	Brittle		White		Raised edge	0.4	Teething toy?	7/18/2017
	132	4 Misc	Frag		Brittle		Blue			0.1		7/18/2017
	132	3 Misc	Frag	Plastic	Brittle		Dark Greer	1	Molded edges	0.3		7/18/2017
	132	1		Rock	Granite					1		7/18/2017
	133	1 Acti	Frag	Plastic	Brittle	Plant tag	Multi		Text and photo	0.1		7/19/2017
	134	3 Arch	Frag	Ceramic	Brick					6.2		7/19/2017
	134	1 Arch	Frag	Glass	Flat	Window				0.3		7/19/2017

FS#	Count	Group	Class	Material	Type	Variety	Color	Element	Decoration	Weight (g) Dim	ension Remarks	Bag Date
1	134	1 Arch	Frag	Mortar	Sandy					55.2		7/19/2017
1	134	6 Arch	Frag	Linoleum	?		Red/Black			14	Burned?	7/19/2017
1	134	13 Arch	Frag	Iron	Screw/Wa	Square was	sher			23.9		7/19/2017
1	134	1 Kitc	Frag	Metal	Bottlecap	Pepsi	Red/White	e/Blue		1.8		7/19/2017
1	134	2 Kitc	Frag	Glass	Curved		Milky			3		7/19/2017
1	134	1 Kitc	Frag	Glass	Curved		Milky		Molded ridge	0.6		7/19/2017
1	134	1 Kitc	Frag	Glass	Curved		Brown			4.6		7/19/2017
1	134	2 Kitc	Frag	Glass	Curved		Clear		Molded ridge	9.7		7/19/2017
1	134	1 Kitc	Frag	Glass	Curved		Frosty			0.3		7/19/2017
1	134	1 Kitc	Frag	Glass	Curved		Clear		Molded texture	1.1		7/19/2017
1	134	1 Kitc	Frag	Glass	Curved		Clear		Molded letters	2.2		7/19/2017
1	134	4 Kitc	Frag	Glass	Curved		Clear			3.5		7/19/2017
1	134	1 Kitc	Frag	Glass	Curved		Clear		Molded ridge	1.1		7/19/2017
1	134	1 Acti	Frag	Fabric	Landscape		Black			0.5		7/19/2017
1	134	1 Misc	Frag	Plastic	Brittle		Black	Rim		0.6		7/19/2017
	134	6		Coal						19.4		7/19/2017
1	135	1 Arch	Frag	Glass	Flat	?	Clear	Bevelled e	dge	0.5		7/19/2017
1	135	4 Kitc	Frag	Glass	Curved		Clear			4.9		7/19/2017
1	135	1 Kitc	Frag	Glass	Curved		Clear		Molded ridge	0.5		7/19/2017
	135	1 Kitc	Frag	Glass	Curved		Clear		Molded ridge	1.3		7/19/2017
1	135	1 Kitc	Frag	Glass	Curved		Milky	Base	"PORC"	2.7		7/19/2017
1	136	1 Misc	Frag	Plastic	Brittle		Slate Gree	n		.1>x		7/19/2017
1	137	1 Arch	Frag	Ceramic	Brick					0.3		7/19/2017
1	137	2 Arch	Frag	Iron	Nail					5.8		7/19/2017
1	137	1 Arch	Frag	Glass	Flat		Clear Turq	uoise		4.4		7/19/2017
1	137	1 Arch	Frag	Glass	Flat		Clear			1	Thicker	7/19/2017
1	137	1 Arch	Frag	Glass	Flat		Clear			0.3	Thinner	7/19/2017
1	137	1 Kitc	Frag	Ceramic	Whiteware	!	White	Base?		3.4		7/19/2017
1	137	1 Kitc	Frag	Ceramic	Majolica		Teal			0.2		7/19/2017
3	137	1 Kitc	Frag	Glass	Curved		Clear	Base?		1.6		7/19/2017
1	137	1 Kitc	Frag	Glass	Curved		Clear		Molded ridge	2.4	Rim?	7/19/2017
1	137	3 Kitc	Frag	Glass	Curved		Clear			3.3		7/19/2017
1	137	1 Misc	Frag	Metal						1.1	Can lid	7/19/2017
	137	1			Shiny grey					0.7		7/19/2017
1	138	1 Arch	Frag	Ceramic	Brick					0.7		7/19/2017
1	138	10 Kitc	Frag	Glass	Curved		Clear			7.8		7/19/2017
:	138	1 Kitc	Frag	Glass	Curved		Clear	Handle		10.7		7/19/2017
	138	1 Kitc	Frag	Glass	Curved		Clear		"GES" "REG"	3.4		7/19/2017
1	138	1 Kitc	Frag	Glass	Curved		Clear	Rim	Molded ridge	4.5		7/19/2017
1	138	1 Kitc	Frag	Glass	Curved		Clear		Seam ridge	3.1		7/19/2017
1	138	1 Kitc	Frag	Glass	Curved		Clear		Molded ridge	0.7		7/19/2017

FS#	Count	Group	Class	Material	Type	Variety	Color	Element	Decoration	Weight (g) Dimension	Remarks	Bag Date
	138	1 Kitc	Frag	Glass	Curved		Clear		Molded ridge	0.2		7/19/2017
	138	1 Kitc	Frag	Glass	Curved		Green			0.6		7/19/2017
	138	1 Kitc	Frag	Glass	Curved		Blue			0.5		7/19/2017
	138	1 Kitc	Frag	Glass	Curved		Blue	Edge?	Bevelling	0.5	Bevelling, stain glass?	7/19/2017
	138	1 Kitc	Frag	Ceramic	Whiteware	2	White			2.7		7/19/2017
											Seam holes, tough artificial	
	138	1 Clot	Frag	Fabric	?		Grey			0.2	material	7/19/2017
	138	4 Misc	Frag	Plastic	Flexible		Black			2	Gardening?	7/19/2017
	138	2		Slag						0.5		7/19/2017
	139	1 Arch	Frag	Mortar	Sandy					15.9		7/19/2017
	139	1 Arch	Frag	Ceramic	Brick	Drainpipe	Brown	Rim		81.4		7/19/2017
	139	1 Kitc	Frag	Ceramic	Whiteware	2	White			0.5		7/19/2017
	139	1 Kitc	Frag	Glass	Curved		Clear			0.8	Tumbled	7/19/2017
	139	3 Kitc	Frag	Glass	Curved		Brown			1.6		7/19/2017
	139	1 Kitc	Frag	Glass	Curved		Brown		Molded ridge	0.6		7/19/2017
	139	1 Kitc	Frag	Glass	Curved		Brown		Molded ridge	2.6		7/19/2017
	140	1 Arch	Frag	Iron	Nail					2.8		7/19/2017
	140	1 Arch	Frag	Iron	Wire					29.6		7/19/2017
	140	4 Arch	Frag	Ceramic	Brick	Drainpipe				4.9		7/19/2017
	140	1 Arch	Frag	Ceramic	Whiteware	2	White	Base		1.7	Plate?	7/19/2017
	140	3 Kitc	Frag	Glass	Curved		Brown			4.8		7/19/2017
	140	1 Kitc	Frag	Glass	Curved		Clear	Base		2		7/19/2017
	140	6 Kitc	Frag	Glass	Curved		Clear			7.1		7/19/2017
	140	2 Misc	Frag	Plastic	Brittle		Green		Molded edge	0.3		7/19/2017
	141	1 Arch	Frag	Ceramic	Brick	Drainpipe				0.5		7/19/2017
	141	1 Arch	Frag	Glass	Flat	Window	Clear Turq	uoise		0.2		7/19/2017
	141	2 Arch	Frag	Iron	Nail?					2.7		7/19/2017
	141	7 Arch	Frag	Glass	Curved		Clear			10.9		7/19/2017
	141	1 Arch	Frag	Glass	Curved		Clear		Molded ridge	1.2	Milk jug?	7/19/2017
	141	12 Misc	Frag	Plastic	Flexible		Clear			1.4		7/19/2017
	141	2		Coal						25.3		7/19/2017
	141	1		Slag						0.8		7/19/2017
	142	1 Arch	Frag	Glass	Flat	Window	Clear			1.5	Thinner	7/19/2017
	142	1 Arch	Frag	Glass	Flat	Window	Clear			0.8	Thicker	7/19/2017
	144	1 Kitc	Frag	Glass	Curved		Blue			0.8		7/19/2017
	144	2 Kitc	Frag	Glass	Curved		Clear			1		7/19/2017
	144	1 Kitc	Frag	Glass	Curved		Clear		Molded ridges	2.8		7/19/2017
	144	2 Misc	Frag	Plastic	Flexible		Silver			0.3		7/19/2017
	144	2 Misc	Frag	Plastic	Brittle		Grey			0.1		7/19/2017
	144	1 Misc	Frag	Plastic	Brittle		Black			1		7/19/2017
	145	1 Kitc	Frag	Glass	Curved		Clear	Base		4.7		7/19/2017

FS#	Count	Group	Class	Material	Type	Variety	Color	Element	Decoration	Weight (g) Dimension	n Remarks	Bag Date
	145	3 Kitc	Frag	Glass	Curved		Clear			1.6		7/19/2017
	145	2 Kitc	Frag	Glass	Curved		Brown			2.9		7/19/2017
	146	5 Arch	Frag	Glass/Iron	Flat	Window	Clear Turq	uoise		46.6		7/19/2017
	146	1 Misc	Frag	Metal	Wire		Silver			2.7		7/19/2017
	146	6 Kitc	Frag	Glass	Curved		Clear			4.2		7/19/2017
	146	1 Kitc	Frag	Glass	Curved		Clear		Molded ridge	2.7		7/19/2017
	146	1 Kitc	Frag	Glass	Curved		Brown			0.5		7/19/2017
	147	1 Kitc	Frag	Glass	Curved		Green		Molded ridge	0.4		7/19/2017
	148	2 Arch	Frag	Iron	Nail					7.3		7/19/2017
	148	1 Arch	Frag	Ceramic	Brick	Drainpipe				34.6		7/19/2017
	148	3 Arch	Frag	Glass	Flat	Window				1.4		7/19/2017
	148	5 Kitc	Frag	Glass	Curved		Clear			2.7		7/19/2017
	148	1 Kitc	Frag	Glass	Curved		Clear	Base?	Molded ridge	1.4		7/19/2017
	148	1 Kitc	Frag	Glass	Curved		Clear	Rim	Molded ridge	1.5		7/19/2017
	148	1 Kitc	Frag	Glass	Curved		Clear		Molded ridge	0.5		7/19/2017
	148	1 Kitc	Frag	Glass	Curved		Brown			0.6		7/19/2017
	149	2 Arch	Frag	Iron	Nails					4.5		7/19/2017
	149	2 Arch	Frag	Glass	Flat	Window	Clear			1.4		7/19/2017
	149	1 Kitc	Frag	Glass	Curved		Clear		Molded texture	2.4		7/19/2017
	149	2 Kitc	Frag	Glass	Curved		Brown			1		7/19/2017
	149	1 Kitc	Frag	Metal	Can		Red/Silver			12		7/19/2017
	149	1 Misc	Frag	Plastic	Brittle		Buff	Rim		0.5		7/19/2017
									Textured pink			
	149	1 Misc	Frag	Plastic	Brittle		Red/Pink		side	0.1		7/19/2017
	150	6 Arch	Frag	Iron	Nails					16.9		7/19/2017
	151	2 Arch	Frag	Iron	Nails					32		7/19/2017
	152	1 Arch	Frag	Ceramic/N	Brick/Sand	y				15.1		7/19/2017
	152	1 Arch	Frag	Ceramic	Brick					1.3		7/19/2017
	152	1 Arch	Frag	Mortar	Sandy					1		7/19/2017
			Construction									
	152	1 Arch	Hardware	Metal/Iron	Bump plate	e/screw	Black			9.5		7/19/2017
			Construction									
	152	3 Arch	Hardware	Iron	Screws					11.4		7/19/2017
			Construction								Very small, probaby for a	
	152	1 Arch	Hardware	Metal	Screw					0.6	toy or something	7/19/2017
	152	1 Arch	Frag	Rock/Mort	Granite/Sa	ndy				2.7		7/19/2017
	152	9 Arch	Frag	Iron	Nails					38		7/19/2017
	152	3 Arch	Frag	Iron	UID					95.3	Hinges?	7/19/2017
	152	1 Arch	Frag	Iron	Handle?					7	One end threaded	7/19/2017
	152	1 Arch	Frag	Iron	Handle?					7.7	Bent into a stair shape	7/19/2017
	152	2 Arch	Frag	Iron	UID					17.7		7/19/2017

FS#	Count	Group	Class	Material	Type	Variety	Color	Element	Decoration	Weight (g) Dimension	Remarks	Bag Date
	152	2 Kitc	Frag	Iron	Bottlecap					3.3		7/19/2017
	152	1 Kitc	Frag	Glass	Curved		Clear		Molded ridge	1.8		7/19/2017
	152	1 Kitc	Frag	Glass	Curved		Clear		Molded ridge	0.3		7/19/2017
	152	10 Kitc	Frag	Glass	Curved		Clear			2.8	Many very thin pieces	7/19/2017
	152	1 Kitc	Frag	Ceramic	?		Light Blue	2		3	Tile?	7/19/2017
	152 x	Misc	Frag	Iron	Spalls					2.5		7/19/2017
	152	1 Misc	Frag	Wood/Pai	nt		White	Rim		0.3		7/19/2017
											Piece with a rivet,	
	152	1 Misc	Frag	Metal	UID					0.4	hardware?	7/19/2017
											Safety seal from a	
	152	1 Misc	Frag	Plastic	Flexible		White			0.1	bottlecap?	7/19/2017
	152	1 Misc	Frag	Plastic	Flexible		Clear			.1>x		7/19/2017
	152	1 Misc	Frag	Plastic	Brittle?		White			0.3	Metal?	7/19/2017
											Toy? Arrow shape with	
	152	1 Misc	Frag	Plastic	Brittle		Brown		Molded shape	1.6	three runnels	7/19/2017
	152	1 Misc	Frag	Plastic	Stretchy		Blue			0.1		7/19/2017
											Possibly a button or weird	
											washer. Snowman shaped	
	152	1 Misc	Frag	Plastic	Brittle		Black		Molded edge	0.1	hole.	7/19/2017
	154	1 Kitc	Frag	Glass	Curved		Brown			0.1		7/19/2017
	154	1 Kitc	Frag	Ceramic	Whiteware	9	White			0.2		7/19/2017
	154	1 Misc	Frag	Plastic	Brittle		Green	Rim		0.1		7/19/2017
	154	1 Misc	Frag	Plastic	Brittle		Dark Gree	en		0.7		7/19/2017
	154	1 Misc	Frag	Plastic	Brittle	Tubing?	Black			0.3		7/19/2017
	155	5 Arch	Frag	Ceramic	Brick					31.8		7/19/2017
	155	1 Arch	Frag	Glass/Iron	Flat/Wire		Clear Tur	quoise		23.1	Wire windowpane	7/19/2017
	155	2 Kitc	Frag	Glass	Curved		Clear			0.5		7/19/2017
									Molded and			
	155	1 Kitc	Frag	Glass	Curved		Clear		textured	2.1		7/19/2017
	155	1 Misc	Frag	Plastic	Brittle		Black			0.1	Shiny	7/19/2017
	155	1 Misc	Frag	Plastic	Brittle		Black			0.2	Matte	7/19/2017
	155	1 Misc	Frag	Plastic	Brittle		Blue/Whi	te Rim		0.4		7/19/2017
	156	2 Arch	Frag	Ceramic	Brick					4.7		7/19/2017
	156	2 Arch	Frag	Iron	Nail					7.4		7/19/2017
	157	7 Arch	Frag	Iron	Nails					2		7/19/2017
	157	1 Kitc	Frag	Ceramic	Stoneware	Glazed	White	Rim		1.7		7/19/2017
158A		3 Arch	Frag	Glass	Flat		Clear Tur	quoise		6.5		7/19/2017
158A		1 Arch	Frag	Iron	Nail?					10.1		7/19/2017
158A		1 Kitc	Frag	Glass	Curved		Clear		Molded ridge	1.1		7/19/2017
158A		1 Kitc	Frag	Ceramic	Stoneware	Glazed	White		Molded	6.9	Flower pot?	7/19/2017
158B		2 Arch	Frag	Ceramic	Brick					22.6		7/22/2017

1	FS#	Count	Group	Class	Material	Туре	Variety	Color	Element	Decoration	Weight (g) Dime	nsion Remarks	Bag Date
1.588							variety	COIOI	Licincii	Decoration		ision remarks	
SAB	70 N						Beer?	Blue/Wh	ite/Red	Text. "B"		Budweiser/Busch?	
159										8000000 % (1.000)			
1				Frag									
1	U1		3 Arch			Brick							
1	U1		1 Arch		Mortar	Sandy				Brick imprint	18.2		151
1	U1		1 Arch						Rim?	•		Curved profile	
U1 1 Arch Frag Glass Flat Window Clear 1.7 7/25/2017 7/25/2017 1.8 7/25/2017 7/25/2017 1.8 7/25/2017 7/25/2017 1.8 7/25/2017 7/25/2017 1.8 7/25/2017 7/25/2017 1.8 7/25/2017 7/25/2017 1.8 7/25/2017 1.9 4.8 7/25/2017 1.1 1.8 Frag Glass Curved Clear Rin? Molded ridge 0.5 7/25/2017 7/25/2017 1.1 1.8 Frag Glass Curved Clear Rin? Molded ridge 0.5 1.0 7/25/2017 7/25/2017 1.1 1.1 1.1 1.1 1.1 1.1 1.1 1.1 1.1 1.1 1.1 1.1 1.2 1.1 1.2 1.1 1.2 1.2 1.2 1.2 1.2 1.2 1.2 1.1 1.2 1.2 1.2 1.2 1.2 1.2 1.2 1.2 1.2 1.2 1.2 1.2 <t< td=""><td>U1</td><td></td><td>9 Arch</td><td></td><td>Iron</td><td>Nails</td><td></td><td></td><td></td><td></td><td>19.5</td><td>Spin Marie College of the Art College (Art C</td><td></td></t<>	U1		9 Arch		Iron	Nails					19.5	Spin Marie College of the Art College (Art C	
U1 2 Arch Frage Glass Flat Window Clear Turquoise 4.5 PCAPORTION 7/25/2017 U1 4 Kitc Frag Glass Curved Clear Turquoise 4.5 7/25/2017 U1 1 Kitc Frag Glass Curved Clear Rim? Molded ridge 0.5 1.6 7/25/2017 U1 1 Kitc Frag Glass Curved Bile 1.1 Hinge? 7/25/2017 U1 1 Misc Frag Plastic Brittle End 0.5 T-stop and + profile 7/25/2017 U1 1 Misc Frag Plastic Brittle End 0.5 T-stop and + profile 7/25/2017 U1 1 Misc Frag Plastic Brittle End 0.5 T-stop and + profile 7/25/2017 U1 1 Misc Frag Risc Britck Window Clear 1.2 1.3 T-stop and + profile 7/22/2017 U4A 1 Arch Fra	U1		1 Arch	Frag	Ceramic	Tile		Turquois	e		31.2		7/25/2017
VI	U1		1 Arch	Frag	Glass	Flat	Window	Clear			1.7		7/25/2017
U1 4 Kitc Frag Glass Curved Clear Rim? Molded ridge 0.5 Page 1725/2017 7725/2017 U1 1 Kitc Frag Glass Curved Blue 0.1 1 Mine 7725/2017 U1 2 Misc Frag I Glass Curved Blue 0.1 1 Minge? 7725/2017 U1 1 Misc Frag I Plastic Britle End 0.5 T-stop and + profile 7725/2017 U4A 2 Arch Frag Ceramic Britick End 0.5 T-stop and + profile 7722/2017 U4A 1 Arch Frag Ceramic Brick End 42.3 - - 7722/2017 U4A 1 Arch Frag Glass Curved Clear 42.3 - - 7722/2017 U4A 1 Kitc Frag Glass Curved Clear Molded texture 1.9 Nutrition facts 7722/2017 U4A 1 Kitc	U1		2 Arch	Frag	Glass	Flat	Window	Clear			1.8		7/25/2017
Virial 1 Kitc Frag Glass Curved Clear Rim? Molded ridge 0.5	U1		3 Arch	Frag	Glass	Flat	Window	Clear Tu	rquoise		4.5		7/25/2017
U1 1 Kitc Frag Glass Curved Blue 0.1 12.1 Hinge? 7/25/2017 U1 2 Misc Frag Iron UID Flat End 0.5 T-stop and + profile 7/25/2017 U4A 2 Arch Frag Ceramic/brick/Surdy Brick 1.1 1.7 7-stop and + profile 7/22/2017 U4A 1 Arch Frag Ceramic Brick/Surdy 1.1 1.1 1.7 7/22/2017 U4A 1 Arch Frag Rock Slate Vindow Clear 1.3 1.2 7/22/2017 U4A 1 Arch Frag Glass Curved Clear Molded texture 1.9 Nutrition facts 7/22/2017 U4A 1 Kitc Frag Metal Curved Clear Molded texture 1.9 Nutrition facts 7/22/2017 U4A 1 Acti Frag Metal Curved Clear Molded texture 1.9 Nutrition facts 7/22/2017	U1		4 Kitc	Frag	Glass	Curved		Clear			4		7/25/2017
U1 2 Misc Frag Iron UID Flat End 0.5 T-stop and + profile 7/25/2017 U1 1 Misc Frag Clearmic/V Brick/Sandy End 0.5 T-stop and + profile 7/22/2017 U4A 1 Arch Frag Ceramic/V Brick/Sandy 63 T-stop and + profile 7/22/2017 U4A 1 Arch Frag Rock Slate 42.3 7/22/2017 U4A 1 Arch Frag Glass Flat Window Clear 42.3 7/22/2017 U4A 1 Kitc Frag Glass Curved Clear Molded texture 1.9 7/22/2017 U4A 1 Kitc Frag Metal Can Black Text 0.3 Nutrition facts 7/22/2017 U4A 1 Acti Golfball Plastic Golfball Super Na*White/Red/Black 45.4 mark 7/22/2017 U4B 1 Acti Toyl <td< td=""><td>U1</td><td></td><td>1 Kitc</td><td>Frag</td><td>Glass</td><td>Curved</td><td></td><td>Clear</td><td>Rim?</td><td>Molded ridge</td><td>0.5</td><td></td><td>7/25/2017</td></td<>	U1		1 Kitc	Frag	Glass	Curved		Clear	Rim?	Molded ridge	0.5		7/25/2017
U1 1 Misc Frag Plastic Brittle End 0.5 T-stop and + profile 7/25/2017 U4A 2 Arch Frag Ceramic/V Prick/S=√V 63 7-25/2017 7/22/2017 U4A 1 Arch Frag Ceramic/V Prick/S=√V 1.1 7/22/2017 U4A 5 Arch Frag Rock Slate 42.3 1.0 7/22/2017 U4A 1 Arch Frag Glass Flat Window Clear 1.3	U1		1 Kitc	Frag	Glass	Curved		Blue			0.1		7/25/2017
U4A 2 Arch Frag Ceramic/ Brick/Sarty Frag Ceramic Brick 1.1 7/22/2017 U4A 1 Arch Frag Ceramic Brick 1.1 7/22/2017 U4A 5 Arch Frag Rock Slate 42.3 7/22/2017 U4A 1 Arch Frag Glass Curved Clear 1.3 Frag 7/22/2017 U4A 1 Kitc Frag Glass Curved Clear Molded texture 1.9 Nutrition facts 7/22/2017 U4A 1 Kitc Frag Glass Curved Clear Molded texture 1.9 Nutrition facts 7/22/2017 U4A 1 Acti Frag Metal Car Black Text 0.3 Nutrition facts 7/22/2017 U4A 1 Acti Golfball Plastic Super Rang White/Red/Black 45.4 mark 7/22/2017 U4B 1 Acti Frag Rock Slate Grey Frag Combil Super Rang White/Red/B	U1		2 Misc	Frag	Iron	UID	Flat				12.1	Hinge?	7/25/2017
U4A 1 Arch Frag Ceramic Brick Image: Ceramic of Pragon of	U1		1 Misc	Frag	Plastic	Brittle			End		0.5	T-stop and + profile	7/25/2017
U4A 5 Arch Frag Rock Slate Vindow Clear 42.3 7/22/2017 U4A 1 Arch Frag Glass Flat Window Clear 1.3 7/22/2017 U4A 1 Kitc Frag Glass Curved Clear Molded texture 1.9 Nutrition facts 7/22/2017 U4A 1 Kitc Frag Metal Can Black Text 0.3 Nutrition facts 7/22/2017 U4A 1 Acti Golfball Plastic Golfball Super Rary White/Red/Black 45.4 mark 7/22/2017 U4A 1 Acti Toy Plastic Brittle Toy Wheel Yellow/Bla Wheel 45.4 mark 7/22/2017 U4B 25 Arch Frag Rock Slate Grey 551.1 Tonka Truck Wheel 7/22/2017 U4B 12 Arch Frag Ceramic Brick Frag Gceramic Brick Ceramic Gceramic Gceramic Gceramic Gceramic<	U4A		2 Arch	Frag	Ceramic/I	V Brick/San	dy				63		7/22/2017
U4A 1 Arch Frag Glass Flat Window Clear 1.3 1.722/2017 U4A 2 Kitc Frag Glass Curved Clear 5.9 7/22/2017 U4A 1 Kitc Frag Glass Curved Clear Molded texture 1.9 Nutrition facts 7/22/2017 U4A 1 Kitc Frag Metal Can Black Text 0.3 Nutrition facts 7/22/2017 U4A 1 Acti Golfball Plastic Golfball Super Ram/ White/Red/Black 45.4 mark 7/22/2017 U4A 1 Acti Toylor Plastic Super Ram/ White/Red/Black 45.4 mark 7/22/2017 U4B 25 Arch Frag Rock Slate Foreyle Yellow/Bla Wheel 45.4 mark 7/22/2017 U4B 12 Arch Frag Ceramic Brick Frag Frag Ceramic Brick Frag Greyland Frag Greyland Frag Greyland <td>U4A</td> <td></td> <td>1 Arch</td> <td>Frag</td> <td>Ceramic</td> <td>Brick</td> <td></td> <td></td> <td></td> <td></td> <td>1.1</td> <td></td> <td>7/22/2017</td>	U4A		1 Arch	Frag	Ceramic	Brick					1.1		7/22/2017
U4A 2 Kitc Frag Glass Curved Clear Molded texture 1.9 7/22/2017 U4A 1 Kitc Frag Glass Curved Clear Molded texture 1.9 Nutrition facts 7/22/2017 U4A 1 Kitc Frag Metal Car Black Text 0.3 Nutrition facts 7/22/2017 U4A 1 Acti Golfball Plastic Solfball Super Rang White/Red/Black 45.4 mark 7/22/2017 U4A 1 Acti Toy Plastic Brittle Toy Wheel Yellow/Bla Wheel 4.2 Tonka Truck Wheel 7/22/2017 U4B 12 Arch Frag Rock Slate Grey 551.1 Tonka Truck Wheel 7/22/2017 U4B 12 Arch Frag Ceramic Brick Frag Grey 551.1 Curved hole for pipe? 7/22/2017 U4B 1 Arch Frag Ceramic Brick Drainpipe 60.8 Curved hole for pipe? 7/22/2017	U4A		5 Arch	Frag	Rock	Slate					42.3		7/22/2017
U4A 1 Kitc Frag Glass Curved Clear Molded texture 1.9 7/22/2017 U4A 1 Kitc Frag Metal Can Black Text 0.3 Nutrition facts 7/22/2017 7/22/2017 U4A 1 Acti Golfball Plastic Solfball Super Rany White/Red/Black 45.4 mark 7/22/2017 U4A 1 Acti Toy Plastic Brittle Toy Wheel Yellow/Bla Wheel 45.4 mark 7/22/2017 U4B 25 Arch Frag Rock Slate Grey Forey 551.1 Tonka Truck Wheel 7/22/2017 U4B 12 Arch Frag Ceramic Brick Frag Grey 551.1 Curved hole for pipe? 7/22/2017 U4B 1 Arch Frag Iron UID Frag Erick Drainpipe 63.6 Curved hole for pipe? 7/22/2017 U4B 1 Arch Frag Ceramic Brick Drainpipe 60.8 Curved hole for pipe?	U4A		1 Arch	Frag	Glass	Flat	Window	Clear			1.3		7/22/2017
U4A 1 Kitc Frag Metal Plastic Can Super Rang White/Red/Black Text 0.3 Nutrition facts Machete/Lawnmower 7/22/2017 U4A 1 Acti Golfball Plastic Super Rang White/Red/Black 45.4 mark 7/22/2017 U4A 1 Acti Toy Plastic Brittle Toy Wheel Yellow/Bla Wheel 45.4 mark 7/22/2017 U4B 25 Arch Frag Rock Slate Grey 551.1 Tonka Truck Wheel 7/22/2017 U4B 12 Arch Frag Ceramic Brick Frag Grey 63.6 Curved hole for pipe? 7/22/2017 U4B 1 Arch Frag Iron UID Frag Grey 63.6 Curved hole for pipe? 7/22/2017 U4B 1 Arch Frag Iron UID Frag Brick Drainpipe 60.8 Curved hole for pipe? 7/22/2017 U4B 1 Arch Frag Ceramic Tile Turquoise 32.5 Same as the other griege <td>U4A</td> <td></td> <td>2 Kitc</td> <td>Frag</td> <td>Glass</td> <td>Curved</td> <td></td> <td>Clear</td> <td></td> <td></td> <td>5.9</td> <td></td> <td>7/22/2017</td>	U4A		2 Kitc	Frag	Glass	Curved		Clear			5.9		7/22/2017
U4A 1 Acti Golfball Plastic Solfball of plastic Super Rang White/Red/Black 45.4 mark 7/22/2017 U4A 1 Acti Toy Plastic Brittle Toy Wheel Yellow/Bla Wheel 4.2 Tonka Truck Wheel 7/22/2017 U4B 25 Arch Frag Rock Slate Grey 55.1.1 Tonka Truck Wheel 7/22/2017 U4B 12 Arch Frag Ceramic Brick Frag 63.6 Curved hole for pipe? 7/22/2017 U4B 1 Arch Frag Inno UID 464.3 Sash weight? 7/22/2017 U4B 1 Arch Frag Ceramic Brick Drainpipe 60.8 Curved hole for pipe? 7/22/2017 U4B 1 Arch Frag Ceramic Brick Drainpipe 60.8 Sash weight? 7/22/2017 U4B 1 Arch Frag Ceramic Tile Turquoise 32.5 Same as the other griege U4B 1 Arch Frag Glass	U4A		1 Kitc	Frag	Glass	Curved		Clear		Molded texture	1.9		7/22/2017
U4A 1 Acti Golfball Plastic Golfball of plastic Super Rang White/Red/Black 45.4 mark 7/22/2017 U4A 1 Acti Toy Plastic Brittle Toy Wheel Yellow/Bla Wheel 4.2 Tonka Truck Wheel 7/22/2017 U4B 25 Arch Frag Rock Slate Frag Frag Ceramic Brick 136.7 Curved hole for pipe? 7/22/2017 U4B 9 Arch Frag Ceramic Brick Frag Ceramic Brick Frag Ceramic Brick Frag Go.8 Curved hole for pipe? 7/22/2017 U4B 1 Arch Frag Ceramic Brick Drainpipe 60.8 Curved hole for pipe? 7/22/2017 U4B 1 Arch Frag Ceramic Brick Drainpipe 60.8 Curved hole for pipe? 7/22/2017 U4B 1 Arch Frag Ceramic Brick Drainpipe 32.5 Include Manage 7/22/2017 U4B 1 Arch Frag	U4A		1 Kitc	Frag	Metal	Can		Black		Text	0.3	Nutrition facts	7/22/2017
U4A 1 Acti Toy Plastic Brittle Toy Wheel Yellow/Bla Wheel 4.2 Tonka Truck Wheel 7/22/2017 U4B 25 Arch Frag Rock Slate Grey 551.1 — 7/22/2017 U4B 12 Arch Frag Ceramic Brick — 7/22/2017 U4B 9 Arch Frag Ceramic Brick — 7/22/2017 U4B 1 Arch Frag Ceramic Brick Drainpipe 63.6 Curved hole for pipe? 7/22/2017 U4B 1 Arch Frag Ceramic Brick Drainpipe 60.8 Curved hole for pipe? 7/22/2017 U4B 1 Arch Frag Ceramic Brick Drainpipe 60.8 Sash weight? 7/22/2017 U4B 1 Arch Frag Ceramic Tile Turquoise 32.5 Same as the other griege U4B 1 Arch Frag Glass Flat Window Clear Turquoise 1.7 Thinnest 7/22/2017 U4B<												Machete/Lawnmower	
U4B 25 Arch Frag Rock Slate Grey 551.1 7/22/2017 U4B 12 Arch Frag Ceramic Brick - - 136.7 Curved hole for pipe? 7/22/2017 U4B 9 Arch Frag Ceramic Brick - - 63.6 Curved hole for pipe? 7/22/2017 U4B 1 Arch Frag Ceramic Brick Drainpipe 60.8 Curved hole for pipe? 7/22/2017 U4B 1 Arch Frag Ceramic Brick Drainpipe 60.8 Sash weight? 7/22/2017 U4B 8 Arch Frag Ceramic Tile Turquoise 32.5 Same as the other griege U4B 1 Arch Frag Glass Flat Window Clear Turquoise 1.7 Thinnest 7/22/2017 U4B 1 Arch Frag Glass Flat Window Clear Turquoise 6.4 2nd Thinnest 7/22/2017 U4B 1 Arch Frag	U4A		1 Acti	Golfball	Plastic	Golfball	Super Rang	White/R	ed/Black		45.4	mark	7/22/2017
U4B 12 Arch Frag Ceramic Brick	U4A		1 Acti	Toy	Plastic	Brittle	Toy Wheel	Yellow/E	Bla Wheel		4.2	Tonka Truck Wheel	7/22/2017
U4B 9 Arch Frag Ceramic Brick	U4B		25 Arch	Frag	Rock	Slate		Grey			551.1		7/22/2017
U4B 1 Arch Frag Iron UID U4B 1 Arch Frag Ceramic Brick Drainpipe 60.8 7/22/2017 U4B 8 Arch Frag Ceramic Tile Turquoise 32.5 Same as the other griege U4B 4 Arch Frag Linoleum Frag Greyish Taupe 3 linoleum 7/22/2017 U4B 1 Arch Frag Glass Flat Window Clear Turquoise 1.7 Thinnest 7/22/2017 U4B 1 Arch Frag Glass Flat Window Clear Turquoise 6.4 2nd Thincest 7/22/2017 U4B 1 Arch Frag Glass Flat Window Clear Turquoise 1.3 2nd Thincest 7/22/2017 U4B 1 Arch Frag Glass Flat Window Clear Turquoise 1.3 2nd Thickest 7/22/2017 U4B 1 Arch Frag Glass Flat Window Clear Turquoise	U4B		12 Arch	Frag	Ceramic	Brick					136.7		7/22/2017
U4B 1 Arch Frag Ceramic Brick Drainpipe 66.8 7/22/2017 U4B 8 Arch Frag Ceramic Tile Turquoise 32.5 Same as the other griege U4B 4 Arch Frag Linoleum 7/22/2017 U4B 1 Arch Frag Glass Flat Window Clear Turquoise 1.7 Thinnest 7/22/2017 U4B 2 Arch Frag Glass Flat Window Clear Turquoise 6.4 2nd Thinnest 7/22/2017 U4B 1 Arch Frag Glass Flat Window Clear Turquoise 1.3 2nd Thickest 7/22/2017 U4B 1 Arch Frag Glass Flat Window Clear Turquoise 1.3 2nd Thickest 7/22/2017 U4B 1 Arch Frag Glass Flat Window Clear Turquoise 2.3 Thickest 7/22/2017 U4B 1 Arch Frag Glass Flat Window	U4B		9 Arch	Frag	Ceramic	Brick					63.6	Curved hole for pipe?	7/22/2017
U4B8 ArchFragCeramicTileTurquoise32.57/22/2017U4B4 ArchFragLinoleumFragGreyish Taupe3linoleum7/22/2017U4B1 ArchFragGlassFlatWindowClear Turquoise1.7Thinnest7/22/2017U4B2 ArchFragGlassFlatWindowClear Turquoise6.42nd Thinnest7/22/2017U4B1 ArchFragGlassFlatWindowClear Turquoise1.32nd Thickest7/22/2017U4B1 ArchFragGlassFlatWindowClear Turquoise2.3Thickest7/22/2017U4B1 ArchFragGlassFlatWindowClear Turquoise2.3Thickest7/22/2017U4B1 ArchFragGlassFlatWindowClear1.1Thinnest7/22/2017	U4B		1 Arch	Frag	Iron	UID					464.3	Sash weight?	7/22/2017
Same as the other griegeU4B4 ArchFragLinoleum7/22/2017U4B1 ArchFragGlassFlatWindowClear Turquoise1.7Thinnest7/22/2017U4B2 ArchFragGlassFlatWindowClear Turquoise6.42nd Thinnest7/22/2017U4B1 ArchFragGlassFlatWindowClear Turquoise1.32nd Thickest7/22/2017U4B1 ArchFragGlassFlatWindowClear Turquoise2.3Thickest7/22/2017U4B1 ArchFragGlassFlatWindowClear1.1Thinnest7/22/2017	U4B		1 Arch	Frag	Ceramic	Brick	Drainpipe				60.8		7/22/2017
U4B 4 Arch Frag Linoleum Greyish Taupe 3 linoleum 7/22/2017 U4B 1 Arch Frag Glass Flat Window Clear Turquoise 1.7 Thinnest 7/22/2017 U4B 2 Arch Frag Glass Flat Window Clear Turquoise 6.4 2nd Thinnest 7/22/2017 U4B 1 Arch Frag Glass Flat Window Clear Turquoise 1.3 2nd Thickest 7/22/2017 U4B 1 Arch Frag Glass Flat Window Clear Turquoise 2.3 Thickest 7/22/2017 U4B 1 Arch Frag Glass Flat Window Clear Turquoise 2.3 Thickest 7/22/2017 U4B 1 Arch Frag Glass Flat Window Clear Turquoise 2.3 Thickest 7/22/2017 U4B 1 Arch Frag Glass Flat Window Clear Turquoise 2.3 Thickest 7/22/2017 <td>U4B</td> <td></td> <td>8 Arch</td> <td>Frag</td> <td>Ceramic</td> <td>Tile</td> <td></td> <td>Turquois</td> <td>e</td> <td></td> <td>32.5</td> <td></td> <td>7/22/2017</td>	U4B		8 Arch	Frag	Ceramic	Tile		Turquois	e		32.5		7/22/2017
U4B1 ArchFragGlassFlatWindowClear Turquoise1.7Thinnest7/22/2017U4B2 ArchFragGlassFlatWindowClear Turquoise6.42nd Thinnest7/22/2017U4B1 ArchFragGlassFlatWindowClear Turquoise1.32nd Thickest7/22/2017U4B1 ArchFragGlassFlatWindowClear Turquoise2.3Thickest7/22/2017U4B1 ArchFragGlassFlatWindowClear1.1Thinnest7/22/2017												Same as the other griege	
U4B2 ArchFragGlassFlatWindowClear Turquoise6.42nd Thinnest7/22/2017U4B1 ArchFragGlassFlatWindowClear Turquoise1.32nd Thickest7/22/2017U4B1 ArchFragGlassFlatWindowClear Turquoise2.3Thickest7/22/2017U4B1 ArchFragGlassFlatWindowClear1.1Thinnest7/22/2017	U4B		4 Arch	Frag	Linoleum			Greyish 7	Taupe		3	linoleum	7/22/2017
U4B 1 Arch Frag Glass Flat Window Clear Turquoise 1.3 2nd Thickest 7/22/2017 U4B 1 Arch Frag Glass Flat Window Clear Turquoise 2.3 Thickest 7/22/2017 U4B 1 Arch Frag Glass Flat Window Clear 1.1 Thinnest 7/22/2017	U4B		1 Arch	Frag	Glass	Flat	Window	Clear Tu	rquoise		1.7	Thinnest	7/22/2017
U4B1 ArchFragGlassFlatWindowClear Turquoise2.3Thickest7/22/2017U4B1 ArchFragGlassFlatWindowClear1.1Thinnest7/22/2017	U4B		2 Arch	Frag	Glass	Flat	Window	Clear Tu	rquoise		6.4	2nd Thinnest	7/22/2017
U4B 1 Arch Frag Glass Flat Window Clear 1.1 Thinnest 7/22/2017	U4B		1 Arch	Frag	Glass	Flat	Window	Clear Tu	rquoise		1.3	2nd Thickest	D0111011011011011111111111111111111111
7-7	U4B		1 Arch	Frag	Glass	Flat	Window	Clear Tu	rquoise		2.3	Thickest	7/22/2017
U4B 1 Arch Frag Glass Flat Window Clear 1.7 Middle Thickness 7/22/2017	U4B		1 Arch	Frag	Glass	Flat	Window	Clear			1.1	Thinnest	7/22/2017
	U4B		1 Arch	Frag	Glass	Flat	Window	Clear			1.7	Middle Thickness	7/22/2017

FS#	Count	Group	Class	Material	Type	Variety	Color	Element	Decoration	Weight (g)	Dimension	Remarks	Bag Date
U4B		1 Arch	Frag	Glass	Flat	Window	Clear			1.2		Thickest	7/22/2017
U4B		1 Arch	Frag	Glass	Flat	Window	Clear ligh	t green		10.4			7/22/2017
U4B		1 Arch	Frag	Ceramic	Semi-Pord	elain	White			9		Shiny both sides	7/22/2017
												One side shiny, one	72 - 25
U4B		1 Arch	Frag	Ceramic	Semi-Porc	elain	White			7		textured	7/22/2017
U4B		1 Arch	Frag	Rock/Mor	t ???		Grey			36.3			7/22/2017
U4B		25 Arch	Frag	Iron	Nails					76.5			7/22/2017
U4B		1 Arch	Screw	Iron	Screw	Head +				5.4			7/22/2017
U4B		1 Arch	Frag	Iron	Bolt/Wash	n Hexagonal	head			12.2			7/22/2017
U4B		1 Arch	Frag	Iron	Screw	Head -				9.2			7/22/2017
U4B		3 Arch	Frag	Iron	Hinges?					31.6			7/22/2017
U4B		22 Misc	Frag	Iron	UID					52		Various shaped pieces	7/22/2017
U4B	x	Misc	Frag	Iron	Spalls					10.4			7/22/2017
U4B		1 Misc	Frag	Iron	UID					5.4		Shaped like a cap?	7/22/2017
U4B		7 Kitc	Frag	Glass	Curved		Clear			4.6			7/22/2017
U4B		1 Kitc	Frag	Glass	Curved		Clear	Base		12.3			7/22/2017
U4B		1 Kitc	Frag	Glass	Curved		Clear	Shoulder		2.8		Sea glass texture	7/22/2017
U4B		1 Kitc	Frag	Glass	Curved		Clear	Rim?		2.5		Sea glass texture	7/22/2017
									One side				
U4B		1 Kitc	Frag	Glass	Curved		Clear		textured	0.5			7/22/2017
												Lettering in red, could be	
U4B		1 Kitc	Frag	Glass	Curved	Bottle	Clear/Red	label	Label	2.6		"P" from Pepsi	7/22/2017
U4B		1 Kitc	Frag	Glass	Curved	Bottle	Brown	Rim/Neck		21.7		Clorox bottle?	7/22/2017
U4B		1 Kitc	Frag	Glass	Curved		Brown			0.5			7/22/2017
U4B		1 Kitc	Frag	Glass	Curved		Green			0.5			7/22/2017
U4B		1 Kitc	Frag	Glass	Curved		Light Gree	eı Shoulder/I	Neck	7.6			7/22/2017
U4B		2 Kitc	Frag	Glass	Curved		Blue			0.7			7/22/2017
U4B		1 Kitc	Frag	Glass	Curved		Clear Tur	quoise		0.2		Window? Very small	7/22/2017
U4B		1 Kitc	Frag	Glass	Curved		Clear Tur	quoise		0.7			7/22/2017
U4B		1 Kitc	Frag	Iron/Plast	i Bottlecap		Black			0.1			7/22/2017
U4B		1 Kitc	Frag	Ceramic	Whitewar	e	White			0.5			7/22/2017
U4B		1 Kitc	Frag	Ceramic	Whitewar	e	Sage Gree	en	Molded ridge	0.6			7/22/2017
U4B		1 Pers	Personal Items	Plastic/Co	t Band-Aid		"Flesh"		Perforated	0.1			7/22/2017
U4B		1 Acti	Toy	Glass	Marble	White Swi	White/Cle	ear		5.4			7/22/2017
U4B		1 Acti	Toy	Plastic	Small assa	ult rifle	Light Oliv	e		4.1			7/22/2017
U4B		1 Misc	Frag	Plastic/Me	e Brittle	Computer	Green/Go	old/Orange		0.1			7/22/2017
									"SUNNY"			Sunny written inside a	
U4B		1 Misc	Frag	Plastic/Iro	r Brittle/Wi	r Transmitte	Grey/Blac	ck	"3579545"	1		pentagon like a logo	7/22/2017
U4B		1 Misc	Other	Plastic	Brittle	Washer	Red			0.4			7/22/2017
U4B		1 Misc	Frag	Plastic	Brittle		Grey		Molded ridges	0.9			7/22/2017

FS#	Count	Group	Class	Material	Type	Variety	Color	Element	Decoration	Weight (g) Dime	nsion Remarks	Bag Date
U4B		1 Misc	Frag	Plastic	Brittle		Clear Ora	inge	Molded ridges	1		7/22/2017
U4B		1 Misc	Frag	Plastic	Brittle		White/Tu	ırquoise	Speckled	2.1		7/22/2017
U4B		1 Misc	Frag	Plastic	Brittle		Turquois	e	Seam ridge	0.2		7/22/2017
U4B		1 Misc	Frag	Plastic	Brittle		Green	Interior W	7: T-shaped	0.4		7/22/2017
U4B		1 Misc	Frag	Plastic	Brittle		Smoky Cl	e: Rim		0.1		7/22/2017
U4B		1 Misc	Frag	Plastic	Brittle		Light Blue	e		.1>x		7/22/2017
U4B		1 Misc	Frag	Plastic	Brittle		Blue		Molded ridge	0.1		7/22/2017
U4B		1 Misc	Frag	Plastic	Flexible		White			.1>x		7/22/2017
											Thin sectioned diagonally	
U4B		1 Misc	Frag	Wood	UID				Saw cuts	0.7	from a dowel	7/22/2017
									Sawed on only			
U4B		1 Misc	Frag	Wood	UID				one side	19.5		7/22/2017
U4B		1		Rock	Granite					3.7		7/22/2017
U4B		1		Rock	Jasper					3.2		7/22/2017
U4B		1		Rock	Quartz Pe	ebble				1.3		7/22/2017
U4B		3		Coal						6.2		7/22/2017
U4B		2		Slag						8.2		7/22/2017
U6		2 Arch	Frag	Ceramic	Brick					7.9	Two colors of brick	7/25/2017
U6		1 Arch	Frag	Ceramic	Brick				Molded ridges	12.1		7/25/2017
U6		1 Arch	Frag	Ceramic	Brick	Drainpipe				0.6		7/25/2017
									Grey streak,			
U6		1 Arch	Frag	Ceramic	Whitewa	re/Semi-Por	c White/Gr	rey	maybe a letter	1.9	Very flat	7/25/2017
U6		4 Arch	Frag	Iron	Nails					12	Very flat, square nails	7/25/2017
U6		56 Arch	Frag	Iron	Nails					179.6		7/25/2017
U6	x	Arch	Frag	Iron	Spalls					12.5		7/25/2017
U6		5 Kitc	Frag	Glass	Curved		Clear			1	Very thin	7/25/2017
U6		2 Kitc	Frag	Glass	Curved		Clear	Shoulder	Molded ridge	1.3	Refitted, very thin	7/25/2017
U6		1 Kitc	Frag	Glass	Curved		Clear	Rim	Molded	0.1		7/25/2017
U6		1 Kitc	Frag	Glass	Curved		Clear			4.9		7/25/2017
U6		1 Kitc	Frag	Glass	Curved		Clear	Rim		2		7/25/2017
U6		1 Kitc	Frag	Glass	Curved		Clear	Rim		4		7/25/2017
U6		1 Kitc	Frag	Glass	Curved		Clear Yell	low		2.2		7/25/2017
									Molded grid			
U6		1 Kitc	Frag	Glass	Curved		Clear Yell	ow	pattern	3.6		7/25/2017
U6		1 Arch	Frag	Glass	Flat	Window?	Clear			3.2	Thick	7/25/2017
CF3		2 Arch	Frag	Ceramic	Brick					2		7/19/2017
CF3		1 Arch	Frag	Glass	Flat	Window	Clear Tur	quoise		1.3		7/19/2017
CF3		1 Kitc	Frag	Glass	Curved		Clear			2.6		7/19/2017
CF3		1 Kitc	Frag	Ceramic	Creamwa	ırı Molded e	d White			2		7/19/2017
CF3		1 Misc	Frag	Iron	UID				"MADE IN USA"	0.9	Edge guard?	7/19/2017
CF3		1 Acti	Frag	Plastic	Brittle	Plant tag	White/Ye	ellow/Orange	e Text	0.1		7/19/2017

FS#	Count	Group	Class	Material	Type	Variety	Color	Element	Decoration	Weight (g)	Dimension R	temarks	Bag Date
CF3		1 Misc	Frag	Plastic	Brittle		Black		Molded ridges Molded	0.1			7/19/2017
CF3		1 Misc	Frag	Plastic	Brittle		Grey		ridges/corner	0.1			7/19/2017
CF3		1 Misc	Frag	Plastic	Brittle		White		Molded ridges	0.1			7/19/2017
JW		1 Arch	Frag	Ceramic	Brick					60.3			7/19/2017
JW		1 Acti	Frag	Iron/Meta	Toy Car		Red/Gree	n		45.3			7/19/2017
JW		1 Misc	Frag	Plastic	Landscapi	ng	Black			0.7			7/19/2017
JH		1 Arch	Frag	Ceramic	Brick					6.2			7/18/2017
JH		1 Arch	Frag	Mortar	Sandy					52.4			7/18/2017
JH		5 Arch	Frag	Glass	Flat	Window	Clear Turo	quoise		6.6	Т	hicker	7/18/2017
JH		1 Arch	Frag	Glass	Flat	Window	Clear Turc	quoise		0.8	Т	hinner	7/18/2017
JH		5 Arch	Frag	Glass	Flat	Window	Clear			6.3	Т	hicker	7/18/2017
JH		1 Arch	Frag	Glass	Flat	Window	Clear			0.4	Т	hinner	7/18/2017
JH		17 Arch	Frag	Iron	Nails					19.2			7/18/2017
JH		8 Kitc	Frag	Glass	Curved		Clear			13.9			7/18/2017
JH		1 Kitc	Frag	Glass	Curved		Turquoise			0.7			7/18/2017
JH		1 Kitc	Frag	Glass	Curved		Clear		Molded Ridge	0.7			7/18/2017
JH		1 Kitc	Frag	Glass	Curved		Clear		Curved ridge	0.4			7/18/2017
JH		1 Kitc	Frag	Glass	Curved		Brown			1			7/18/2017
JH		1 Kitc	Frag	Glass	Curved		Milky			0.3			7/18/2017
JH		5 Acti	Frag	Plastic	Brittle	Plant tag	Photo/Bla	ck/White		0.3	N	∕lint	7/18/2017
JH		1 Misc	Frag	Plastic	Brittle	Pencil cap	Milky			0.3			7/18/2017
JH		2 Misc	Frag	Plastic	Brittle		Dark Gree	r Rim		0.8			7/18/2017
									Molded				
JH		1 Misc	Frag	Plastic	Brittle		Light Blue		ridges/Nub	0.2			7/18/2017
JH		5 Misc	Frag	Plastic	Flexible		Clear			.1>x			7/18/2017
JH		2 Misc	Frag	Plastic	Flexible		Black			0.2	L	andscaping fabric?	7/18/2017
JH		1 Misc	Frag	Plastic	Brittle		Black		Molded ridges	0.1			7/18/2017
									Ridges on one				
JH		1 Misc	Frag	Plastic	Brittle		White		side	0.1			7/18/2017
JH		1 Misc	Frag	Plastic	Flexible		Black/Gol	d	Gold Shiny "X"	0.1	N	∕ailbox sticker?	7/18/2017
1H		1 Misc	Frag	Styrofoam	Cup?		White			.1>x			7/18/2017
1H		1		Slag	Molten pla	astic	Light sage	green		0.3			7/18/2017
1H		2		Slag						1			7/18/2017
JH		1		Coal						8.3			7/18/2017
JH		1		Rock	Quartz Pel	bble				0.3			7/18/2017
UL		1 Arch	Frag	Ceramic	Brick			Corner me	olded	12.5			nd
UL		89 Arch	Frag	Iron	Nails	UID				261.5			nd
UL		7 Arch	Frag	Iron	Nails	Square				35.2			nd
UL		1 Arch	Frag	Glass	Flat	Window?				5.1		HICK	nd
UL		2 Arch	Frag	Glass	Flat	Window	Clear			3.1	Т	hinner	nd

FS#	Count	Group	Class	Material	Type	Variety	Color	Element	Decoration	Weight (g) Dimer	nsion Remarks	Bag Date
UL		1 Arch	Frag	Glass	Flat	Window	Clear Tu	rquoise		1.6		nd
UL		1 Misc	Frag	Iron	UID					9.7	Flattish, corner?	nd
UL	x	Misc	Frag	Iron	Spalls					17.5		nd
UL		1 Kitc	Frag	Ceramic	Semi-Pord	celain?	White			1.4		nd
UL		1 Kitc	Frag	Glass	Curved		Clear		Molded ridge	1.3		nd
UL		1 Kitc	Frag	Glass	Curved		Clear	Rim		2.1		nd
UL		1 Kitc	Frag	Glass	Curved		Clear		Molded ridge	0.8		nd
UL		1 Kitc	Frag	Glass	Curved		Clear		Molded ridges	2.1	Ridges corner	nd
UL		1 Kitc	Frag	Glass	Curved		Clear		Molded ridge	0.8		nd
UL		1 Kitc	Frag	Glass	Curved		Clear		Molded ridge	4.4		nd
									Bicolor down the			
UL		1 Kitc	Frag	Glass	Curved		White/G	reen	middle	0.5		nd
UL		1 Kitc	Frag	Glass	Curved		Clear Yel	low		2		nd
UL		1 Kitc	Frag	Glass	Curved		Clear Tu	rquoise		0.5		nd
UL		5 Kitc	Frag	Glass	Curved		Clear			8		nd
UL		1 Acti	Frag	Metal	Toy? (Car	?)				3.1	Wheel w/ axel and gear	nd
UL		1 Misc	Frag	Metal	Cap?			Cap	Textured band	8.5	Ridged inside	nd
UL		2		Coal						15		nd
UL		1		Slag						0.7		nd
											Found in box, likely not	
18	96	1 Clot	Buckle	Metal	Belt?					26.5	associated with this site	nd

FS	Count	Group	Class	Material	Туре	Variety	Color	Element	Decoration	Weight (g)	Date	Remarks
1	1	Kitchen	Cermics	Ironstone			White	Rim	Green	99.8		molded, bowl frag., Green
1	1	Kitchen	Fragments	Glass	Curved		Clear	52090707		14.5		Wilder Company of the
1	1	Kitchen	Fragments	Glass	Curved		Clear	Base		3.5		"quart" molded
1	1	Kitchen	Fragments	Glass	Curved		Clear			14.8		"one" molded
1	1	Kitchen Kitchen	Fragments	Glass Glass	Curved Curved		Clear Amber			15.4 28.8		"a" molded
1	1	Kitchen	Fragments Fragments	Glass	Curved		Clear			19.7		
1	3	Kitchen	Fragments	Glass	Curved		Clear			36.7		
1	19	Kitchen	Fragments	Glass	Curved		Clear			114.4		
1	1	Kitchen	Fragments	Glass	Curved		Clear			12.3		"one quart"
1	1	Kitchen	Fragments	Glass	Curved		Clear			2.1		"one"
1	1	Kitchen	Fragments	Glass	Curved		Clear		Molded	1.5		
1	1	Kitchen	Fragments	Glass	Curved		Clear	Foot Ring		1.1		"E"
1	1	Kitchen	Fragments	Glass	Curved		Clear	Mouth		35		likely wine bottle frag
1	4	Kitchen	Fragments	Glass	Curved		Clear			38.9		
1	1	Kitchen	Fragments	Glass	Curved		Clear			57.6		"Gallon" vessel
1	4	Kitchen	Fragments	Glass	Curved		Clear			39.9		
1	13	Kitchen	Fragments	Glass	Curved		Clear			82.8		
1	1	Kitchen	Fragments	Glass	Curved		Amber		Molded	3.4		
1	2	Kitchen	Fragments	Glass	Curved		Clear	Resting Point		4.4		"Quart", refit
1	2	Kitchen	Glassware	Milk glass	Tea cup		Cream			136		refit
1	1	Kitchen	Glassware	Glass			Clear	Base, Rim	Diamond Mold	212.9		Vase?
1	1	Kitchen	Glassware	Glass			Clear		Molded	2.8		fragment
1	1	Kitchen Kitchen	Glassware	Glass	Mug		Clear	Dave	Molded	425 176		diamond etching on base
1	2	Kitchen	Glassware Kitchenware	Glass Glass	Mason Jar		Clear Amber	Base		188.1	1948	"E1641", plate? Refit, Duraglass
1	1	Kitchen	Kitchenware	Glass	Mason Jar		Clear	Base		80.2	1923-1933	one quart
1	4	Kitchen	Kitchenware	Glass	Mason Jar		Clear	base		431.3	1913-1960	Ball perfect mason, refit
1	1	Kitchen	Kitchenware	Glass	Mason Jar		Clear	Lip/Mouth		94.8	1913-1900	Bail perfect mason, rent
1	1	Kitchen	Kitchenware	Glass	Mason Jar		Clear	Base		174.4		
1	1	Kitchen	Kitchenware	Glass	Mason Jar		Clear	Base		137.6		
1	1	Kitchen	Kitchenware	Glass	Mason Jar		Clear	Base		26.7		
1	1	Kitchen	Kitchenware	Tin & Milk Glass	Mason Jar lid					51.4	1869-1964	
1	1	Kitchen	Kitchenware	Glass	Jar		Clear	Mouth/Rim		84.2		
1	1	Kitchen	Kitchenware	Glass	Jar		Clear	Mouth/Rim		71.6		
1	2	Kitchen	Kitchenware	Glass	Jar		Clear	Rim		14.3		fragments
1	1	Kitchen	Kitchenware	Tin	Bowl		White		Red Rim	97		
1	1	Kitchen	Kitchenware	Glass	Mason Jar		Clear	Mouth		15.8		
1	1	Kitchen	Kitchenware	Glass	Mason Jar		Clear			20.2	1915-1974	Kerr Brand, frag
1	1	Kitchen	Misc. bottle	Glass	Soda	Coke	Clear/Aqua			371.2	1949	
1	1	Kitchen	Misc. bottle	Glass	Soda	Dr. Pepper	Clear			388	1930s-1960s	Duraglass, "Good for Life"
1	1	Kitchen	Misc. bottle	Glass	Soda	Dr. Pepper	Clear			326.8	1930s-1940s	"good for life", neck missing
1	1	Kitchen	Misc. bottle	Glass	Soda	Pepsi	Clear			391.1	1946	neck missing
1	1	Kitchen Kitchen	Misc. bottle Misc. bottle	Glass Glass	Milk bottle Soda	Coke	Clear Clear/Agua	Mouth, Neck Base		241.7 168.1	1889-1950s 1959	capseat closure
1	1	Kitchen	Misc. bottle	Glass	Soda	Coke	Clear/Aqua Clear	Base		168.1	1959	"sealed", Duraglass, "registered"
1	2	Kitchen	Misc. bottle	Glass			Clear	Dase		118.4	1946	refit, "not to be refilled", no deposit, no return"
1	1	Kitchen	Misc. bottle	Glass			Clear	Base		266.1		rent, not to be renned, no deposit, no return
1	1	Kitchen	Misc. bottle	Glass			Clear	Lip, neck		94.3		
1	1	Kitchen	Misc. bottle	Glass	Milk bottle		Clear	Lip, neck	Molded	202.3		Cap Seat closure, "NC Approved"
1	1	Kitchen	Tumbler	Glass			Clear		Molded	260.2		
1	1	Kitchen	Tumbler	Glass			Clear	Rim		125		
1	1	Kitchen	Tumbler	Glass			Red			141.3		vase?
1	1	Kitchen	Tumbler	Glass			Clear		Molded	167.3		
1	1	Kitchen	Tumbler	Glass			Clear	Base	Molded	45.7		
1	1	Kitchen	Tumbler	Glass			Clear		Molded	213.6		
1	1	Kitchen	Tumbler	Glass			Clear	Base		78.5		
1	1	Kitchen	Wine bottle	Glass			Clear	Neck, Shoulder	Molded	298.8		Dixie Wine Co.
1	1	Kitchen	Wine bottle	Glass			Clear	Base		258.9		Dixie Wine Co.
1	2	Kitchen	Wine bottle	Glass			Clear		Molded	49.7		
1	4	Kitchen	Wine bottle	Glass			Clear			219.8	1930, 1940, or 1950	refit, "one quart"
1	5	Kitchen	Wine bottle	Glass			Clear	Base		229.4	1932-1952	Refit, Knox Glass Co.
1	1	Clothing	Shoe	Rubber			Black	Sole		542.1		
1	2	Clothing	Shoe	Plastic			Black			143.1		Metal tacks attached

FS	Count	Crave	Class	Material	Tuno	Variati	Color	Flomont	Deseration	Mojeht (a)	Data	Romayles
1	Count 1	Group Activities	Other	Material Tin	Type Can	Variety	Color	Element	Decoration	Weight (g) 155.3	Date	Remarks
1	2	Activities	Other	Tin	Can					20.4		fragments
1	1	Activities	Other	Tin	Can			Base		52.4		fragment
1	2	Activities	Other	Tin	Cans					155.2		frags
1	1	Activities	Other	Tin	Can			Base		60.9		frag.
1	1	Activities	Other	Coarse EW	Redware		Red	Base		299.7	2004 (RESERVE CO. LO 1907) 1	pot, garden
1	1	Activities	Other	Brass	Ballcock		2002	12012/12010/201		115.5	1920-present	toilet float
1	1	Activities	Other	Glass	Clorox bottle		Amber	Neck, Shoulder		259.6	1940-1950	Cap in tact
1	1	Activities Activities	Other Other	Glass	Clorox bottle Clorox bottle		Amber Amber	Mouth Neck		169 269	1940-1954 1940-1950	
1	1	Activities	Other	Tin	Can		Amber	Lid, Rim		17.6	1940-1950	
1	1	Activities	Other	Tin	Can			Lid		28		
1	1	Activities	Other	Tin	Can			Liu		147.3		
1	4	Activities	Other	Tin	Can			Base		117.1		fragments
1	1	Activities	Other	Iron						75		handle or strap?
1	4	Activities	Other	Tin	Can					409.3		
1	3	Activities	Other	Tin	Can			Base		26.4		frags
1	1	Activities	Other							332.6		Crushed container, screw on lid
1	1	Activities	Other	Tin	Can					182.9		
1	2	Activities	Other	Tin	Can			Rim		86.7		Frags
1	1	Activities	Other	Tin	Can		1200	Lid		36.1		April 2000 Co.
1	2	Activities	Other	Coarse EW	Redware		Red	Rim		56.4		Garden pot, refit
1	2	Activities	Other	Tin	Can			Base		46 84.6		Frags
1	1 1	Architecture Architecture	Construction hardware Construction hardware	Steel Copper alloy	Faucet					76.8		rubber gasket light fixture frag
1	1	Architecture	Construction hardware	Porcelain			White			161.1	1923-1975	Porcelain insulator, Knox
1	24	Architecture	Flooring tiles	Linoleum			Black/Green			2315.2	1864-present	rorcelair insulator, knox
2	7	Kitchen	Cermics	Ironstone			Cream	Plate		120.6	1946	frags
2	1	Kitchen	Cermics	Ironstone			Cream	Rim		45.1		
2	4	Kitchen	Cermics	Ironstone			Cream	Rim	Green	20.1		molded, teacup
2	1	Kitchen	Cermics	Ironstone			Cream		Molded	2.8		frags
2	5	Kitchen	Cermics	Ironstone			Cream	Rim	Green, Pink	82.4		teacup
2	2	Kitchen	Cermics	Ironstone			Cream		Green, Pink	4.3		frags
2	1	Kitchen	Cermics	Ironstone			Cream	Rim	Green, Pink, Blue	16.9		teacup
2	1	Kitchen	Cermics	Ironstone			Cream	Rim		0.3		frags
2	2	Kitchen	Cermics	Ironstone			Cream			5.5		frags
2	3	Kitchen Kitchen	Cermics Cermics	Ironstone Ironstone			Cream	Foot ring		15.4 13.5		frags frags
2	1	Kitchen	Fragments	Glass	Flat		Clear	Rim	Textured	13.8		ITags
2	1	Kitchen	Fragments	Glass	Curved		Clear	Killi	rextured	0.7		
2	1	Kitchen	Fragments	Glass	Curved		Clear			2.5		
2	280	Kitchen	Fragments	Glass	Curved		Clear			2161.1		
2	48	Kitchen	Fragments	Glass	Curved		Amber			475.5		
2	118	Kitchen	Fragments	Glass	Curved		Amber			1057		
2	9	Kitchen	Glassware	Milk glass				Saucer		128.9		
2	6	Kitchen	Kitchenware	Glass	Mason Jar		Clear	Mouth		133.1		
2	18	Kitchen	Kitchenware	Glass	Mason Jar		Clear	Body		285.1		
2	1	Kitchen	Kitchenware	Tin	Pan lid					457.3		
2	3 1	Kitchen	Misc Bottle Misc Bottle	Glass	Extract Extract		Amber Amber	Mouth		166.7 13.3	1929-1960	McCornick
2	25	Kitchen	Misc Bottle	Aluminum	Bottle caps		Amber	Mouth		86.5		
2	2	Kitchen	Misc Bottle	Plastic	Bottle caps					4.3		
2	2	Kitchen	Misc. bottle	Glass	Beer	Miller	Clear	Base		16.9	1932-1980	Refit
2	14	Kitchen	Misc. bottle	Glass	Dec.		Green	5.000		43.5	1001 1000	Frags
2	2	Kitchen	Misc. bottle	Glass			7-Up green			88.8		Caps intact
2	42	Kitchen	Misc. bottle	Glass			Clear	Body		435.6		Frags
2	1	Kitchen	Misc. bottle	Glass			Clear	Mouth, Neck	Molded diamond	102.5		Cap intact
2	1	Kitchen	Misc. bottle	Glass			Clear	Mouth, Neck		18.5		Cap intact
2	1	Kitchen	Misc. bottle	Glass			Clear	Mouth		24.6		
2	10	Kitchen	Misc. bottle	Glass			Clear	Base	Molded	184.5	1020 1052	Frags
2	1	Kitchen	Misc. bottle	Glass			Clear	Base		19.8 35.8	1930-1952	Oil City Glass Co.
2	2	Kitchen Kitchen	Misc. bottle Misc. bottle	Glass			Clear Clear	Base Base		35.8 202.8	1923-1982	Hazel-Atlas Glass Co.
2	1	Kitchen	Misc. bottle	Glass			Clear	Mouth, Neck		48.5	1323-1302	nazeratias diass co.
	100	MICCINC!!	Tribe. Doctie	01033			CHO UI			40.5		

FS	Count	Group	Class	Material	Туре	Variety	Color	Element	Decoration	Weight (g)	Date	Remarks
2	1	Kitchen	Misc. bottle	Glass	Soda	Pepsi	Clear	Body	Molded	7.2	1920-1960	
2	1	Kitchen	Misc. bottle	Glass	Soda	Coke	Clear/Aqua	W00000		356.6	1947	
2	1	Kitchen	Misc. bottle	Glass	Milk bottle		Clear	Body	Faded logo	30.5	1920-present	Maola Milk
2	6	Kitchen	Misc. bottle	Glass	Milk bottle		Clear	Mouth	**-14-4	57.1		
2	1	Kitchen	Misc. bottle	Glass			Clear	Mouth	Molded	68.8 103.6		Cap intact
2	3 2	Kitchen Kitchen	Misc. bottle Tumbler	Glass			Clear Clear	Mouth	Molded	250.5		Refit
2	6	Kitchen	Tumbler	Glass			Clear	Rim	Molded	151.1		
2	1	Kitchen	Tumbler	Glass			Clear	Body	Molded	8.2		Frags Frag
2	1	Kitchen	Tumbler	Glass			Clear	Base	Molded	84.1		riag
2	6	Kitchen	Tumbler	Glass			Red	Rims	Worded	157.5		Frags
2	2	Kitchen	Tumbler	Glass			Red	Base		44.5		refit
2	1	Kitchen	Tumbler	Glass			Red	Base		37.1		Tent
2	6	Kitchen	Tumbler	Glass			Red	Body		34.6		frags
2	2	Kitchen	Wine bottle	Glass			Clear	\$30000 .		597.6	1932-1952	1 with cap
2	1	Kitchen	Wine bottle	Glass			Clear			304.6	1940-1964	Duraglass
2	2	Kitchen	Wine bottle	Glass			Clear	Body		38.7		
2	1	Furniture	Furniture hardware	Iron	Drawer pull					2.9		
2	5	Clothing	Shoe	Plastic	Sole					323.1		
2	17	Personal	Grooming	Glass	Bottle		Clear		White + blue	197	1939, 1949, 1959, 1969	Refit, Rx 7-11 Dandruff Remover
2	1	Personal	Grooming	Milk glass	Cosmetic Jar		White			65.3		
2	1	Personal	Health	Glass	Petroleum Jelly		Blue			83.2	1940s-1970s	Vicks Vapor Rub
2	1	Personal	Health	Glass	Petroleum Jelly		Clear			64.3	1900-1970s	Vaseline bottle
2	1	Personal	Personal items	Plastic	Comb					0.8		
2	1	Activities	Misc. hardware	Iron	Handle					14.5		687
2	1	Activities	Misc. hardware	Tin						11.8		Strap frag
2	1	Activities	Misc. hardware	Tin						86.5		Strap frag, 2 rivets
2	1 2	Activities	Misc. hardware Misc. hardware	Iron	UID					50.6 23.9		
2	3	Activities		Iron	Handle UID					6.5		
2	1	Activities Activities	Misc. hardware Misc. hardware	Iron Iron	UID					48.8		
2	1	Activities	Misc. hardware	Iron	Water pump					2506.5		
2	39	Activities	Other	Tin	Can			Lid		492.6		Frags
2	171	Activities	Other	Tin	Can			Rims		935.2		Frags
2	132	Activities	Other	Tin	Can			111113		539.5		Frags
2	5	Activities	Other	Tin	Can			Lid		38.5		Rectangular
2	2	Activities	Other	Tin	Can			Lid		43.1		Cap still on
2	1	Activities	Other	Tin	Can					102.9		Cap still on
2	2	Activities	Other	Glass	Liquor Bottles		Clear			748		
2	1	Activities	Other	Glass	Liquor Bottles		Clear	Body		63.3		Frag
2	1	Activities	Other	Glass	Liquor Bottles		Clear	Base		90.3		
2	1	Activities	Other	Glass	Liquor Bottles		Clear	Mouth		30		
2	2	Activities	Other	Glass	Liquor Bottles		Aqua			574.5	1946	4/5 pint
2	58	Activities	Other	Glass	Bowl Cleaner		Clear	Body	Red, black	321.4	1956-1975	Frags, vani-sol
2	2	Activities	Other	Glass	Bowl Cleaner		Clear	Base	Red, black	217.8	1956-1975	Refit, vani-sol
2	2	Activities	Other	Glass	Bowl Cleaner		Clear	Base	Red, black	307.5	1956-1975	
2	2	Activities	Other	Plastic	Clorox bottle		Brown	Cap		4.9		
2	1	Activities	Other	Plastic	W-1000		Brown	******		1.8		Bottle cap
2	1	Activities	Other	Glass	Liquor Bottle		Amber	Mouth		86.7		Cap intact
2	4 24	Activities Activities	Other Other	Glass	Liquor Bottle Clorox bottle		Amber Amber	Base Base		63 2630.4	1940s-1960s	Frags
2	3	Activities	Other	Glass	Clorox bottle		Amber	Neck, Mouth		322.8	1950-1960	Frags
2	4	Activities	Other	Glass	Clorox bottle		Amber	Base		219.8	1950s-1960s	fenas
2	47	Activities	Other	Glass	Clorox bottle		Amber	Base		261.2	1950-1960	frags frags
2	3	Activities	Other	Glass	Clorox bottle		Amber	Neck, Mouth		621.3	1940-1950	Hags
2	1	Activities	Other	Charcoal	Sioron bottle		Milioci	com, initiatil		15.4	1340 1330	
2	11	Activities	Other	Coal						276.6		
2	14	Activities	Other	Clinker						300.5		
2	1	Activities	Other	Crabon	Battery core					0.1		
2	1	Activities	Other	Copper alloy	Pump					608.9		
2	1	Architecture	Construction hardware	Iron	Hinge					12.8		with screw, cabinet
2	1	Architecture	Construction hardware	Copper	Wires					34.2		Insulated
2	13	Architecture	Construction hardware							46		UID
2	1	Architecture	Construction hardware	Glass	Light Bulb					27.2	1892-Present	General Electric

FS	Count	Group	Class	Material	Type	Variety	Color	Element	Decoration	Weight (g)	Date	Remarks
2	1	Architecture	Construction hardware	Glass	Light Bulb					22.9	1892-Present	fragmented
2	1	Architecture	Construction hardware	Glass	Light Bulb					9.7		fragmented
2	1	Architecture	Construction hardware	Brass	Ballcock					117.1		Toilet float
2	625	Architecture	Flooring tiles	Linoleum			Black			29,699.60	1864-present	Discarded
2	348	Architecture	Flooring tiles	Linoleum			Black, red			10,644.70	1864-present	Discarded all but 1
2	6	Architecture	Flooring tiles	Linoleum			Tan			1190.4	1864-present	Discarded all but 1
2	1	Architecture	Flooring tiles	Linoleum			Red			32.2	1864-present	Discarded
2	30	Architecture	Flooring tiles	Linoleum			Black, green			1546.6	1864-present	Discarded
2	5	Architecture	Flooring tiles	Linoleum			Blue			318.2	1864-present	Discarded
2	4	Architecture	Frags	Glass	Flat		Clear			43.6		
2	1	Architecture	Nail	Iron	Wire					0.5		
2	1	Architecture	Nail	Iron	Cut					2.3		L-head
2	10	Architecture	Nail	Iron	Wire					75.4		
2	6	Faunal	Frags	Bone						31.9		
3	7	Kitchen	Fragments	Glass	Curved		Clear		Red	7.6		
3	6	Kitchen	Fragments	Glass	Curved		Clear			16.6		
3	1	Kitchen	Fragments	Glass	Curved		7-up Green			15.4		
3	1	Kitchen	Kitchenware	Tin	Pan					549.3		
3	1	Activities	Other	Charcoal						3.5		
3	27	Activities	Other	Tin	UID					118		
3	5	Architecture	Flooring	Linoleum			Black, Red			11.7		
7	1	Kitchen	Cermics	Ironstone			Cream	Foot ring		12.1		Fragment
7	1	Kitchen	Fragments	Glass	Curved		Clear	Base		13.5		
7	9	Kitchen	Fragments	Glass	Curved		Amber			63.6		
7	3	Kitchen	Fragments	Glass	Curved		Amber			30.4		
7	4	Kitchen	Fragments	Glass	Curved		Clear	Body	Molded	30.1		
7	4	Kitchen	Fragments	Glass	Curved		Clear		Molded	168.8		
7	15	Kitchen	Fragments	Glass	Curved		Clear	Base		79.5		
7	2	Kitchen	Fragments	Glass	Curved		Amber	Base		116.3		
7	2	Kitchen	Glassware	Milk glass			Cream	Rim		41.9		Saucer/Plate
7	1	Kitchen	Glassware	Glass			Clear	Finish		190.4		
7	42	Kitchen	Glassware	Glass			Clear	Base	Molded	204.7		
7	3	Kitchen	Glassware	Glass			Clear			10.5		Fragments
7	4	Kitchen	Kitchenware	Glass	Mason Jar		Clear	Rim		72.4		_
7	2	Kitchen	Misc. bottle	Aluminum	Bottle caps					8.3		
7	1	Kitchen	Misc. bottle	Glass			Amber			10.4		
7	3	Clothing	Other	Steel	Rivets					8.3		
7	1	Activities	Other	Glass	Clorox bottle		Amber			458.5		
7	20	Activities	Other	Tin	Can			Rim		119.4		
7	22	Activities	Other	Tin	Can					56.3		Frags
7	1	Activities	Other	Tin	Can			Lid		18.7		
7	3	Activities	Other	Tin	UID					8.9		
7	1	Activities	Other	Clinker			Clear	Rim		20.1		
7	1	Architecture	Flooring	Linoleum			Black			2.5	1864-present	
8	1	Activities	Other	Iron alloy	Barbed Wire					3.8		
9	1	Kitchen	Fragments	Glass	Curved		Amber			1.1		
9	1	Activities	Other	Iron alloy?	UID					59.1		Wire
9	11	Activities	Other	Iron alloy	Barbed Wire					105		*****
9	1	Activities	Other	Glass	Clorox bottle		Amber	Base		405.6		
-		- III I I I I I I		000	bottle							

FC# C-		C		*	Van de la companya de	C-1-	F1	D	147-1-6-4-7-1	Di	D
	ount Group 1 Pers	Class	Material		Variety	Color White	Element	Decoration		Dimensions	Remarks
1	1 Kitc	Frag	Plastic	Frag Pearlware	Plain	wnite			0.2 1.3		
2		Frag	Glass	Flat	Plain	Clear			1.5		m=1805, 1780-1830
	1 Arch	Frag						D 1 1			1000 1700 1000
2	1 Kitc	Frag	Ceramic	Pearlware	Handpainted	Blue		Banded	2.3		m=1800, 1780-1820
3	1 Arch	Frag	Glass	Flat		Clear			0.3		
4	4 Arch	Frag	Iron	Nail					3.5		
4	1 Kitc	Frag	Ceramic	UID			Rim		0.4		Burned
4	1 Kitc	Frag	Ceramic	Pearlware	Handpainted				0.1		m=1800, 1780-1820
6	1 Arch	Frag	Glass	Flat		Clear			0		
6	1 Kitc	Frag	Glass	Curved		Olive			0.1		
6	1 Kitc	Frag	Glass	Curved		Green			4		
7	1 Arch	Frag	Iron	Nail					1.8		
8	1 Kitc	Frag	Glass	Curved		Clear			1.4		
9	1 Acti/Other?	***************************************	Coal		announce of	Black			81.2		A LOS ORDER DEL MONOGO DE LA TENTRO DE PROPERTO DE LA TENTRO DEL LA TENTRO DEL LA TENTRO DEL LA TENTRO DE LA TENTRO DEL LA TENTRO DE LA TENTRO DEL LA TENTRO DE LA TENTRO DEL LA T
9	1 Kitc	Frag	Ceramic	Creamware	Plain	Cream			1.5		m=1791, 1762-1820
9	1 Kitc	Frag	Glass	Curved		Clear			1.7		
9	1 Arch	Frag	Iron	Nail					0.8		
9	1 Acti/Other?	Frag	Plastic	Zip tie		Black			0.2		
10	1 Acti	Frag	Plastic	Golfball		Yellow			0.3		
10	1 Kitc	Frag	Glass			Clear			0.1		
10	1 Kitc	Frag	Ceramic	Pearlware	Plain				1.2		m=1805, 1780-1831
11	1 Arch	Frag	Brick			Red			2.2		
11	1 Kitc	Frag	Ceramic	Pearlware	Plain				1.6		m=1805, 1780-1831
11	1 Kitc	Frag	Ceramic	Lead-glazed coarse earthware		Dark brown			1.7		m=1745, 1490-1900
11	1 Kitc	Frag	Ceramic	Whiteware	Plain		Rim		0.5		m=1860, 1870-1900+
12	1 Kitc	Frag	Ceramic	Pearlware	Plain		Base		2		m=1805, 1780-1830
12	1 Kitc	Frag	Glass	Curved		Amber			1.1		
14	1 Kitc	Frag	Ceramic	Pearlware	Plain		Base		4.3		m=1805 (m=10YOS?), 1780-1830
15	10 Kitc	Frag	Ceramic	Pearlware	Plain		Base		8.5		Reconstructable, m=1805, 1780-1830
16	2 Kitc	Frag	Ceramic	Whiteware	Plain				1.7		m=1860, 1820-1900+
16	1 Kitc	Frag	Ceramic	Pearlware	Mucha	Brown/Blue			0.5		m=1843, 1795-1890
16	1 Kitc	Frag	Ceramic	Pearlware	Plain				0.8		m=1805, 1780-1830
16	1 Kitc	Frag	Glass	Flat		Clear			0.5		
16	2 Arch	Frag	Iron	Nail					4.8		
16	1 Acti/Other?	Frag	Metal	UID		Silver			0.1		
17	1 Kitc	Frag	Ceramic	Pearlware	Plain				1.5		Burned, m=1803, 1780-1803
17	1 Kitc	Frag	Ceramic	Pearlware	Shell edged	Green	Rim		0.6		m=1805
17	1 Kitc	Frag	Ceramic	Pearlware	Shell edged	Blue	Rim		1.1		m=1805
17	1 Kitc	Frag	Glass	Curved	J	Clear			0.3		
18	3 Acti/Other?	Frag	Metal	Flat		Green/Silver			0		Nutrition label
18	1 Kitc	Frag	Glass	Flat		Olive			0		
18	1 Kitc	Frag	Glass	Curved		Clear			0.2		
20	1 Acti/Other?	Frag	Plastic			Pink			0		Tarp
20	2 Acti/Other?		Plastic			White			0.4		
20	2 Acti	Frag	Iron	UID					2.6		
22	1 Kitc	Frag	Glass	Curved		Clear		Molded	0.9		
22	2 Kitc	Frag	Ceramic	Pearlware	Plain				0.7		m=1805
24	1 Acti	Miscellaneous Hardware	Metal						0.9		Fastener fragment
24	1 Arch	Frag	Iron	Nail			Head		1.7		II agine II
24	1 Arch	Frag	Glass	Flat	Clear		. 10.00		0		
24	1 Arch	Frag	Glass	Flat	Aqua				0.6		
25	1 Kitc	Frag	Ceramic	Creamware	. iquu				0.5		m=1791, 1762-1820
25	1 Kitc	Frag	Ceramic						1.3		Burned
23	1 Mice		Seraniic						1.5		Danie

FC# /	Count Group	Class	Material	Tuno	Variety	Color	Flomont	Descration	Woight (g)	Dimensions	Domarks
		Class	Material		Variety	Color	Element	Decoration	4.9		Remarks
26	1 Acti/Other?	Coin	Metal	Nickel		144 1					Dated 1988
26	1 Fauna	Shell	Shell	Shell	Oyster	White			8.3		4005 4700 4000
26	1 Kitc	Frag	Ceramic	Pearlware	Banded	Brown/White		Banded	0		m=1805, 1790-1820
26	2 Kitc	Frag	Glass	Curved		Clear			1		
26	5 Arch	Frag	Iron	Nail					3.6		
27	1 Arch	Nail	Iron	UID	200		2		7.9		
27	1 Kitc	Frag	Ceramic	Whiteware	Plain		Base		3.2		m=1860, 1820-1900+
28	1 Arch	Frag	Glass	Flat		Clear			10		
30	1 Arch	Frag	Brick			Red			2		
30	1 Kitc	Frag	Glass	Curved		Purple			0.4		
30	1 Arch	Frag	Glass	Flat		Olive			1.4		
31	2 Kitc	Frag	Ceramic	Whiteware	Plain				1.5		m=1860, 1820-1900+
32	1 Kitc	Frag	Glass	Curved		Clear			0.5		
33	1 Kitc	Frag	Ceramic	Pearlware	Shell edged	Blue	Rim		3.2		m=1805, 1780-1830
33	1 Kitc	Frag	Ceramic	Pearlware	Plain		Rim		1.8		m=1805, 1780-1830
33	2 Arch	Frag	Brick			Red			3.7		
33	1 Acti/Other?	Frag	Coal			Black			0.8		
34	5 Arch	Frag	Brick			Red			4.7		
34	2 Arch	Frag	Iron	Nail					3.4		
34	1 Acti	Frag	Slag	UID					0.2		
35	2 Acti	Frag	Plastic	Flat		Clear			0.2		
35	1 Kitc	Frag	Glass	Curved		Clear			1.3		
36	3 Kitc	Frag	Glass	Curved		Clear			7.4		
36	1 Arch	Frag	Iron	Flat	UID				1.2		
36	1 Kitc	Frag	Ceramic	Pearlware	Plain		Rim		1.3		m=1805, 1780-1830
37	1 Arch	Frag	Iron	Nail					0.9		
37	1 Acti	Frag	Plastic	Flat		White			0		
37	1 Acti/Other?	Frag	Metal	Flat		Grey			0.1		Modern
37	1 Acti/Other?	Frag	Plastic	Flat		Red			0		
37	2 Arch	Frag	Brick			Red			1.3		
37	4 Acti	Frag	Coal						2.7		
38	1 Arch	Frag	Brick			Red			3.2		
38	1 Kitc	Frag		Pearlware	Plain				0.4		m=1805, 1780-1830
39	1 Kitc	Frag	Ceramic		1.000000				0.3		Burned
39	1 Kitc	Frag	Glass	Curved		Clear			1		2411104
39	1 Arch	Frag	Brick	Curved		Red			0.9		
42	1 Kitc	Frag	Ceramic	Pearlware	Shell edged	Blue	Rim		0.7		m=1805, 1780-1830
42	2 Kitc	Frag	Glass	Curved	onen eagea	Olive			2.8		111-1003, 1700 1030
42	1 Arch	Frag	Brick	curved		Red			0.5		
42	1 Kitc	Frag		Pearlware	Plain	rica			0.1		m=1805, 1780-1830
42	1 Kitc	Frag	Ceramic	Whiteware	Plain				0.5		m=1860, 1820-1900+
43	1 Kitc	Frag		Pearlware	Shell edged	Blue	Rim		1.1		111-1800, 1820-1900+
43	1 Arch		Iron	Nail	Shell edged	blue	Kim		1.7		
43	1 Kitc	Frag Frag	Ceramic	UID					0.1		Burned
43	1 Kitc	2000 -	Glass	OID		Cl			0.1		burnea
		Frag		FI-+		Clear					
44	2 Acti	Frag	Plastic	Flat		Red			1.1		Havaganal
44	1 Arch	Frag	UID	Tile		White			6.8		Hexagonal
44	1 Acti/Other?	Frag	Plastic	Zip tie		White			0.1		c
44	1 Acti/Other?	Frag	Plastic	Zip tie		Black			0.1		Square lock
44	1 Acti	Frag	Plastic	Flat		White			0		Recipe
44	5 Arch	Frag	Brick			Red			20.2		
44	7 Arch	Frag	Metal	Nail		_			13.1		
44	8 Arch	Frag	Glass	Flat		Clear			7.2		

FS#	Count	Group	Class	Material	Type	Variety	Color	Flement	Decoration	Weight (g)	Dimensions	Remarks
44		L Kitc	Frag	Glass	Curved		Purple			0.5		
44		L Kitc	Frag	Glass	Curved		Aqua			1.7		
44		1 Kitc	Frag	Glass	Curved		Clear			8.9		
44		L Kitc	Frag	Ceramic	Pearlware	Shell edged	Blue	Rim		1.2		m=1805, 1780-1830
44		1 Kitc	Frag	Ceramic	Whiteware	Plain				3.1		m=1860, 1820-1900+
44		2 Arch	Construction Hardware	Iron	Flat					40.9		
44		2 Acti	Frag	Plastic	Flat		Clear			0.1		
44		2 Acti	Frag	Metal	Flat		Silver			1.1		
44		L Kitc	Frag	Ceramic	UID					3.7		Burned??
44		1 Acti	Frag	Coal			Black			9.8		
44		2 Arch	Frag	Slate			Black			1.3		
45		L Kitc	Frag	Glass	Curved		Olive			4.1		
45		3 Kitc	Frag	Glass	Curved		Clear			2.3		
45	- 3	3 Arch	Frag	Glass	Flat		Clear			1.5		
45		3 Arch	Frag	Brick			Red			1.6		
45		L Arch	Misc	Iron	Nail					2		
45		L Arch	Frag	Iron						7.8		Drawer pull?
45		L Kitc	Frag	Ceramic	Pearlware	Banded	Brown	Base	Banded	6.1		m=1805, 1780-1830
45		5 Kitc	Frag	Ceramic	Pearlware	Plain				13		m=1805, 1780-1830
45		l Kitc	Frag	Ceramic	Pearlware	Shell edged	Blue	Rim		1		m=1805, 1780-1830
45		L Kitc	Frag	Ceramic	Pearlware	Annular	Blue	Rim		0.8		m=1805, 1740-1820
45		1 Kitc	Frag	Ceramic	Whiteware	Plain	White			5		m=1860, 1820-1900+
45		L Kitc	Frag		Lead-glazed coarse earthware		White			0.1		m=1785, 1690-1900
45		L Kitc	Frag		Lead-glazed redware		Red	Rim		3		m=1800, 1600-2000
45		L Kitc	Frag	Ceramic	Redware	11570	Red			3.8		m=1800, 1600-2000
46		2 Kitc	Frag		Pearlware	Plain				1.3		m=1805, 1740-1820
46		L Acti	Frag	Metal	Flat		2			0.3		Modern
46		L Kitc	Frag	Glass	Curved		Green			6.5		Embossed
46		L Kitc	Frag		UID		-			0.4		Burned
46		L Arch	Frag	Glass	Flat		Clear			0.1		
46		2 Kitc	Frag	Glass	Curved		Olive			2.4		1042 4705 1000
47 47		2 Kitc 7 Kitc	Frag		Whiteware Pearlware	Mocha Plain	Orange/Brown			3.2 6.5		m=1843, 1795-1890 m=1805, 1780-1830
47		L Arch	Frag	Slate	Peariware	Plain	Black			8.5		m=1805, 1780-1850
47		L Kitc	Frag Frag		Whiteware	Sponged	Blue/purple	Rim		0.7		m=1860, 1820-1900+
47		5 Kitc	Frag	Ceramic	Whiteware	Plain	White	Killi		11.7		m=1860, 1820-1900+
47		2 Kitc	Frag		Creamware	Plain	Cream			1.3		m=1791, 1762-1820
47		L Arch	Frag	Iron	Nail	i idiii	Cream			7.2		111-1751, 1702-1020
47		3 Arch	Frag	Glass	Flat		Clear			2.1		
47		L Kitc	Frag	Glass	Curved		Aqua			1.2		
47		L Kitc	Frag	Glass	Curved		Clear		Molded	1.9		
47		3 Kitc	Frag	Glass	Curved		Purple			18.2		
47		2 Kitc	Frag	Glass	Curved		Olive			2		
48		2 Acti	Frag	Slag						29.4		
48		L Kitc	Frag	Glass	Curved		Olive			1.7		
48		3 Kitc	Frag	Glass	Curved		Clear			3.1		
48		Arch	Frag	Glass	Flat		Clear			8		
48		Arch	Frag	Brick			Red			40.4		
48		L Kitc	Frag	Ceramic	Redware	Black glazed	Black			4.6		m=1800, 1600-2000
48		L Kitc	Frag	Ceramic	Stoneware	Salt glazed	Grey			0.4		m=1730, 1706-1775
48		2 Kitc	Frag	Ceramic	Pearlware	Shell edged	Blue	Rim		1.9		m=1805, 1780-1830
48		2 Kitc	Frag	Ceramic	Pearlware	Handpainted				0.5		Polychrome warm and blue, m=1817, 1815-1830
48	3	3 Kitc	Frag	Ceramic	Lead-glazed coarse earthware		Brown			20.1		m=1745, 1790-1900

FS#	Count	Group	Class	Material	Туре	Variety	Color	Element	Decoration	Weight (g)	Dimensions	Remarks
48	1	Arch	Frag	Ceramic	Tile		White			8	1	Hexagonal
48	8	Kitc	Frag	Ceramic	Whiteware	Plain	White			10.4	i .	m=1860, 1820-1900+
48	1	Kitc	Frag	Ceramic	Whiteware	Plain	White	Handle		3.1		m=1860, 1820-1900+
48	9	Kitc	Frag	Ceramic	Pearlware	Plain				11.3		m=1805, 1780-1830
48	1	Kitc	Frag	Ceramic	Pearlware	Annular	Red/Brown			1.2		m=1805, 1780-1830
48	31	Arch	Frag	Metal	Nail					58		
51	10	Arch	Frag	Brick			Red			74.8	3	
51	8	Arch	Frag	Metal	Nail					39		
51	1	Acti	Frag	Iron	UID					34.8	3	
51	1	Acti	Frag	Coal			Black			0.6	i	
51	1	Kitc	Frag	Ceramic	Stoneware	Nottingham	Brown			4.5	i	m=1755, 1700-1810
51	1	Kitc	Frag	Ceramic	Pearlware	Annular	Blue/brown			5.1		m=1805, 1790-1820
51	4	Kitc	Frag	Ceramic	Pearlware	Sponged	Blue			2	!	m=1800, 1770-1830
51	1	Kitc	Frag	Ceramic	Pearlware	Shell edged	Blue			4.5		m=1805, 1780-1830
51	5	Kitc	Frag	Ceramic	Pearlware	Plain				4.9		m=1805, 1780-1830
51	1	Acti	Frag	UID			Blue			0.8		Burned
51	3	Arch	Frag	Glass	Flat		Clear			1.4	į.	
51	3	Kitc	Frag	Glass	Curved		Clear			1.8		
51	5	Kitc	Frag	Glass	Curved		Olive			11.9	1	
51	2	Kitc	Frag	Glass	Curved		Purple			3.5	i	
51	15	Kitc	Frag	Ceramic	Whiteware	Plain	White			18.5	i	m=1860, 1820-1900+
51	7	Kitc	Frag	Glass	Curved		Aqua			4.7	•	
51	1	Kitc	Frag	Glass	Curved		Clear		Embossed	0.7		"UN"
51	1	Kitc	Frag	Glass	Curved		Clear		Embossed	0.9)	"T" "MI"
51	1	Kitc	Frag	Ceramic	Lead-glazed coarse earthware		Black			0.4	ı	m=1705, 1890-2000
51	1	Arms	Bullet	Lead	0.	22				5.4	i	
51	1	Arch	Frag	Slate			Black			1.2	!	
51	3	Arch	Frag	Brick						15.1		
51	7	Arch	Frag	Iron	Nail					28.9	1	
51	1	Kitc	Frag	Ceramic	Pearlware	Shell edged	Green	Rim		0.8		m=1805, 1780-1830
51	5	Kitc	Frag	Ceramic	Pearlware	Shell edged	Blue	Rim		15.7		m=1805, 1780-1830
51	7	Kitc	Frag	Ceramic	Pearlware	Plain				7.6	i	m=1805, 1780-1830
51	1	Arch	Frag	Glass	Flat		Clear			10.4	į.	
51	2	Kitc	Frag	Glass	Curved		Aqua			2		
51	1	Kitc	Frag	Glass	Curved		Clear			C)	
51	2	Kitc	Frag	Glass	Curved		Olive			5.4	i	
51	1	Kitc	Frag	Glass	Bottle		Amber	Base		14.6	i	m=1800, 1780-1820
51	1	Kitc	Frag	Ceramic	Pearlware	Handpainted	Blue			0.4		m=1800, 1780-1820
51	1	Kitc	Frag	Ceramic	Pearlware	Handpainted	Black/green			0.9		Polychrome warm and blue, m=1817, 1815-1830
51	16	Kitc	Frag		Whiteware	Plain				23.5		m=1860, 1820-1900+
51	1	Arch	Frag	Iron	Nail					6.4	ı	2-2-5-5-5-5-5-5-5-5-5-5-5-5-5-5-5-5-5-5

FC#	C		Cl	***************************************	T	Martin	Color	Florida	December	141-1-6-4	A. Discounting	D
FS#	2	nt Group 1 Arch		Material Ceramic	Type Brick	Variety	Color	Element	Decoration	Weight (g) Dimensions 2	Remarks
	2	1 Arch	Frag Nail	Iron	UID						5	
	2	1	14011	Charcoal	OID					1>x	5	
	3	2 Arch	Frag	Ceramic	Brick						2	
	5	3 Arch	Frag	Ceramic	Brick						3	
	5	3 Arch	Nail	Iron	UID					1>x		
	5	1		Slag						1>x		
	6	2 Arch	Frag	Ceramic	Brick					1>x		
	6	5		Slag							84	
	7	1 Misc	Frag	Plastic						1>x		
	7	1 Kitc	Frag	Glass	Curved		Clear			1>x		
	9	2 Arch	Frag	Ceramic	Brick						5	Blackened
	9			Slag							11	
	9			Coal							3	
	9	3 Misc 7 Arch	Frag	Plastic	Brick		Cream			1>x	4	
	10	3 Arch	Frag Frag	Ceramic Mortar	Brick						2	
	10	3 AICH	rrag	Coal							5	
	10			Slag							57	
	11	4 Arch	Frag	Ceramic	Brick						1	
	11	1 Kitc	Frag	Ceramic	Whiteware		White	Rim	Pink glaze		2	Molded decoration?
	11	1 Kitc	Frag	Ceramic	Whiteware		White	Rim	Grey craquelure	1>x		Decoration could be weathering
	11	1 Kitc	Frag	Ceramic	Whiteware		White		SECOND PROPERTY CONTRACTOR	1>x		Spalling
	11	1 Kitc	Frag	Glass	Curved		Clear		Label		8	Label wearing off
	11	1 Kitc	Frag	Glass	Curved		Clear		Stripes		3	
	11	8 Kitc	Frag	Glass	Curved		Clear				2	
	11	4 Kitc	Frag	Glass	Curved		Brown				5	
	11	1		Slag			Black			1>x		Glassy slag knob
	11			Slag							7	
	11		-	Coal	1115						3	
	11 11	2 Misc	Frag	Iron	UID						19	
		5 Misc 15 Misc	Frag Frag	Iron Iron	UID						16 12	
	11	1 Clot		Metal	OID				Pattern		3	UID Pattern
	11	1 Clot	Fastener	Metal					rattern		1	Grommet?
	11	1 Clot		Metal					"Red Camel"		2	Modern
	11	1 Arch	Frag	Plastic/Metal			White				2	Modern plastic-wrapped wire
	12	2 Arch	Frag	Ceramic	Brick					1>x		
	12	3 Kitc	Frag	Glass	Curved		Clear				2	
	12	1 Kitc	Frag	Glass	Curved		Clear		Molded border		1	
	12	1 Kitc	Frag	Glass	Curved		Clear		Molded texture		6	
	12	1 Arch	Nail	Iron	UID					1>x		
	12	3		Coal							14	
	12	2	-	Slag	61		C			1>x		
	12 13	1 Kitc 4 Misc	Frag	Glass	Curved UID		Green			1>x	4	
	13	1 Arch	Frag Frag	Ceramic	Brick					1>x	4	
	13	3 Arch	Nail	Iron	UID					17%	4	
	13	5 Kitc	Frag	Glass	Curved		Clear				5	
	13	1 Kitc	Frag	Glass	Curved		Clear		Molded texture		1	
	13	1 Kitc	Frag	Glass	Curved		Clear	Shoulder	White paint inside		2	
	14	1 Misc	Frag	Metal	Wire				NOTE OF THE PARTY		10	
	14	3 Arch	Frag	Ceramic	Brick						1	
	14	2 Kitc	Frag	Ceramic	Whiteware		White				1	Creamware? *
	14	4 Kitc	Frag	Glass	Curved		Clear				2	One thinner piece
	14	1 Kitc	Frag	Glass	Curved		Clear		Molded texture		3.6	
	14	2		Slag							2	
	14	1 Misc	Frag	Plastic	Flexible		Cream			1>x		Flexible

	Count Group	Class	Material	Туре	Variety	Color	Element	Decoration	Weight	(g) Dimensions	Remarks
14	11		Rocks							14	DISCARDED, gravel from greenhouse
15	5 Arch	Frag	Glass/Iron	Flat		Clear Turquoise				45.4	Glass with wire lattice from nearby building
15	6 Kitc	Frag	Glass	Curved						12.9	
15	2 Kitc	Frag	Glass	Curved		Clear		Weird coating		1.8	Twisted and burnt
15	1 Kitc	Frag	Glass	Curved		Clear	Rim?	Molded lines		9.5	Jar? Rim?
15	1 Kitc	Frag	Glass	Curved		Clear	Shoulder			1.4	
15	1 Kitc	Frag	Glass	Curved		Clear		Molded swirly		1	Mason Jar? #5?
15	1 Kitc	Frag	Glass	Curved		Clear	Shoulder			1.7	
15	1 Kitc	Frag	Glass	Curved		Clear green tint	Rim			0.6	
15	1 Kitc	Frag	Ceramic	Whiteware?		White				0.2	Creamware? *
15	2 Arch	Frag	Ceramic	Brick						5.9	Two textures
15	3 Arch	Nail	Iron	UID						2.8	
15	1		Slag							2.2	
17	3 Arch	Frag	Ceramic	Brick						1.6	
17	2		Slag							1.9	
18	2 Arch	Frag	Ceramic	Brick						4.3	2 colors
18	1 Misc	Frag	Iron	UID						0.4	
18	3		Slag							0.1	
19	10 Arch	Frag	Ceramic	Brick						9.1	One large chunk, several colors
19	1 Acti	Frag	Plastic	Plant tag		Multi		Photo and text		0.7	Refit 6 pcs, bagged separate
19	1 Acti	Frag	Plastic	Plant tag		Multi		Text		0.3	Refit 3 pcs, bagged separate
19	1 Acti	Frag	Plastic	Plant tag		Multi		Photo and text		0.1	1 pc, bagged separate?
19	1 Misc	Frag	Paper	UID		White			.1>x		
19		Frag	Styrofoam			White			.1>x		
19		TTUB	Tree bark			· · · · · · · · · · · · · · · · · · ·				6.6	DISCARDED
19	1		Shell							0.1	DISCARDED
19	1		Rock							0.7	DISCARDED
20	1 Kitc	Frag	Glass	Curved		Clear				1.1	DISCARDED
20	1 Kitc	Frag	Glass	Curved		Clear Yellow				0.2	
20	7	riag	Slag	Curveu		clear renow				0.8	
20	8 Misc	Frag	Plastic			Olive				0.7	Brittle
20	1 Misc	Frag	Plastic			Black				0.1	Brittle
20	8	riag	Rocks			Black				4.3	DISCARDED- gravel from greenhouse
23	1 Arch	Frag	Ceramic	Brick						0.1	DISCARDED- graver from greenhouse
23	6 Arch	Frag	Mortar	Brick						4.6	Screen imprint on one piece
24	1 Kitc	Frag	Ceramic	White/Pearlware		White/green		Handpainted green bits		1.3	19th century!!!
24	1 Arch	Frag	Ceramic	wnite/reanware				nanopainted green bits		33.3	Drainpipe?
24	2 Arch					Grey				0.9	Drainpiper
24	2	Frag	Mortar			Taupe				0.4	
25	4 Arch	F	Slag Ceramic	Brick						1.6	
25	1 Arch	Frag Frag		Wire						5.3	
25			Iron			Donale sins				4.2	
25	2 Kitc 2 Misc	Frag Frag	Glass	Curved UID		Purple tint				4.2 11.6	2 nes of the same object
			Iron								2 pcs of the same object
26 26	14 Arch	Frag Nail	Ceramic	Brick UID						68	
	1 Arch		Iron	UID						11.4	
26	1 Misc	Frag	Iron							1.2	Barbarb barbaran da
27	2 Misc	Frag	Iron	UID						2.8	Probably broken nails
27	1 Arch	Frag	Ceramic	Brick					.1>x		
27	2		Slag	D. ()					.1>x	0.5	
28	2 Arch	Frag	Ceramic	Brick						0.5	
28	7		Charcoal							5.1	
28	1	1-0.00	Slag	n : 1					.1>x		
29	2 Arch	Frag	Ceramic	Brick		-1				1	
29	1 Kitc	Frag	Glass	Curved		Clear	Curved edge	Shoulder?		9.5	
29	2 Misc	Frag	Plastic			Grey			.1>x		
30	1 Arch	Frag	Ceramic	Brick					10200000	0.3	
30	1 Misc	Frag	Plastic	Brittle		Cloudy		V-1-1-1-1-1-1-1-1-1-1-1-1-1-1-1-1-1-1-1	.1>x		
30	1 Misc	Frag	Plastic	Brittle		Cloudy		Molded line		0.3	

FS	#	Count Group	Class	Material	Туре	Variety	Color	Element	Decoration	Weight	g) Dimensions	Remarks
	30	1 Misc	Frag	Plastic	Brittle	35.050.050.05	White/purple		Purple line	.1>x	500 1000 000000000000000000000000000000	
	30	1 Misc	Frag	Plastic	Flexible		White/blue			.1>x		
	31	1 Arch	Frag	Ceramic	Brick						1.3	
	31	1 Arch	Frag	Iron	Wire					1	39.5	
	33	1 Arch	Frag	Ceramic	Brick						1.8	
	33		Frag	Iron	Wire						8.7	
	33	6 Misc	Frag	Iron	UID						3.3	
	33		Frag	Mortar						.1>x		
	33		Frag	Metal	Paint tube?			Mouth			4.2	
	33		Frag	Glass	Curved		Clear	Neck/Shoulder	Molded runnels		33.8	One large, one small piece, fit together
	33		Frag	Glass	Curved		Clear	Neck			9.2	
	33		Frag	Glass	Curved		Clear		Molded stripes with seam		9.6	
	33		Frag	Glass	Curved		Clear		Molded stripes with seam and spots		11.7	Very large piece
	33		Frag	Glass	Curved		Clear		Partial molded struipes		26.8	
	33		Frag	Glass	Curved		Clear	Neck?	Molded stripes with lip?		5	
	33		Frag	Glass	Curved		Clear		Molded stripes and spots		22.1	
	33		Frag	Glass	Curved		Clear		Molded spots		30.3	
	33		Frag	Glass	Curved		Clear		Molded stripes		18.6	
	33		Frag	Glass	Curved		Clear		Molde letters		18.3	Spells "ONE QUART"
	33		Frag	Glass	Curved		Clear			1	73.3	
	33			Slag	D. I. I.						3.8	
	34	1 Arch	Frag	Ceramic	Brick						0.8	
	34	1 Kitc	Frag	Ceramic	White/Pearlware		White				0.3	DISCARDED
	35 35		F	Rock	14/h i		White				7.2 4.8	DISCARDED
	35		Frag	Ceramic Iron	White/Pearlware Nail		white				4.8	
	35		Frag	Mortar	Naii		White				4.3	
	35		Frag	Charcoal			white			.1>x	1	
	36		Frag	Ceramic	Brick					.1>X	8.8	
	36		Frag	Iron	Nail						12.5	
	36		Frag	Iron	UID						1.1	
	36		iiog	Charcoal	OID						2	
	37		Frag	Ceramic	Brick						13.8	
	37	1 Misc	Frag	Plastic	Flexible		Black			.1>x	15.0	
	37		Frag	Plastic	Flexible		Clear			.1>x		
	37	1		Rock	110.000						1	DISCARDED Quartz
	38		Frag	Ceramic	Brick						2.2	
	38		Frag	Iron	Nails						73.8	
	38		Frag	Iron	UID						18.9	Looks like a square hollow nail?
	38			Rock							5.2	DISCARDED
	39	1 Arch	Frag	Ceramic	Brick						0.4	
	39	1 Misc	Frag	Plastic	Plant tag		Taupe		"ND4 ER"	.1>x		
	39	1 Misc	Frag	Plastic	Brittle		Grey			.1>x		
	39	1		Rock							1.1	DISCARDED Quartz
	40	1		Slag							0.8	
	41	1 Arch	Frag	Ceramic	Brick					.1>x		
	41	1 Misc	Frag	Plastic			Light Grey			.1>x		
	41	1 Misc	Frag	Plastic			Dark Grey			.1>x		
	41			Charcoal						.1>x		
	42		Frag	Ceramic	Brick						0.1	
	42		Frag	?	Tile?		Grey				0.9	
	42		Frag	Plastic	Brittle		Green			.1>x		
	42		Frag	Plastic	Brittle		Black			.1>x	Tanana (
	42			Slag							0.7	
	42			Charcoal							1	14550 2000
	42			Rock	0.11						1.6	DISCARDED
	43	17 Arch	Frag	Ceramic	Brick						7.3	
	43	3 Misc	Frag	Iron	UID						1.4	one possible nail

FS#	Cou	int Group	Class	Material	Туре	Variety	Color	Element	Decoration	Weigh	(g) Dimensions	Remarks
	43	2 Misc	Frag	Plastic			Green			.1>x		
	43	1		Rock							0.5	DISCARDED- gravel
	44	16 Arch	Frag	Iron	Nail						33.8	
	44	3 Arch	Frag	Styrofoam			Green			.1>x		
	44	1 Kitc	Frag	Ceramic	White/Pearlware		White				0.1	
	44	1 Kitc	Frag	Ceramic	White/Pearlware		White/Pink				2.2	
	44	1		Slag						.1>x		
	45	4 Arch	Frag	Ceramic	Brick						6.6	
	45	1 Kitc	Frag	Ceramic	White/Pearlware	Handpainted					2.4	19th Century!!!
	45	6		Slag							1.8	
	46	18 Arch	Frag	Ceramic	Brick						34.3	
	46	1 Arch	Frag	Mortar	White		White				3	
	46	1 Arch	Frag	Mortar	White		White				1.8	
	46	1 Arch	Frag	Shell/Mortar	White		White				0.5	
	46	1 Kitc	Frag	Ceramic	Redware		Red				0.4	
	46	1 Kitc	Frag	Ceramic	Rough Earthenware	UID	Yellow				1.3	Tumbled beyond recognition
	46	2 Kitc	Frag	Ceramic	Rough Earthenware	UID	White/Green/Grey				0.7	Burned
	46	5		Rocks	200		777440				5.8	One hewn looking, some rusty
	46	1 Misc	Frag	Plastic	Brittle		White			.1>x		Plant tag
	46	1 Misc	Frag	Plastic	Brittle		White/Blue			.1>x		Plant tag
	46	1 Misc	Frag	Styrofoam	NAME OF THE PARTY		Green			.1>x	- T007 AT	Insulation foam
	47	17 Arch	Frag	Ceramic	Brick						6.5	
	47	4 Arch?	Frag	Rocks							20.5	
	47	3 Kitc	Frag	Glass	Curved		Clear				1.2	
	47	2 Kitc	Frag	Glass	Curved		Brown				0.7	100000000
	47	7		Tree bark							0.7	DISCARDED
	47	26		Slag							33	
	48 x	Arch	Frag	Ceramic	Brick						396.6	Some impressed, 30+ pcs
	48	1 Arch	Frag	Iron	Nail		144 14				12.9 255.3	
	48	1 Arch	Frag	Mortar	White		White					
	48	1 Arch	Frag	Shingle	ri		Class				4.9	
	48	1 Arch	Frag	Glass	Flat ?		Clear				1.1 7.3	
	48 48	1 Arch	Frag	Tile? Slate Rock/Slate	r		Turquoise				31.6	grey shiny
	48	3 Arch 1 Arch	Frag		Cotton? Wool?		Shiny grey			.1>x	31.6	Pulled out of a brick on site
	48	1 Kitc	Frag	String Ceramic	White/Pearlware		Grey			.1>x	2.2	Pulled out of a brick on site
	48	2 Kitc	Frag	Glass	Curved		Turquoise				2.1	
	48	1 Misc	Frag	Plastic	Flexible		Clear			.1>x	2.1	
	48	1 Misc	Frag	Plastic	Flexible		Pink			.17%	0.4	Plant tag
	48	1 Misc	Frag	Plastic	Flexible		White/Black		"3GA"	.1>x	0.4	Fiant tag
	49	36 Arch	Frag	Ceramic	Brick		Willie/ Black		304		121.8	
	49	12 Arch	Frag	Glass	Flat		Clear				26	Window glass
	49	1 Arch	Nail	Plastic	Shingle		cicui				39.7	Black with a gravelly side
	49	1 Arch	Nail	Plastic	Linoleum						14.3	black thin a gravery side
	49	3 Arch	Nail	Metal	?						0.9	Modern, threaded, no corrosion
	49	1 Arch	Frag	Metal							1.3	Non-iron corroded: copper?
	49	19 Arch	Frag	Iron							131.7	
	49	8 Arch	Frag	Plastic	Flooring?		Black w/ white brindle				17.5	
	49	10 Arch	Frag	Mortar	White		White				7.7	
	49	1 Arch	Frag	Mortar	White		White		Molded?		1.7	
	49	2 Arch	Frag	Rock/Slate			Shiny grey				4.3	Shiny grey
	49	33 Arch	Frag	Plastic	Linoleum/composite		White/cream				142	Some had a roller adhesive pattern
	49	2 Arch	Frag	Plastic	Composite		White/green				2.4	
	49 x	Arch	Frag	Wood	Plywood		Brown				42	Very thin, falling apart
	49	3 Arch	Frag	Plastic	Insulation		Pink			.1>x		
	49	11 Arch	Frag	Plastic	Styrofoam	Building foam	Green/blue ink		"ed", blue line		2.2	
	49	3 Arch	Frag	Plastic	Styrofoam	Spray insulation	Yellow				0.8	
	49	8									55.1	Mostly grey granite chunks

FS# Cor	unt Group	Class	Material	Туре	Variety	Color	Element	Decoration	Weight (g)	Dimensions	Remarks
49	1 Kitc	Frag	Ceramic	Whiteware	Edge molded	White/blue	Rim	Blue rim glaze	3.	5	
49	5 Kitc	Frag	Glass	Curved		Clear			1.	L	
49	3 Misc	Frag	Styrofoam	Disoposable Cup		White			0.	2	
49	7 Misc	Frag	Plastic	Flexible		Clear/Blue/white/orange			0.	3	Peanut butter cheese crackers wrapper
49	4 Misc	Frag	Plastic	Brittle		White			0.	1	
49	1 Misc	Frag	Plastic	Flexible		Black			.1>x		Black gardening tarp
49 x			Wood						4	2	Root excavated
50	2 Arch	Frag	Ceramic	Brick				One molded piece	229.	5	
50	1 Arch	Brick	Ceramic	Brick		Pink		Molded top	1847.	L	
51	1 Arch	Frag	Rock	Granite					257.	2	
51	2 Arch	Frag	Ceramic	Brick					1.	3	
51	1 Arch	Frag	Iron	Nail					3.	9	
51	2 Kitc	Frag	Glass	Curved		Green			2.	2	
57	1 Misc	Frag	Styrofoam	Cup?		White			.1>x		
57	18		Slag						24.	l	
57 x			Rocks						16.	3	One ground quartz
58	1 Arch	Frag	Composite	Tile					0.	5	
58	5 Misc	Frag	Iron						3.	1	
58	1 Arch	Frag	Glass	Flat	Window?	Clear			0.	5	
58	1 Kitc	Frag	Ceramic	Pearlware	Edge molded	White/Green	Rim	Green dipped rim		l	
58	2		Slag						.1>x		
Surface	2 Arch	Frag	Ceramic	Brick					38.	L	
Surface	2 Arch	Frag	Glass	Flat	Window?				7.	2	
Surface	2 Arch	Frag	Composite	Tile?		White			5.	3	
Surface	1 Arch	Frag	Metal	Pipe					69.	7	
Surface	1 Pers	Pager	Plastic/Metal	Br505					54.	1	With battery included!
Surface	1 Misc	Frag	Metal	Paint tube?		Blue			0.	2	